## የኢትዮጵያ ሕብረተሰብ ጤና ኢንስቲትዩት

## ETHIOPIAN PUBLIC HEALTH INSTITUTE



# THE THIRD STRATEGIC PLANNING AND MANAGEMENT (SPM-III) 2020/21-2029/30



SPM-III 2020/21-2029/30

March 2021 EPHI https://ephi.gov.et

## The Third Strategic Planning and Management (SPM-III) 2020/21-2029/3030

#### **Vision**

To be a Centre of Excellence in Public Health in Africa

#### Mission

To improve the health status of the Ethiopian population through promoting effective public health emergency management; building sustainable and resilient laboratory system; undertaking research on priority public health and nutrition issues; emplacing digital health data repositories, and health information systems; conducting capacity building and creating enabling environment for best public health interventions.

#### **Core Values**

- Continuous learning and improvement
- Creativity and innovation
- Evidence-based Public Health approach
- Human-Centered
- Pro-activeness and Responsiveness
- Professionalism
- Rule of Law
- Transparency and Accountability

#### **Principles**

- Equity
- Participatory
- Solidarity
- Decentralization
- All-hazard approach
- Timely action

## **Table of Contents**

## Contents

_			
Tak	ole of Co	ntents	
List	of Figu	res	IV
List	of Tabl	es	V
List	of Ann	exes	V
For	ward		IX
Acl	knowled	gment	X
Exe	cutive S	Summary	XI
CH.	APTER C	DNE	1
1.	INTRO	DUCTION	1
1.1	Cou	ntry Context	1
	1.1.1	Geography	1
	1.1.2	Population	1
	1.1.3	Health	3
	1.1.4	Socio-Economy and Cultural Situation	4
1.2	Con	text of the Ethiopian Public Health Institute	5
1.3	The	Planning Process	8
1.4	Doc	ument structure	8
CH	APTER T	WO	9
2.	SITUA	TION ANALYSIS	9
2.1	The	SPM-II Performance Analysis	9
2	2.1.1	Research and Technology Transfer Performance	9
2	2.1.2	Public Health Emergency Management	13
2	2.1.3	Lesson learned from COVID-19 Pandemic	15
2	2.1.4	Quality Laboratories Management System	15
2	2.1.5	Leadership, Management, and Governance	20
2	2.1.6	National Data Management Center (NDMC) for health	26
2.2	SW	OT (Strengths, Weaknesses, Opportunities, and Threats) Analysis	27
2.3	Stal	keholders Analysis	30
2	2.3.1 Sta	keholders Power /Influence Interest Matrix	30

2.4	Id	lentified Challenges for priority action	.31
CHA	APTER	R THREE	. 32
3.	MIS	SION VISION OBJECTIVES AND STRATEGIC DIRECTIONS	. 32
3.1	V	ision	. 32
3.1	M	lission	. 32
3.2	C	ore Values	.32
3.3	Pi	rinciples	. 33
3.4	St	trategic Objectives	. 34
3	.5.1	Strategic Objectives Descriptions	. 35
3	.5.2	Strategic Objectives Results	. 45
3.5	St	trategic Directions	. 46
CHA	APTER	R FOUR	. 82
4.	PER	FORMANCE MEASUREMENTS AND TARGETS	. 82
4	.1	Indicators	.82
CHA	APTER	R FIVE	.98
5.	IMP	LEMENTATION COST	. 98
5	.1	Costing	.98
	5.1.	Public Health Emergency Management Costing Estimation	102
	5.1.2 Cost	Building Sustainable and Resilient Laboratory System and-Quality Laboratory Services ting Estimation	104
	5.1.: Estir	Public health research, evidence synthesis, technology transfer and utilization Costing mation	105
	5.1.4 Estir	Improve Health Data Repository, Governance, Analytics, Metrics and Data Use Costing mation	106
	5.1.	5 Enhance Public Health Governance System Costing Estimation	107
CHA	APTER	R SIX	109
1.	IMP	LEMENTATION STRATEGIES	109
6	.1	Stages of implementation arrangement	109
6	.1.1	First Stage of Arrangement: communicate the strategy	109
6	.1.2	Second Stage of Arrangement: Preparation	110
6	.1.3	Third Stage of Arrangement: Full implementation and monitoring and Evaluation	110
6	.2	Annual Planning and budget:	111
6	.3	Coordination and Management Bodies	111
	C		

6.3	.1 Management Committee:	111
6.3	, ,	
Co	mmittee	111
6.3	.3 Joint Partnership Coordination Forums	112
6.3	.4 Scientific Congress	112
6.3	.5 Community /compliance forum	112
6.4	Risks and Mitigation	113
СНАР	TER SEVEN	115
7 I	MONITORING AND EVALUATION FRAMEWORK	115
7.1	Monitoring and Evaluation Framework	115
7.2	Indicators	116
7.3	Index measurement in SPM III	116
7.4	Transforming data into information and action: the data cycle	116
7.5	Data sources	116
7.6	Data quality	117
7.7	Reporting	117
7.8	Use of information for action	117
7.9	Performance review	117
7.1	0 Evaluation	117
7.1	1 Dissemination and communication	118
REFEI	RENCE	119
Anne	xes .	120

## **List of Figures**

Figure 1.1 Expected total population size in the coming years	2
Figure 1.2 Proportion of age group among the total in the year 2022 vs 2032	2
Figure 2.1: Research output last five years	
Figure 2.2: Fermi production and distribution	12
Figure 2.3: Laboratory improvement process towards accreditation	16
Figure 2.4: Laboratories ISO accreditation	
Figure 2.5: Performance of laboratories in quality management system implementation	18
Figure 2.6 Financial resource performances	21
Figure 2.7: mapped and mobilized financial resource 2015/16-2019/20	21
Figure 2.8: Financial Resource Source Share	
Figure 2.9: EPHI cumulative available Staff status	23
Figure 2.10: Workforce development performance	24
Figure 2.11: Stakeholder's power /influence interest grid	31
Figure 3.1: Conceptual workflow of PHE Management	37
Figure 3.2: Conceptual workflow from research questions initiation and prioritization to evidence translation f	or
Effective Decision-Making	40
Figure 3.3: Workflow of Data repository, Sharing, and Governance	42
Figure 3.4: Public Health Governance system for proactive Governance Conceptual Framework <sup>1</sup>	44
Figure 5.1.1: Public health emergency management cost estimation	
Figure 5.1.2: disease and Health event intervention cost estimation	103
Figure 5.1.3: Laboratory system program cost estimation	105
Figure 5.1.4 Research, evidence synthesis, technology transfer and utilization cost estimation	
Figure 5.1.5: Health data repository, and information system cost estimation	
Figure 5.1.6: Improve public health capacity and governance cost estimation	
Figure 6.1: EPHI's SPM-III implementation arrangement stages	
Figure 7.1: SPM III Monitoring and Evaluation Framework	115

## **List of Tables**

List of Acronyms	V1
Table 2.1: SWOT (Strengths, Weaknesses, Opportunities, and Threats) analysis:	27
Table 4.1 Indicators and Targets	82
Table 5.1: SPM-III Summary cost (USD) in Year	99
Table 6.1: Risks and Mitigation Strategies	113
List of Annexes	
Annex Table 1: EPHIs Stakeholder Analysis	120
Annex Table 2: Performance measurement (Indicators) matrix	124
Annex Table 3: Five Years Detail Activities Plan	133
Annex 4: Glossary	202
Annex 5: Participant of the strategic Planning Process	205

#### **List of Abbreviation**

AMR Anti-Microbial Resistance

**ANC** Antenatal Care

**APHI** Amhara Public Health Institute **BPR** Business Process Reengineering

BSC Balanced Score Card
BSL Bio Safety Level
CCV Cell Culture Vaccine
CDC Center for Disease Control

**CPD** Continuous Professional Development

**CSA** Central Statistical Agency

**DGs** Director General

**DHS** Demography and Health Survey

**e PHEM** Electronic Public Health Emergency Management

**EDHS** Ethiopia Demography and Health Survey

**EDKs** Emergency Drug and Kits

**EHNRI** Ethiopian Health and Nutrition Research Institute

EID Early Infant Viral Load Diagnostics
EIMDHS Evidence-Informed Decision Making

**EOC** Emergency Operation Center **EPHI** Ethiopian Public Health Institute

**EPRP** Emergency Preparedness and Response Plan

ePT electronic Proficiency Testing
EQA External Quality Assessment

**ESCM** European Society for Composite Materials

**ESHPT** Ethiopian's Selected Hazardous Pathogens and Toxin

**ESIA** Environmental and Social Impact Assessment

**ESMF** Environmental and Social Management Framework

**FDRE** Federal Democratic Republic of Ethiopia

**GAVI** Global Alliance for Vaccine and Immunization

**GBD** Global Burden of Diseases

**GERD** Grand Ethiopian Renaissance Dam **GMP** Good Manufacturing Practice

**GTP-II** The Second Growth and Transformation Plan

HAD Health Development ArmyHEWs Health Extension Workers

HMIS Health Management Information SystemHSTP I The First Health Sector Transformation Plan

**HSTP-II** The Second Health Sector Transformation Plan

ICT Information Communication Technology

**ICWMP** Infection Control and Waste Management Plan

**IFMIS** Integrated Financial Management Information System

**IHME** Institute for Health Metrics and Evaluation

**ISO** International Standard Organization

**KT** Knowledge Translation

LIS Laboratory Information System

**LQMS** Laboratory Quality Management System

**MoH** Ministry of Health

MTBDR Drug-resistant mycobacterium Tuberculosis

**NADHIC** National Animal Diagnostic and Health Investigation Centre

NDMC National Data Management Center NGO Non-Governmental Organization

**NICD** The National Institute for Communicable Diseases

**NNP** National Nutrition Program

**NPHTC** National Public Health Training Center

NTD Neglected Tropical Disease
NTV Nerve Tissue Vaccine

**NVI** National Veterinary Institute

**OHT** One Health Tool

**PHE** Public Health Emergency

PHEM Public Health Emergency Management
PMED Plan Monitoring and Evaluation Directorates

**PoE** Point of Entry

**PPV- EBS** Positive Predictive Value of Environmental Based Surveillance

PT Proficiency Test
QA Quality Assessment

**QMRA** Quantitative Microbial Risk Assessment

QMS Quality Management System
RDT Rapid Diagnostics Test

**SARA** Service Availability and Readiness Assessment

SLIPTA Stepwise Laboratory Improvement Process Towards Accreditation
SLMTA Strengthening Laboratory Management Towards Accreditation

**SO** Strategic Objectives

**SOP** Standard Operational Procedures **SPA** Service Provision Assessment

**SPM** Strategic Planning and Management

SR Strategic Result
TB Tuberculosis

**THRI** Tigray Health Research Institute

UN United Nation

**VERI** Vital Events Registration Information

VRAM Vulnerability Risk Assessment and Mapping

WHO World Health Organization

#### **Forward**

I am pleased to present the Ethiopian Public Health Institute (EPHI) third Strategic Planning and Management document (SPM-III), 2020/21-2091/30. This SPM-III is the result of a collaborative effort among our staffs and partners in public and private sectors over the past 2 years. SPM-III bases the institute regulation and the second Health Sector Transformation Plan (HSTP-II). This document reflects the voices of many from within and outside the institute who have been actively involved in public health intervention and health development. It is intended to be a living document that is reviewed and updated as necessary through the SPM intervention period.

The SPM-III identifies 5 Strategic Objectives: 1) Build a Resilient Public Health Emergency Management for Strong National Health Security: 2) Enhance Building Sustainable and Resilient Laboratory System and-Quality Laboratory Services: 3) Enhance Public health research, evidence synthesis, technology transfer and utilization: 4) Improve Health Data Repository, Governance, Analytics, Metrics and Data Use: and 5) Enhance Public Health Governance System, and 23 Strategic Directions. These Strategic Objectives are strategic priorities that will guide us in our work over the next ten years.

These strategies are underpinned by a performance measurement indicators and targets that will enable us to measure the change and report on the results within each Strategic objective and directions on a regular basis. A new operational planning process that links the institute directorates with the strategic plan has been introduced and the institute-wide capacity development workshops have been held to assist directorates/Centre to cascade and develop their annual work plans using this process. The annual operational work plans and process will be assessed annually in the spirit of continuous quality improvement and with an enhanced focus on results.

I would like to particularly acknowledge the SPM-III preparation Committee and other participants for their hard work and commitment to the process of developing our SPM-III. Lastly, we look forward to a more focused effort in addressing the key public health concerns in Ethiopia; in particular to protecting and recovery the community from Public Health Risk and Emergencies and building quality laboratory system, generating Scientific evidence-based information, Improving Health data repository, and creating enabling environment for public Health interventions.

## **Acknowledgment**

The development of the Ethiopian Public Health Institute Strategic Planning and Management 2020/21-2029/30 has been possible through the intensive efforts by many individuals and stakeholders. A key approach to developing this document was to systematically review the achievements of the public Health performance since 2015 and the past public Health Challenges. And also, to identify what is working well, to examine the overriding challenges, and to look at the 'big picture' to be a centre of excellence in public Health in Africa.

A participatory process was used to develop the Strategic Objectives and Strategic Directions within the SPM, as well as the Performance Measurement indicators and targets. Reflective of our new core values: Continuous learning and improvement, Creativity and innovation, Evidence-based Public Health, Human-Centred, Pro-activeness and Responsiveness, Professionalism, Rule of Law and Transparency and Accountability and Our core principles Equity, Participatory, Solidarity, Decentralization, and All-hazard approach to focusing and reporting on results. We hope that the SPM-III and its 5 Strategic objectives and 23 strategic Directions will provide guidance to the institute and our partners to facilitate decision making toward strengthening the public Health area in Ethiopia.

We express our sincere gratitude to those who have made significant contributions toward completing this important strategy, specially appreciate the work of the public Health institute Director General, Deputy Director Generals, Directorate directors and staff over several months to identify strategic objectives, targets and strategic directions of the institute. We look forward to working collaboratively with our colleagues within sector and with other ministries, as well as with our partners, to improve the health status of the Ethiopian population.

**PMED** 

Muluken

### **Executive Summary**

The Ethiopian Public Health Institute (EPHI) began as a hospital in 1922 by an American missionary named Dr. Thomas Lambie and has since grown to include a variety of structures and mandates. Following its liberation from Italy in May 1941, the Imperial Medical Research Institute was renamed Imperial Medical Research Institute, in 1951 the Institute Pasteur D'Ethiopie following a bilateral agreement with the Institute Pasteur of Paris, France, in late 1965 the Imperial Central Laboratory and Research Institute, in 1985 the National Research Institute of Health (NRIH), and finally in 1996 the Ethiopian Health and Nutrition Research Institute (EHNRI). currently, was re-established by the Ethiopian government under Regulation No.301/2013, replacing the former Ethiopian Health and Nutrition Research Institute (EHNRI).

The primary mandates of the institute is to conduct research and technology transfer, conduct public health risk surveillance for the early risk identification, detection, and prevention: strengthen national laboratories (Medical, Public Health detection and Research laboratories), alongside these to build the capacity of the Public Health workforces and manage national health data.

The Institute aspires to be a centre of excellence in public health in Africa. In order to achieve this vision, the institute will be guided by the values of continuous learning & improvement, creativity & innovation, evidence-based public health, human-centred, proactive & responsive, problem-solving approach, professionalism, rule of law, transparency, accountability, and timely action. From 2010/11 to 2014/15 and 2015/16 to 2019/20, the Institution implemented its first and second strategic plans and management (SPM-I and SPM-II), respectively, and achieved amazing and outstanding outcomes.

The current SPM-III has been designed with the following strategic objectives:

Strategic Objective (SO-1): Build a Resilient Public Health Emergency Management for Strong National Health Security.

- Strategic Objective (SO-2): Enhance Building Sustainable and Resilient Laboratory System and-Quality Laboratory Services
- **Strategic Objective (SO-3):** Enhance Public health research, evidence synthesis, technology transfer and utilization.
- Strategic Objective (SO-4): Improve Health Data Repository, Governance, Analytics, Metrics and Data Use
- Strategic Objective (SO-5): Enhance Public Health Governance System

Aligned the strategic objectives, the institution has put the following expected results:

- Strategic result (SR -1): Protected and treated general community from public health risk and emergencies
- Strategic result (SR -2): sustained and resilient laboratory system and services
- Strategic result (SR -3): Availed scientific evidence-based information, evaluated technologies, and food and nutrition product packages
- Strategic result (SR -4): Improved Health data repository system, governance, metrics, & analytics, and visualized health information
- **Strategic result (SR-5):** Enhanced public health governance system and create enabling environment for best public health interventions

To achieve the desired strategic results the following strategic directions are created under each strategic objective.:

- Strategic Direction (SD-1): Improve Public Health Preparedness and Readiness
- Strategic Direction (SD-2): Strengthen Surveillance, Early Warning and Information System Management for diseases and Health Events
- Strategic Direction (SD-3): Strengthen Prompt Public Health Emergency Response and Recovery
- Strategic Direction (SD-4): Enhance Communicable Disease Control at Point of entry and Cross Border collaborations
- Strategic Direction (SD-5): Improve IHR and One Health Coordination and Implementations
- Strategic Direction (SD-6): Strengthen the Implementation of Laboratory Quality Management System and Accreditation

- Strategic Direction (SD-7): Enhance the Standardization and Expansion of Laboratory Services
- Strategic Direction (SD-8): Strengthen Laboratory Equipment Management System
- Strategic Direction (SD-9): Strengthen Biosafety, Biosecurity and Hazardous Waste Management System
- Strategic Direction (SD-10): Enhance the Implementation of External Quality Assessment (EQA) Schemes
- Strategic Direction (SD-11): Strengthen the Implementation of Laboratory Information Management System (LIMS)
- Strategic Direction (SD-12): Advance Evidence Synthesis and Knowledge Translation for Program Implementations, Strategies, and Policies
- Strategic Direction (SD-13): Enhance Communicable and Non-Communicable Diseases', Environmental and Occupational Health Researches.
- Strategic Direction (SD-14): Strengthen Research on Nutrition, Food System, and Food Safety
- Strategic Direction (SD-15): Strengthen Health System Research
- Strategic Direction (SD-16): Improve Health and Nutrition Technologies' Evaluations, and Food/Nutrition Product Packages Development & Transfer
- Strategic Direction (SD-17): Enhance National Health Data Repository, Data Security Systems and Strong
   Data Governance Systems and Maintain Database Interoperability
- Strategic Direction (SD-18): Transform Public Health Data Science Computational Methods, Statistical and Mathematical Modeling and Visualization Techniques
- Strategic Direction (SD-19): Strengthen National, Sub-National and Local Burden of Diseases Estimates
  Using Health Metrics Measurements and Sciences
- Strategic Direction (SD-20): Improve Resource Mobilization, Utilization, and Program Follow-Up
- Strategic Direction (SD-21): Improve Institutional Capacity Development

XIII

- Strategic Direction (SD-22): Ensure Institutional Accountability, Transparency, Good Governance and Gender mainstreaming
- Strategic Direction (SD-23): Strengthen Coordination, Collaboration, and Partnership

In implementing these strategic directions, EPHI follows the principles of equity, solidarity, decentralization, participatory, and all-hazards approach. The institute makes use of current health-care structures and advises the regional health bureaus to create their own Public Health Institutes. So far, four regions (Amhara, Tigray, Afar, and SNNPR) have built regional public health institutions, while the remaining six regions (Oromia, Somalia, Gambelia, Harari, Beneshangule-

Gumez, and Sidama) and two city administrations (Addis Ababa and Dire-Dawa) are in the process of doing so.

The regional health bureaus and public health institutes will develop their strategic planning and management by cascading and aligning with this strategic planning and management (SPM-III) as the main benchmark and source of their paths. The implementation of the strategies playing their role and taking responsibility will demark the EPHI and the regions through establishing Joint Public Health Steering Committee (JPHSC). The committee will provide overall guidance for the preparation of the sector-wide public health plans, select priority programs, and allocate resources across different development components. It serves as a linking mechanism between the public health institutes and the major partners in public health development.

This SPM-III exploited the top-down and bottom-up mixed planning approach. Hence, the strategic cellar with a variety of governmental directions followed that top-down flow of ideas and the bottom institution's leadership and experts commented and adjust based on the reflected comments. As an integral part of this SPM-III, the monitoring and evaluation framework has been adapted the logic model which is based on the Ethiopian health system framework and adaptation of the recent WHO's monitoring and evaluation framework. During the preparation period, multiple brainstorming and consultative workshops have been conducted. Alignment of the SPM-III with the HSTP-II and other relevant national and global health security documents such as Joint External Evaluation, the National Action Plan for Health Security (NAPHS) and other strategies & frameworks have been done.

The Plan Monitoring and Evaluation (PMED) team established the monitoring and evaluation system as two reporting methods to track overall performance. The first is an institute-level performance measurement and reporting system in which data on the composition of input, process indictors, and most of the early stages of the plan will be captured using an internally developed management tool, while the second focuses on measuring strategic objectives and directions indictors.

The PMED team will shift old and custom-based data management methods to current digital technology in consideration of the growth of the information and communications technology (ICT) industry and the expanding quantity and type of information needed in public health. As a result, the team intends to automate the normal collecting of high-quality data on a timely basis, as well as visualize trends, progress, and other results through the creation of user-friendly dashboards for improved data usage. In addition to ensuring the availability of high-quality data, the team assists all eligible data users in gaining access to any data that they judge appropriate for their use.

As a result, maintaining the institute's great successes, filling the existing gaps, and overcoming the challenges that have arisen requires a comprehensive strategy. There is also a need to draw on previous experiences acquired, such as COVID-19 pandemic readiness and response, as well as strengthen national and global health security capabilities (IHR-2005). As a result, EPHI has designed its third strategic planning and management plan (SPM-III), which will span ten years (2020/2021-2029/2030). The second Health Sector Transformation Plan (HSTP-II), the ten-year development plan, and key global health programs are all aligned with this SPM-III. This SPM-III is broken out into seven chapters, comprising five strategic objectives with twenty-three strategic directions to achieve.

## **CHAPTER ONE**

#### 1. INTRODUCTION

The Ethiopian Public Health Institute (EPHI) developed this third strategic planning and management (SPM-III) document following the institution second strategic planning and management (SPM-II), the country's health sector transformation plan (HSTP), and the overall country development Plan implemented from 2015/16-2019/20. Ethiopia has made progress in terms of universal health coverage, major health outcome measures, the economy, and education over this time. Epidemics, climate change, disproportional population growth, internal displacement, drought, and famine are still major public health concerns.

#### 1.1 Country Context

#### 1.1.1 Geography

Ethiopia is a country located in the Eastern part of Africa, and its Capital Addis Ababa is the set for Africa Union (AU) and center for Diplomacy. Ethiopia has 10 regional states and 2 charter city administrations, 86 zones, and 960 districts (Woredas). Ethiopia is in the tropical zone having three different climate zones according to elevation Tropical zone (*Kolla*), Subtropical zone (*Woina-dega*), and Cool Zone (*Dega*) with 4 distinct seasons, summer (*Kiremt*), autumn (*Belg*), winter (*Bega*) and spring (*Tseday*).

The country is rugged which constituted mountains, hills, plateau, plains, valleys, and gorges. The varied topographic features represent diversified elevations and slopes with the lowest point at Danakil depression at about 126m below sea level and the highest on the top of Ras Dashen Mountain which is about 4,620m above sea level.

#### 1.1.2 Population

Ethiopia has a projected population of 101 million<sup>1</sup> in 2021 and at the end of this strategic period the total population is expected to be 122 million. The population is characterized by

predominantly young, with 44% of the population being under the age of 15 years<sup>2</sup> and rapid population growth (2.6%). Consecutively, the demand for quality healthcare services is increasing because of a rapidly growing population, the re-emerging and emerging diseases like COVID-19, epidemiological transition, rapid urbanization, and broader social and economic changes exhibited in the country.

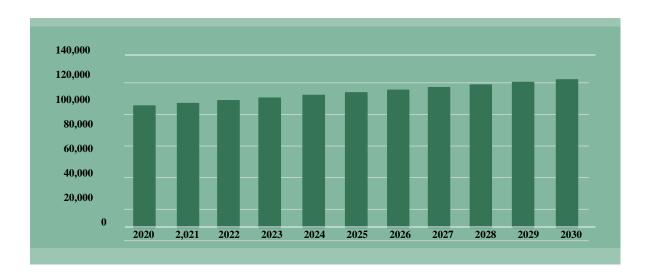


Figure 1.1: Expected total population size in the coming years

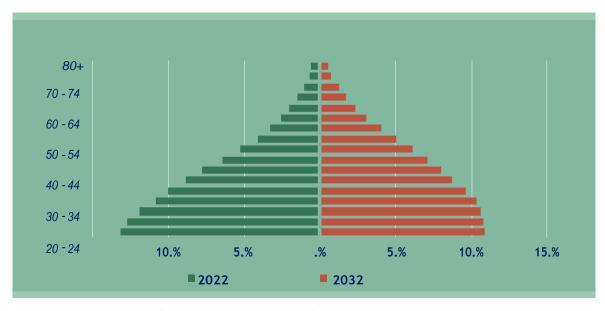


Figure 1.2: Proportion of age group among the total in the year 2022 vs 2032

<sup>&</sup>lt;sup>2</sup> Central Statistics Agency. Accessed at <a href="http://www.csa.gov.et/images/banners/csa2">http://www.csa.gov.et/images/banners/csa2</a>
2 Strategic Planning & Management (SPM-III) | 2020/21-2029/30

#### 1.1.3 Health

Ethiopia is progressing in some key health performance indicators. For example, under-5 mortality rates declined from 123 deaths per 1,000 live births in 2005 to 55 deaths per 1,000 live births in 2019. Similarly, infant mortality decreased from 77 deaths per 1,000 live births in 2005 to 43 deaths per 1,000 live births in 2019. Neonatal mortality decreased from 39 to 29 between 2005 and 2016 but has remained stable since 2016.

Maternal health indicators are also improving. The 2019 mini-EDHS results show that 74% of women who gave birth received antenatal care from a skilled provider at least once for their last pregnancy. The percentage of women receiving antenatal care from a skilled provider was 28% in 2005, it has shown an increment of 46 percentage points over the past 14 years. Among the total live births, 50% were delivered by a skilled provider and 48% were delivered in a health facility. The number of women receiving a post-natal care check-up in the first 2 days after birth has increased to 34% from 2% in 2005.

Child health indicators have also shown improvement. The prevalence of stunting has decreased considerably, from 51% in 2005 to 37% in 2019. Moreover, the prevalence of wasting decreased over the same period, from 12% to 7%. The percentage of underweight children has consistently decreased from 33% to 21% over these 14 years. There is an increase in life expectancy at birth to 65.5 years and maternal mortality Ration (MMR) to 401.

Despite the significant improvement in the health sector the country is experiencing a quadruple burden of disease mainly attributed to communicable infectious diseases, nutritional deficiencies, non-communicable diseases, and traffic accidents. This is evident across different age, gender, location, and socio-economic status groups in the country. Maternal and neonatal health conditions remain a challenge, especially in rural areas and amongst poor women. Non-communicable diseases (NCDs) such as hypertension, strokes, cancers, diabetes, eye disorders, traffic accidents, substance/medicine abuse, and related conditions are increasing in prevalence. In addition, Ethiopia has been experiencing the worst locust invasion in decades. This may undermine development gains and threaten the food security and livelihoods of millions of Ethiopians.

In this strategic period, Ethiopia is planning to increase universal health coverage (UHC), which is about attaining effective coverage of essential health services and protecting people from financial hardship or

as per WHO definition ensuring that all people have access to needed health services (including prevention, promotion, treatment, rehabilitation and palliation) of sufficient quality to be effective while also ensuring that the use of these services does not expose the user the financial hardship. In 2019, the UHC index for Ethiopia was 0.43; the target in 2024/25 is 0.58. There is also a plan to increase the health security index from 0.63 in 2019 to 0.78 in the first five years of the strategic plan implementation period.

#### 1.1.4 Socio-Economy and Cultural Situation

Ethiopia is one of the oldest independent countries in the world and rich in history with diverse ethnicity, culture, and languages. It is home to various ethnicities, with more than 80 different spoken languages. Ethiopia has experienced rapid economic growth over the last several years since 2003/2004. The economy has been registering almost double-digit growth rates, more or less with balanced growth in all sectors. Two periods of Growth and Transformation Plans (GTPI & GTPII) which were launched in 2010/11 and 2015/16 respectively were used to put economic growth as the major pillar strategy to eradicate poverty in the country.

However, the country's socio-economic condition is still not satisfactory. According to World Bank 2019 report, GDP per capita was 856 USD<sup>3</sup> and it is rated the poorest and most heavily indebted countries of the world. About 26% of the populations of the country, mostly women and rural residents, are living with an income less than one dollar a day. In terms of health and welfare, it ranks among Africa's and the world's poorest nations and the infant mortality rate is among the highest in the world. Political instability is another major problem of Ethiopia for socio-economic development.

Ethiopia aims to achieve middle-income status by 2025 while developing a green economy. The country prepared the second Growth and Transformation Plan (GTP-II) and the first Health Sector Transformation Plan (HSTP-I) following the GTP-I and implemented them from June 2015 to June 2020. Currently, the country's ten years development plan and second Health Sector Transformation Plan (HSTP II) have been prepared and envisions the country to become "an African Beacon of Prosperity and improving the health status of the population, respectively.

<sup>&</sup>lt;sup>3</sup> World Bank national accounts data

#### 1.2 Context of the Ethiopian Public Health Institute

Ethiopian Public Health Institute (EPHI) began as a hospital in 1922 by an American missionary named Dr. Thomas Lambie and has since grown to include a variety of structures and mandates. Following its a victory from Italy in May 1941, the Imperial Medical Research Institute was renamed Imperial Medical Research Institute, in 1951 the Institute Pasteur D'Ethiopie following a bilateral agreement with the Institute Pasteur of Paris, France, in late 1965 the Imperial Central Laboratory and Research Institute, in 1985 the National Research Institute of Health (NRIH), and in 1996 the Ethiopian Health and Nutrition Research Institute (EHNRI). currently, EPHI was re-established by the Ethiopian government under Regulation No.301/2013, replacing the former Ethiopian Health and Nutrition Research Institute (EHNRI).

Ethiopian Public Health Institute is a pioneer national public health institute in Africa combining public health research, nutrition, public health emergency management (PHEM), strengthen the national laboratory management system, traditional medicine, national data hub system, and public health training disciplines.

Primarily, the institute is mandated to conduct research and technology transfer, based on the national public health research agendas, on priority health and nutrition problems, to generate and disseminate scientific & technological knowledge, to undertake public health emergency preparedness, surveillance and early warning, detection, response and recovery, to strengthen national medical laboratories to providing quality laboratory services with trained manpower and advanced technologies, and carry out referral diagnostic and analytical tests. On top of the three mentioned primary mandates the institute shall have a responsibility to build the capacity of the Public Health workforces and to manage national health data.

EPHI successfully implemented its SPM-I from 2010/11 to 2014/15, and SPM-II from 2015/16 to 2019/20, and has recorded remarkable and outstanding achievements in health research and technology transfer, laboratory quality management system, and public health emergency management, all of which have profited the Ethiopian health system. Through SPM-I and II vital public health functions were initiated and implemented i.e., public health training centre and national data management system. However, prior to SPM-I, the institute conducted its activities on a project-by-project basis rather than by developing comprehensive strategies.

During the implementation period of SPM-II, the institute carried out compressive research, surveys and surveillances nationwide. The results of these studies are crucial for the Ministry of Health, and the health sector in general. The generated evidence has been used formulating policies, developing strategic plans, designing initiatives and programs aimed at protecting the public from health threats as well as improving the quality and accessibility of health care services. These are service provision assessment (SPA) survey, nutrition baseline and end-line surveys, food consumption survey, service availability and redness (SARA), Steps NCD Risk Factor Survey, Mini EDHS, DHS-HIV, Ethiopia Population-based HIV Impact Assessment (EPHIA), TB Prevalence Survey, Malaria Indicator Survey, and Micro Nutrient Survey, ANC surveillance, and so on.

The National Data Management Centre (NDMC) is responsible for nationwide health and health-related data hub, data governance and data exchange, data interoperability and integration, data security system, web-based applications and visualizations, data curation and standardization, and applying data science and advanced analytic methods to generate robust scientific results.

In addition, EPHI has prioritized and initiated GERD health research, surveillance, and emergency response actions and working on cross-border public health emergencies and other issues. The institute has supported the ministry of health's COVID-19 pandemic prevention and control decisions through generating timely and relevant scientific results using predictive models, and established online research data repository and tracking systems, analytic and visualization tools.

The Public Health Training Centre is responsible for short-term and collaborative long-term training to fill public health skill and knowledge gaps. Public health leadership and governance have also advanced in the institute to suffice both national and continental needs. Additionally, the institute has conducted laboratory-based surveillance of ant-microbial resistance (AMR), HIV community-based surveillance (CBS), and established several malaria sentinel sites and working to expand them with further scale-up in the following years. Guinea worm and polio surveillances have been also conducted. Additionally, the institute developed a cell culture-based rabies animal vaccine and transferred it to the National Veterinary Institute (NVI) for large-scale production.

The institute has successfully supported and established 13 fully functional regional reference laboratories during the last two strategic periods. Three of these have even been promoted to the extent of being regional public health institutes, and the rest are going to develop into public health institutes. The

institute, working with health facilities, has given quality-assured laboratory services through implementing the Laboratory Improvement Process towards Accreditation (SLIPTA) and ISO 17025/15189 accreditation process programs. The institute has also launched and implemented medical laboratory equipment placement initiatives to standardize and maintain the quality of services.

The Public Health Emergency Management (PHEM) aims to improve how the health system deal with existing and evolving disease endemics, pandemics, and natural disasters of national and international concerns. PHEM is designed and structured to ensure early detection of any public health threats, preparedness related to logistic and fund administration, and prompt response to and recovery from various public health emergencies. The institute has activated Public Health Emergency Operation Centre (PHEOC) to investigate, prevent, detect, effectively respond to and control disease outbreaks, public health threats and risks, such as the COVID-19 pandemic, cholera, Ebola, dengue, measles, polio, malaria, and conflicts. The COVID-19 pandemic is currently an on-going pandemic in Ethiopia, with the number of confirmed cases increasing daily.4 To tackle the COVID-19 pandemic, the institute has strengthened its preparedness and response efforts to combat it the set up a well-organized national preparedness and response coordination mechanism through an Emergency Operation Centre. As of 31st March 2020, a synergistic approach COVID-19 humanitarian action has coordinated by the established Emergency Coordination Centre, and national and regional task forces were established in all regions.

Therefore, sustaining these and other remarkable achievements, and to filling identified gaps and to addressing the challenges that were encountered needs a strategic approach. There is also a need to build on the lessons learned including that of COVID-19 preparedness and response, and to build the national and global health security capacity (IHR-2005). Thus, EPHI have initiated the development of this ten year (2020/2021-2029/2030) third strategic planning and management (SPM-III). SPM-III is aligned with the second Health Sector Transformation Plan (HSTP-II), the ten-year development plan and relevant global health initiatives. This SPM-III Plan consists of seven chapters aimed to succeed in five strategic objectives and twenty-three strategic directions.

#### 1.3 The Planning Process

The design and preparation of the SPM III has followed the mixed (top-down and bottom-up) planning approach. Logical framework approach (LFA) has been used to connect the big pictures of the strategy elements (mission, vision, values) to the operational elements (strategic objectives, strategic directions, major activities, and measures). Then, the operational elements are cascaded to respective departments<sup>5</sup>. The planning processes have been carried out through establishing a multidisciplinary SPM-III preparation committee with a pre-approved term of references (TOR) and oversee by senior management. During the preparation period, multiple brainstorming and consultative workshops have been conducted. Alignment of the SPM-III with the HSTP-II and other relevant national and global health security documents such as Joint External Evaluation, the National Action Plan for Health Security (NAPHS) and other strategies & frameworks have been done.

#### 1.4 Document Structure

The SPM-III is framed into seven major chapters: Introduction, situational analysis, strategy, performance measurement & targets, implementation cost and resource mapping implementation strategies and monitoring and evaluation frameworks.

Chapter one – the introduction – describes the country's context, the context of the Ethiopian Public Health Institute, and the planning process. Chapter two – the situational analysis – describes the institute's performance during SPM II across its three mandates and cross cutting issues, the strengths, weaknesses, opportunities and threats (SWOT) analysis and stakeholder analysis. Chapter three describes the strategies, including institute's mission, vision, values and principles as well as strategic objectives and directions. Chapter four presents performance management indicators and targets while chapter five presents implementation costs and resource mapping. Chapter six describes the implementation arrangements. Finally, chapter seven describes the monitoring and evaluation framework.

<sup>&</sup>lt;sup>5</sup> EU Integration Office Guide to the Logical Framework Approach, 2011

#### 2. SITUATION ANALYSIS

#### 2.1 The SPM-II Performance Analysis

The Ethiopian Public Health Institute had planned and implemented its SPM-II (2015/16-2019/20), which was part of the first Health Sector Transformation Plan (HSTP-I), which in turn aligned with the Second Growth and Transformation Plan (GTP-II). The plan comprised of four thematic areas: Research and technology transfer, public health emergency management, quality laboratory system, and leadership and management. It had 15 strategic objectives and 65 performance measures (indicators). In this section, the major achievements of the four thematic areas for the previous five years are presented.

#### 2.1.1 Research and Technology Transfer Performance

The institute, during the strategic plan implementation period (2015/16 – 2019/20), had been generated and disseminated evidence-based information for decision-makers, policymakers, and different stakeholders on key priority communicable & non-communicable diseases, nutrition program evaluations, and health system issues. The institute has also made continuous efforts to develop traditional to modern medicine and vaccine production packages and products.

EPHI had planned to generate and disseminate 52 knowledge translation products to decision-makers, but 42 (81%) knowledge translation products have been generated and disseminated. In the past five years, policy briefs on reducing stunting in Ethiopia, improving antenatal care services utilization in Ethiopia, improving the health workforce in remote & rural areas of Ethiopia, improving nutritional status through consumption of quality protein maize in Ethiopia, and improving modern contraception utilization in Ethiopia were developed. Evidence briefs have been generated on the burden of cardio vascular diseases in Ethiopia, burden of injuries in Ethiopia, cholera deaths in Ethiopia, forecasting disease burden for Ethiopia's envisioning strategy, tracking progress in HIV/AIDS in Ethiopia across ages, tracking progress in HIV/AIDS;

Ethiopia against countries in the African Region. Furthermore, Issue briefs to address new born health care and sociocultural beliefs affecting institutional delivery in three regions of Ethiopia were also produced. In addition, rapid reviews on the prevention of neural tube defect in Ethiopia and the impact of palm oil on health were conducted. On other hand, in the past five years, most of the activities were addressed except the measuring the impact of evidence-based decision making from disseminating synthesized evidence.

The Institute generated and disseminated 191 technical reports and 238 articles on peer-reviewed journals. The key elements that were covered in the dissemination were disease and its determinants, traditional and modern medicine research, health system research, environmental, occupational health and their determinants, and reproductive and health system research (Figure 2.1).

The institute has also organized the third and fourth scientific congresses in the presence of relevant stakeholders and the scientific community. Besides these congresses, it has organized 29 thematic areas-based workshops that covered nutritional and food science, HIV, TB, Zoonotic diseases, Parasitology, Bacteriology, and health system ideas.

The Nutrition and Food Science Research Directorate had conducted different activities, including national micronutrient survey, National Nutrition Program performance assessment, global tobacco assessment, iron tablet distribution, vitamin A supplement coverage assessment, and stunting (underweight) assessment. Sekoto declaration program implementation has been one of the main activities. In addition, the directorate produced two complementary food production packages in the past five years.

The Health System and Reproductive Health Research Directorate had undertaken nationally relevant health system surveys to evaluate the health sector program's impacts. In the past five years, the institute has undergone two rounds of Service Availability and Readiness Assessment (SARA 2016, 2018), Ethiopia Demography and Health Survey, Mini Ethiopia Demography and Health Survey, maternal and new-born healthcare program evaluation, reproductive health research (tens of ANC, iron tablet Distribution, contraceptive prevalence trend, skilled delivery,

Penta-3 vaccine delivery, vitamin A supplement, stunting/underweight), and emergency obstetric and neonatal care survey.

In addition, several studies and surveillances on drug and insecticide resistance, maternal death, environmental tracking, and climate-sensitive diseases (dengue fever, yellow fever, and rift valley fever) were conducted. However, the institute faces major challenges: lack of designing extralarge across thematic area projects, shortage of funds to undertake some of the priority research, shortage of skilled subject matter researchers, and unavailability of project inputs such as chemicals, reagents, and laboratory tools.

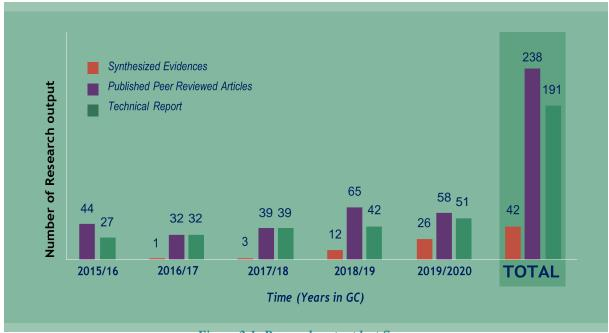


Figure 2.1: Research output last five years

In the five years, four production packages were developed (herbal-based broad-spectrum antimitotic formulation, herbal-based broad-spectrum antimicrobial formulation, herbal composition for controlling ectoparasites in ruminants, and herbal-based anti-dermatophyte formulation), and their utility models were registered. Moreover, the institute worked with traditional medical practitioners and signed a memorandum of understanding, and has provided offices for the Ethiopian Traditional Medical Practitioners' Association. The National Traditional Medicine Research and Development Road Map was launched and has been implemented with collaborating stakeholders. However, the Directorate faces many challenges, for example, lack of

financial resources or budget, lack of interest or support from partners, failure to transfer production package to industry, lack of manufacturing facility, and lack of experienced experts.

One part of the research translation and technology transfer thematic area is technology evaluation and scale-up for use. Over the five years, EPHI evaluated and scaled-up nine types of diagnostics technology for use in health facilities BD FACSPresto for CD4, Genotype MTBDR plus VER-2 LPA for MDR-TB, Gene Xpert evaluation of extra-pulmonary TB diagnostic capacity, and malaria RDT lot testing; Malaria rapid test (RDT) kit, malaria RDT lot testing and evaluation of Gene Xpert for early infant viral load diagnostics (EID) were evaluated: RDT for malaria and Anti-rabies testing technology was expanded in two regions.

The institute, Fermi type rabies vaccine is produced and distributed to prevent the disease. The production was 88%, 92%, 91%, 87% and 85 % when we compared with the plan in 2014/15, 2015/16, 2016/17, 2018/19, and 2019/2020 fiscal years, respectively. Meanwhile, it was planned to replace the Fermi type with cell culture rabies vaccine since the end of the 2016/17 fiscal year. But still, it has not been implemented as planned.

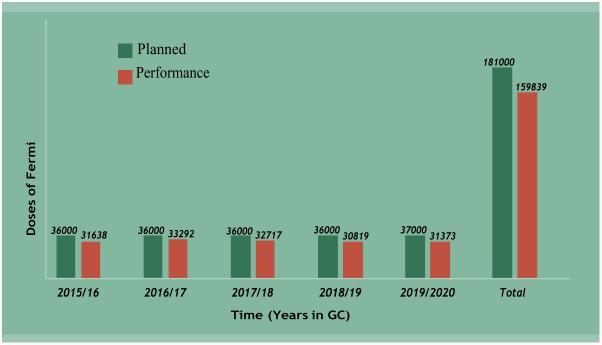


Figure 2.2: Fermi production and distribution

#### 2.1.2 Public Health Emergency Management

There were different activities implemented within this thematic area to protect and avert public health emergencies(threats) like, alert communication, outbreak investigation with laboratory confirmation, provision of prompt response to the emerging and re-emerging public health emergencies on time, prevention and control activities up to recovery (psycho-social support). The institute achieved an average cumulative performance of 89% for rumour verification, outbreak investigation, laboratory confirmation, and provision of prompt response to control epidemics with the expected level of mortality and to avert public health risks.

However, according to midterm evaluation reports some of the output indicators were not properly documented. For instance, indicators like public health risks averted, health facilities rehabilitated, epidemics controlled within the standard of mortality and morbidity, and affected people provided rehabilitation can be mentioned. After the midterm evaluation, some outputs were documented properly and the institute achieved 95% in the year 2018/19 and 2019/20; that means most of the public health risks were averted with minimal/lowest possible risk according to Vulnerability risk assessment and mapping (VRAM) and Emergency Preparedness and Response Plan (EPRP).

During the last five years the communities were empowered to empower to produce their health and decision making in all matters improved, hence each member of the community behaves responsibly to carry out surveillance of reportable diseases (Community based surveillance) and any unusual events at the community level using the existing structures such as households, 1 to 5 HDAs, and development teams this is through the implementation of community-based surveillance at kebele level. The institute targeted to cover 80% of the kebeles in the country at the end of the SPM-II, however, only resource mobilization, assessment, and guideline preparation and piloting were carried out. In the year 2019/20 pilot implementation was undertaken in the south nation, nationality People regional, Amhara, and Benishangul Gumuz Regions. When we compared with the plan 12% of the country's kebele were covered by community-based surveillance. The scale up of the implementation of the program didn't start yet.

Provision of timely and effective information for all stakeholders allows preparing for the effective response or taking appropriate action to avoid or reduce risk throughout the country, to achieve these health facilities expected to deliver a complete and timely based weekly routine diseases' surveillance report through system level up to the institute and the institute establish bulletin based on the data collected for identifying and closely monitoring public health threats for predicting the risk/events of the community. So, the institute

performs progressive achievement on regional report timeliness and health facilities report completeness, i.e., 76%, 79%, 95%, and 98% in 2015/16, 2016/17, 2017/18, and 2018/19 of report fiscal years, respectively. Based on the received weekly diseases' reports, weekly epidemiological bulletin distribution was made for all stakeholders, i.e., 50%, 57%, 78%, and 69% in 2015/16, 2016/17, 2017/18, and 2018/2019 fiscal years, respectively.

According to EPHI 2nd SPM midterm evaluation finding on electronic based reporting system (e-PHEM) for reporting health facility, the promised partner (TULANE) HMIS program that the program agreed upon to establish the system was phased-out without any achievement of e-PHEM. However, nowadays the institute is on the way to implement with the collaboration of MoH the DHIS-2 electronic reporting system option to cover 4000 reporting health facilities and 1000 Woredas will be planned to cover.

Additionally, from 2015/16 up to 2017/18, there was no post epidemic/emergency assessment carried out after any public health intervention was provided. Meanwhile, since 2018/19 the institute carried out five post epidemic assessments /after action reviews/ for yellow fever, internal displaced population, cholera, meningitis, and chikungunya. This was a good start when compared with the previous years, even if it was not a good achievement as compared to the target.

To strengthen capacity in recognizing, detecting, and responding to public health emergencies through conducting annual risk identification through VRAM and putting in place the necessary logistic and fund, equipping public health personnel and respondents with the necessary knowledge and tools, and educating the public on related measures to be taken to prevent and control the event during the pre-emergency phase and ensuring their monitoring and evaluation through Emergency Preparedness and Response plan. Based on the budgeted EPRP plan the institute achieved progressively near to the target throughout the physical years that were identified, potential epidemics with adequate Emergency Drug & Kits (EDKs) and other supplies of 30%, 35%, and 40%, and 70% in 2015/16, 2016/17, 2017/18 and 2018/19 years.

To put in place the effective and efficient program/project management system, throughout the 2nd SPM implementation period the institute carried out joint planning and performance evaluation with Regions and Public Health Institutes annually, then quarterly based performance monitoring rounds were undertaken as per the planned targets and joint supportive supervisions were conducted in two modalities i.e. integrated (multi-disciplined from all EPHI directorates) and separately (by each directorate) for each fiscal year in the regions up to health facility level to ensure that EPHI's programs/projected have been implemented as

14

intended and/according to the standards. In addition, PHEM and laboratory quality system forums have been established and conducted every quarter with stakeholders to review and take action on their respective performances. Furthermore, the institute carried out three programs/projects/SPM evaluation research in the implementation period.

The setting, developing, and updating of the institutional policies, procedures, and guidelines for all services provided were mandatory to improve efficiency and transparency of administration, financial and technical procedures, and lawful decisions. Regarding this, the institute performed 90% in developing and updating procedures, manuals, and guidelines for different services provided.

#### 2.1.3 Lesson learned from COVID-19 Pandemic

The COVID-19 pandemic is evolving rapidly, and its course is altering the landscape for all citizens of the world, including other Health interventions. However, an increasing body of evidence is guiding swift global action against the virus. The novel coronavirus, severe acute respiratory syndrome coronavirus 2 (SARS-CoV-2), responsible for COVID-19, was identified in Wuhan, Hubei Province, China, in December 2019. The systems have learned many lessons about running a successful practice during the COVID-19 pandemic, and as time progresses, new lessons will continue to be learned. this pandemic highlights the need to have adequate capacity in terms of Human resource, Functional structure, Health Information system alongside investing on the health sector to address and tackle a crisis. It is also a reminder of the strategic importance of publicly accountable health systems, underpinned by investment in people and technologies. We must continue to build upon the lessons learned so far from the management of COVID-19 and adjust our approaches to this pandemic, and to other future health and environmental crises, accordingly.

#### 2.1.4 Quality Laboratories Management System

To improve the quality of laboratory services in the country, different approaches have been designed and implemented over the last five years. In the last strategy period, the institute has fully engaged in improving the status of laboratories through the Stepwise Laboratory Improvement Process towards Accreditation (SLIPTA) program i.e., 3-5 stars for hospitals and 1-5 stars for health centres and accrediting laboratories at all tiers. The progress toward SLIPTA for hospitals and regional laboratories is from 5.5 % to 12.9%. And also, health centres in SLIPTA which achieved a 1-5-star level in the last five years were 30.2%. However, the enrolments of regional laboratories /hospitals and Health centres were increased to 33.3% and 30%

respectively from the total national-wide functional laboratories. Despite many challenges faced in the implementation process, tangible changes and improvements were recorded for laboratory services nationwide.

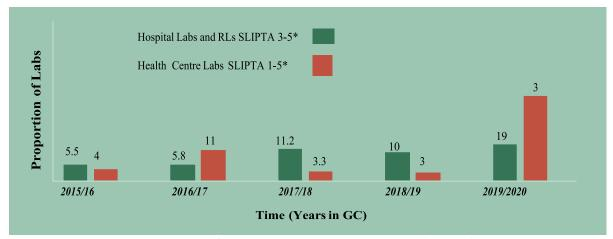


Figure 2.3: Laboratory improvement process towards accreditation

The accreditation program is the milestone to measure the quality management implementation and ensure the quality of services provided in the laboratory. EPHI design programs for accreditation in limited and full scope accreditation. Over the last five years, laboratories achieved limited and full scope accreditation was 19 and 2, respectively. In Addition, Customer satisfaction was also measured and 78.6% of customers said that they were satisfied with the service received from the laboratories. During the implementation of this SLPTA and accreditation program, the institute faces challenges in continuous quality improvement, maintenance, weak follow-up, monitoring, mentorship, and feedback, poor documentation, limitation in ownership to handle quality assurance initiatives in facilities, and unsuitable laboratory infrastructure.

Laboratory equipment calibration is important to support in produce quality results from the laboratories. There is no established laboratory calibration center used for laboratory equipment calibration. The activity is outsourced and done by the national meteorological institute. Due to this limiting factor laboratory equipment calibration is planned only for ISO-accredited laboratories. Even though there is a limited capacity of NMIE in the calibration of centrifuge and pipette, almost all laboratories included in ISO accreditation gate annual calibration for the past strategic years as planned.

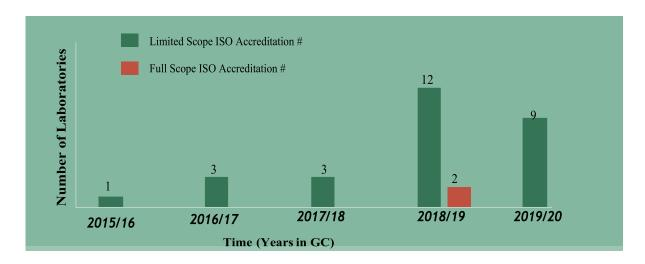
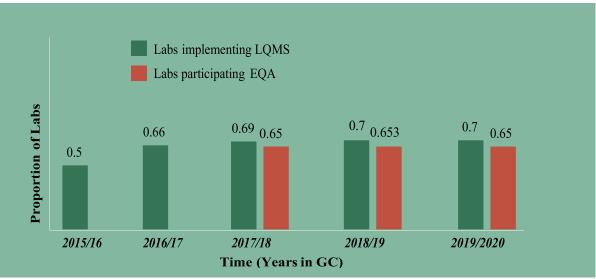


Figure 2.4: Laboratories ISO accreditation

To enhance the laboratory quality management system (LQMS) the institute implements 12 elements and clearly shows the progress from 50% at the beginning of the strategic period 2015/16 to 70% of laboratories that implemented basic laboratory quality management systems.

All tiers of facility laboratories participate in one of External Quality Assessment i.e., Coverage is 65.3 % of the total functional facilities. An innovative EQA sample and feedback transportation was established through postal services. Currently, 165 laboratories have participated in one or more EQA programs including one world accuracy, CDC-Atlanta, and NICD Programs using PT panel samples for Bacterial, Viral, and other laboratory testing's methods through the country in addition to that EPHI national EQA program enrolled around 265 laboratories on TB GeneXpert, Viral load, EID, HIV and Malaria. Overall EQA participation of health laboratories using either of PT, on-site supportive supervision, and blind rechecking around 2950 laboratories was enrolled.



NB:\*No recorded data

Figure 2.5: Performance of laboratories in quality management system implementation

However, during the strategy period, there was a challenge in establishing functional EQA rechecking laboratories with database, failure to establish standard EQA PT sample preparation center, and also failure to organize laboratories with electronic laboratory information systems as plan were major limitations in strengthening EQA and LQMS in the country.

Moreover, EPHI provided mentorship on biosafety and biosecurity for 13 regional laboratories (Adama, Addis Ababa, Harari, DireDawa, Hawassa, Tigray, Bahir Dar, Dessie, Gambela, Benishangul Gumz, Nekemit, Somali, and Afar Regional Laboratories) and eight EPHI's National reference laboratories (EPHI's Reference Laboratory for TB, Influenza, Polio, Clinical chemistry Laboratory, Parasitology, Clinical Bacteriology Laboratory, Haematology, and HIV Molecular). The major mentorship activities were focused on Biosafety practice, Biohazard and chemical spill management, chemical safety, risk assessment, safety inspection, and audit. In addition, as part of the Biosecurity program, EPHI conducted a baseline assessment to assess the status of Biosafety and Biosecurity practices at 10 Referral hospital laboratories nationwide that associated using a checklist. Following the assessment, laboratories prepared an action plan to address identified gaps to improve the Biosafety and Biosecurity in their respective laboratories. As part of the technical support, EPHI provided mentorship support and training: as a result, the majority of the laboratories have made good progress on the Biosafety and Biosecurity system.

Based on the gaps identified by Joint external evaluation (JEE), a draft proclamation of Ethiopian's Selected Hazardous Pathogens and Toxin is developed. And also, three consultative workshops were conducted with stakeholders on the draft proclamation. In addition, the list of Ethiopian's Selected Hazardous Pathogens and Toxin (ESHPT) is prepared. Moreover, as part of BSL 3 laboratory construction project to enhance biosafety and biosecurity system, Safeguard documents such as Environmental and Social Impact Assessment (ESIA) for BSL 3 National Reference Laboratory developed, Environmental and Social Management Framework (ESMF) for BSL2 laboratories, Infection Control and Waste Management Plan (ICWMP) (BSL3) National Reference Laboratory were prepared. For the improvement of the waste disposal and sewerage system at EPHI, a renovation was made, and an additional incinerator was built.

One of the main activities in the second strategy plan was to establish a laboratory equipment maintenance workshop at 13 regional laboratories. Consequently, eleven medical equipment maintenance workshops were constructed in Adama, Dire Dawa, Harar, Axum, Debre Brihan, Semera, Yirgalem, Nekemte, Assosa, Gambela, and Jijiga and, some basic maintenance tools were distributed to sites that reported a lack of the basic maintenance tools to EPHI.

According the 2018 assessment on 10 medical equipment workshops namely Adama, Diredewa, Harar, Axum, Debre Brihan, Semera, Yirgalem, Nekemte, Assosa, and Gambela the maintenance team is mostly engaged in the maintenance of other medical equipment rather than laboratory equipment. The total corrective maintenance done and captured by the EPHI maintenance database from 09/06/2015 to 9/01/2020 equals 1347. Almost 80 % of the requests were fixed in time, but about 20 % of the requests were not solved in time due to spare parts and logistic problems.

The health care system in Ethiopia relies upon a tiered network of laboratories that include national and regional reference laboratories, hospitals, and health centre laboratories with an increasing degree of specialized testing capacity towards the apex.

The national reference laboratories have served as the main centres for referral and backup testing services at EPHI. EPHI was effective (78.4%) in networking laboratories for referral testing services, i.e., 4171 laboratories, out of 5318 government and private laboratories, have been networked and mapped for referral testing services in the country. The Institute was also effective in capacitating the national clinical and public health reference laboratories and also 80% of health facilities for detection and characterization of epidemic-prone disease. And for another disease of public health importance, the

institute had performed referral and backup testing services for more than 495,706 tests in the past five fiscal years mainly on nutrition, clinical bacteriology & mycology, clinical chemistry, HIV, TB, rabies, microbiology, and physio-chemical analysis issues to serve the community.

There was no attention to do test menu standard for health facilities (from the point of quality laboratory testing services) and follow up their implementation as per established standard, and missing to capture data and follow up for test service provider for national, regional and international referral network system at all times for epidemic-prone and another disease of public health importance were the major limitations. Shortage of logistic supplies and trained laboratory professional's attrition and cold chain problems during postal transportation of the samples were also the major challenges for this objective.

# 2.1.5 Leadership, Management, and Governance

The total estimated cost requirements for the execution of the planned activities to be implemented over the five-year strategic plan period from 2015/16-2019/20 was USD 9,283,700,000, and from this total cost USD, 5,617,754,000 was mapped budget. Even though EPHI managed to mobilize 1,799,976,599.00 USD form total mobilized resource efficiently utilized budget was 1,472,124,471.93 \$USD (82%). The following Figure 2.1.4.2 shows the institute mapped and mobilized financial resources in each year from the 2015/16-2019/20 strategic plan implementation period. The main challenge was the donor dependence budgeting system that leads to poor resource allocation for some national priority research agendas, public Health emergency preparedness, and other institutional infrastructure investment.

When we reviewed the proportion of the mobilized financial resources from the government treasury was 31% and from donors or partners was 69% of the total managed and mobilized financial resources. Due to partners, support attributes more likely to finance programs and projects in key areas, but the Government treasure is used for salary and office inputs rather than to run programs and projects.

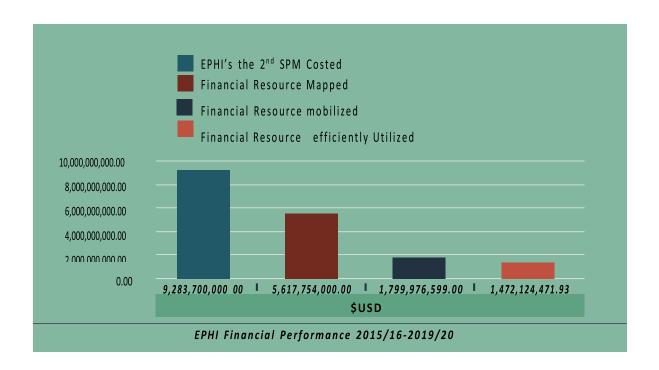


Figure 2.6 Financial resource performances

This shows, in the future the government budget must be increased to support and ensure the sustainability of the execution of the core functions.

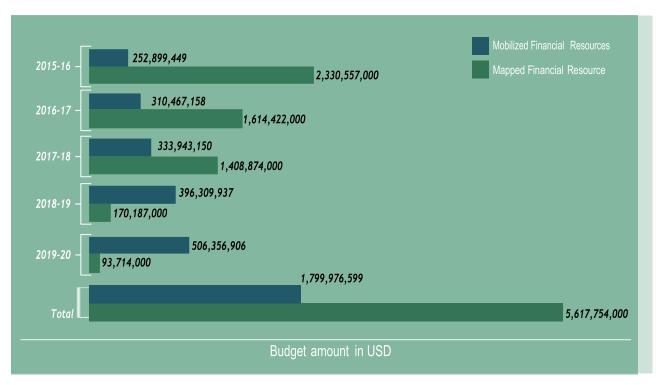


Figure 2.7: mapped and mobilized financial resource 2015/16-2019/20

During the implementation period, the other main thing was the donor dependence budgeting system leads to poor resource allocation for some national priority research agendas, public Health emergency preparedness, and other institutional infrastructure investment. When we see the proportion of the mobilized financial resources from the government treasury were 31% and from donors or partners were 69% of the total managed and mobilized financial resources. Due to partners, support attributes more likely to finance programs and projects in key areas, but the Government treasure is used for salary and office inputs rather than to run programs and projects. It will need in the future to increase the government budget support to ensure the sustainability of the execution of the core function of the Institute.

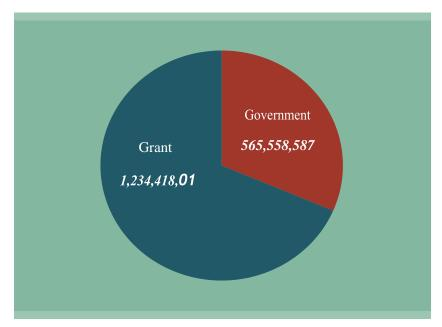


Figure 2.8: Financial Resource source Share

Furthermore, the utilization trend increases in the 2017/18 Ethiopian fiscal year institute to improve procurement of logistics and supplies, and also for tracking/inspecting projects and programs. Additionally, Procurement lead time was declining from 290 days to 180 days lead time (lead time includes from bid announcement day for supplies or logistic arrival date). However there some limitation too in the process like lack of a coordinated procurement system, preform procurement dominantly used than planned or (open-bid procurement type), interruption in supplies, lack of trained procurement officers (for international-bid) can be mentioned.

The institute strengthens the workforce through new staff recruitment, through developing the HDA building system i.e. Since 2015/16 best practices were synthesized & scaled up, adapted, and implemented reform tools (BSC, BPR, Kaizen... etc.), Incentive mechanisms, and through training. The institute's cumulative staff availability has been increased from 571 at the beginning of the strategic year to 1032 at the end including technical assistance or contract staff. However, the workforce faces less staff satisfaction, low salary, and benefit incentives, and turnover of key professional staff as a challenge.

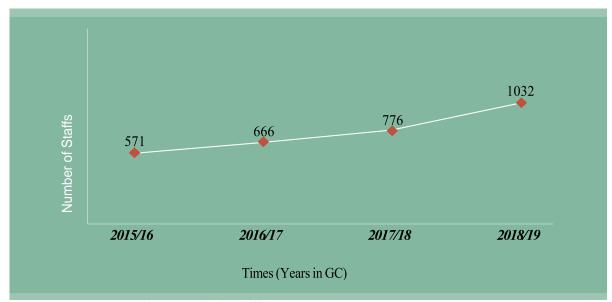


Figure 2.9: EPHI cumulative available Staff status

The implementation of HDA was assessed and modified each year. During the beginning of the strategic period, all the institute teams undertake everyday meetings within the team and weekly based on the transformation meeting and bimonthly on the directorate forum. However, due to institutional working behavior, it changes from the start of the year 2018/19 the HDA implementation, modification to weekly based and the transformation forum and the directorate forum to bi-monthly and monthly respectively. The performance of workforces achieving the best performance was 17.12%, 26%, and 90% in the year 2016/17, 2017/18, 2018/19 respectively. However, in the last year of the strategic plan, the implementation modality changed to enhance the performance of the best workforces.

As a well-known fact, to have a high-quality human resource for the institute is by availing human resources for the execution of planned activities through recruitment, promotion, and applying different retention schemes; Skill development through short-term and long-term training based on identifying training needs. The institute realized the establishment and operationalization of the National Public

Health Training Center that different national and international training and conferences were organized. Human resource capacity building was made to the institute employees through short term training (STT) in different areas which were above the target i.e., 154, 219, 112,155, and 220 in 2015/16, 2016/17, 2017/18 2018/19 and 2019/2020 years respectively. However, the main weakness in the short-term training was not a modular system and the training has to be based on the trainer's needs and does not bond the trainee gap, there is a gap in the standards with professional trainers and standard training period.

Training of trainers on Biosafety and Biosafety was provided for 93 safety officers from 13 regional laboratories, EPHI, 12 selected hospitals, and National Veterinary Institute (NVI). In addition, basic Biosafety and Biosafety training were provided to 64 EPHI laboratory professionals. Besides, 192 laboratory aids, cleaners, and other staff on laboratory specimens and waste handling, and fire safety.

On the contrary, long-term training in which only 28 staffs had graduated in post-graduation program (23 Masters and 5 Ph.D. Degree graduates) from those who were enrolled *i.e.*, 44, 12, 10, and 68 were employees trained with the long term in the year 2015/16, 2016/17, 2017/18 and 2018/19 respectively. Long stay at universities without graduating, less staff satisfaction and not being willing to return when they graduated were the major challenges.

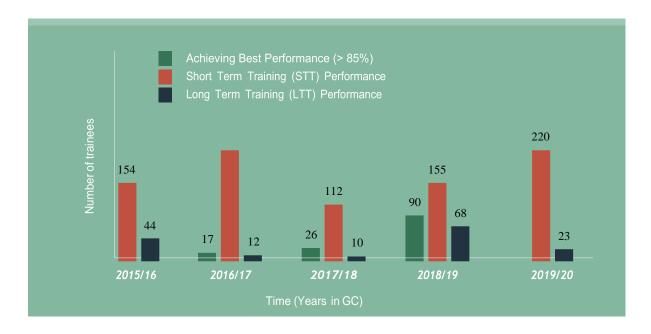


Figure 2.10: Workforce development performance

According to the 2nd SPM at the end of the strategic period the institute staff satisfaction level was progressively expected to reach 95%, but, only in 2017/18 a survey conducted and a satisfaction level was 47%. Finding from the midterm evaluation showed that the institute low salary payment and the incentive scheme is some of the contributing factors for the satisfactory result. It seems the outcome due to poor staff satisfaction the attrition rate was higher compared to the target except in the year 2015/16. Since 2016/17 the attrition rate became progressively improved but has not achieved the target.

EPHI has been made a significant change in the infrastructure construction of the Institute's premises and technical facilities to enhance institutional capacities. The institute strengthens the vaccine diagnostic and production laboratory, the traditional medicine research laboratory, national entomology laboratory, and rabies diagnostic laboratory and Also, the institute also establish a fully-equipped public health training center, one mobile biosafety level three (BSL 3) laboratory has been procured and made fully functional and other four (Vaccine, Traditional and Modern medicine product display and the other two were the expansion of nutrition and main building) physical construction was constructed. The institute planned to establish a state-of-art reference laboratory with Biosafety special level-3 laboratory (BSL-3) and research center, the design and projects have been done, and 150 million USD funds were mobilized to construct one hub/ warehouse and it has 5 floors/ office building to enhance institutional capacities.

The institute runs Eight systems of automation (human resource, procurement system, IFMIS, data collection system, and inventory...etc.). And also, a national data management center (NDMC) for health has been established to enhance archiving health data and generate evidence for decision-makers at the national level.

The Institute also established and implemented PHEM and quality laboratory system forums with regions and other stakeholders for effective, efficient, and organized implementation of targets. Whereas very effective in maintaining (95%) the existing national/regional/international collaborations and partnerships in the past strategy period. Concerning collaboration and partnership, as key informants argued, there was a limitation of clear understanding in partners' role and responsibility which was believed to hinder the effectiveness of collaborative efforts. There was also a limitation in clearly defined responsibility and accountability between EPHI and regional health bureaus/laboratories/public health institutes. And also, in coordinating health research nationally as per it's given mandate finally in the past strategic plan period There was no organized and EPHI initiation collaboration and partnership rather most of them came from outside.

# 2.1.6 National Data Management Center (NDMC) for health

Since 2017, NDMC has been playing four fundamental roles 1) data repository and governance, 2) data analytics and modelling, and visualization, 3) burden of disease estimation, and 4) generating evidence and translating to decisions. It has created a national online data repository and tracking system having digital data catalogue, prospective data archiving, databases with metadata, data analytic/modeling and visualization platforms, automated data sharing system and retrospective data submission platforms, creating data interoperability and integration systems, tracking ongoing surveys/researches and tracking publications systems. The database is a national health data hub having data from EPHI, IHME, NGO, DHIS2, CSA, Research institutes, metrology, traffic data, universities and it is advanced secured, expandable with redundant data storage and backup system. The Center has archived more than 200 datasets and shared 27 datasets in 2013.

The Center has developed data sharing and management guidelines, data security protocol, national data sharing, and access directive (needs approval). In consultation with MOH and Regional Health, the Center has identified prioritized areas having evidence gaps. The Center has produced several publications on scientific peer-reviewed journals, evidence briefs, technical reports, developing and updating roadmaps and working guidelines. For example, three highly policy-relevant scientific efforts of Centre were 1) COVID 19 national and subnational analytic platforms 1) Public health Impact of GERD in East and Nile Basin Africa countries and 3) subnational burden of disease analysis.

The Centre has established collaboration with 10 universities owned Health and Demographic Surveillance Sites, University of Gondar and Addis Ababa University data science, Africa CDC for continental data hub function, IHME on the national and subnational burden of disease and data science capacity building, Bill and Melinda Gates Foundation, National Public Health Institutes in Africa, ABReN and GBD Collaborators in Ethiopia. The Centre has initiated fellowship and internship on child health, scientific writing, and economic evaluation. The centre has also initiated short-term standard training on Open HDS longitudinal data system, GBD Africa, GBD subnational, Basic data science, advanced data science, FAIR data principle. The Centre did advocacy and promotion on data exchange and use.

# 2.2 SWOT (Strengths, Weaknesses, Opportunities, and Threats) Analysis

Among the various situational analysis tools, SWOT analysis was applied to properly identify and define all the factors that influence the working atmosphere regarding the implementation of SPM-II that includes the public health emergency management, research, and technology transfer, laboratories capacity building, and public health leadership, which are broadly divided into internal factors (Strengths and Weaknesses) and external factors (Opportunities and Threats).

The outputs of SWOT analysis, indicated in the table below, are used to inform the development of SPM-III as enablers and pains for the improvement of the intended performances.

Table 2.1: SWOT (Strengths, Weaknesses, Opportunities, and Threats) analysis:

Pains
Weakness
<ul> <li>Limited collaboration and poor integration efforts, for joint planning with stakeholders</li> <li>Limitation in prior consultation of key stakeholders and assessments for planning</li> <li>Limitation in National Public Health Priority agendas</li> <li>Poor procurement system and lack of appropriate procurement directives for research inputs such as research reagents, chemicals, instruments, equipment and drugs</li> <li>Lack of clinical trial implementations on traditional medicines and vaccines with proven safety and efficacy</li> <li>Lack of public-private partnerships to engage in product development of medicinal plants, technology products and laboratory services.</li> <li>Low motivational scheme: benefit package and salary scales compared to other similar organizations.</li> <li>Weak multi-sectoral linkage, coordination and collaboration in public Health Emergency Management, research, and laboratory system.</li> </ul>

Enablers	Pains
Strengths	Weakness
<ul> <li>Evaluation of the quality and performance of technology products to improve health care delivery.</li> <li>Existence of a national laboratory system with tiered laboratory network and defined functions.</li> <li>Established a system for specimen referral linkages and testing services</li> <li>Presence of nationally accredited research and referral laboratories</li> <li>Improved laboratory infrastructure at National and Regional levels</li> <li>Establishment of national and regional EOCs</li> <li>Establishment of National training center</li> <li>Existence research findings dissemination platforms (journal, technical report, validation and launching workshops, health congress, EPHI website, etc).</li> <li>Incorporation of new diseases and events into the surveillance system /i.e., HIV, Fistula, Bio-hazard and etc.</li> <li>Establishment of PHEM and laboratory systems &amp; structures as well as research collaboration initiative among regions</li> <li>Establishment of national data management &amp; knowledge translation system for proper</li> </ul>	<ul> <li>Weak public health emergency preparedness according to EPRP.</li> <li>Lack of accountability at all levels</li> <li>Not fully functional and standardized event, community and laboratory-based surveillance</li> <li>Lack of integrating surveillance training part in HEWs Refresher Training Package in the first phase</li> <li>Lack of efficient communication and monitoring system within the lab tier system, including a lab-clinic interface</li> <li>Lack of defined and standardized core functions of regional labs/Public health institutes</li> <li>Limited capacity of laboratories to provide a wide range of diagnostic and test services; like detection of emerging and re-emerging diseases</li> <li>Lack of standardization of laboratory equipment, supply chain, and testing services</li> <li>Absence of high biosafety level laboratory services</li> <li>Over ambitious plan in consideration of transformation agenda</li> <li>Weak internal revenue generation and utilization</li> <li>Lack of timely utilization of external generated resources</li> <li>Gaps in proposal writing and winning of competitive grants and projects.</li> </ul>

<u>Enablers</u>	Pains
Opportunities	Threats
- Government commitment to support the public health agenda - Existence of support, collaborations and international initiatives from development partners - Growing private health sector and higher education for collaboration and capacity building - Existence of health and health-related Professional associations for development efforts in the health system - Rich in biological diversity and diversified untapped novel indigenous knowledge of traditional medicine.	<ul> <li>The high attrition rate of skilled and experienced staffs</li> <li>Declining trends of financial and resource support from donors/partners for research, intervention, and programs</li> <li>Loss of knowledgeable elder traditional healers without knowledge transfer or documentation of the practices of traditional medicine.</li> <li>Competing for local and international priorities</li> <li>As a result of global warming, climate change and increasing trends in environmental pollutions and health hazards, biodiversity (endemic flora and fauna, etc.) threatened and endangered, The Occurrence of disease epidemics (emerging and re-emerging) and man-made and natural disasters Inadequate nationwide infrastructure to prevent public health risks (Road, Latrine coverage, Water supply).</li> </ul>

# 2.3 Stakeholders Analysis

Engaging stakeholders in planning and implementation of the institutes strategic is crucial for effective and sustainable implementation. Thus, in the planning process the institute inviting relevant stakeholder in the process and will engaging in the implementation period.

# 2.3.1 Stakeholders Power /Influence Interest Matrix

The stakeholders are not all equally imperative to implement's programs & projects and achieving its mandates. The Institute has sorted out nineteen potential stakeholders (collaborators, community, customers, and contributors) that have significant roles in their engagements. Analysis has been done on those stakeholders' behaviour's, interest/desire, powers contributions, resistance, and institutional response with their influence level in the implementation of the 10 years SPM-III (Annex 1.1). The listed stakeholders' power is prioritized based on an influence level with the dimension of decision making, resource allocation, re-structuring regarding the institute, and interest level regarding EPHIs output services and product users.

Thus, stakeholders are categorized into four groups based on their influence/power and interest in the institute and what it does, using the power interest grid. 'Top priority stakeholders' are those who have a significant impact on the accomplishment of the institute's strategies. These stakeholders have high influence and high interest in the existence of the institute. The next stakeholders are those having high influence with low interest in the institute strategies implementation. These are categorized under 'Handle with Care listed stakeholders. Hence, these stakeholders require big attention to the institute decision and service, and they are difficult for the institutional survival because of their influences. So, the Institute should carefully include their interest in its strategy's accomplishment. Stakeholders under the 'collaborator category' are those having importance to collaborate in the accomplishment of the institutional mandate for their mutual respect. Stakeholders categorized as 'Need help to participate' are institutional collaborators that have a helpful their involvement for mutual benefits in achieving the institute's strategies.

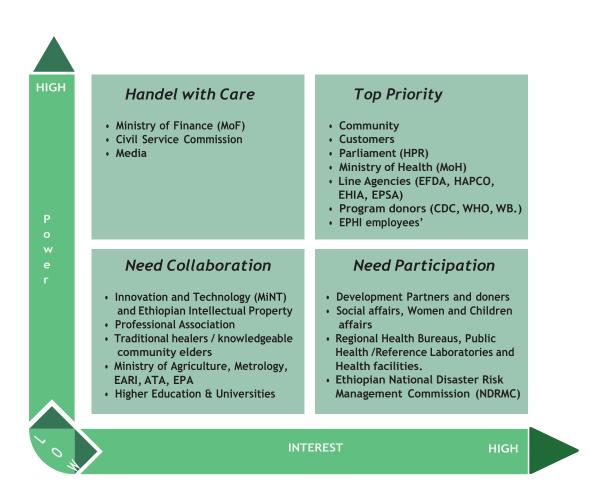


Figure 2.11: Stakeholder's power /influence interest grid

# 2.4 Identified Challenges for priority action

- Shortage in calibrated skilled and experienced human resource and poor benefit Schemes.
- Limited collaboration and partnership efforts,
- Poor resource Mobilization (related to Internal revenue) and utilization
- Lack of effective communication system
- Occurrence of disease outbreaks both emerging and remerging
- Climate change and environmental pollution cause a loss in biodiversity
- Lack of standardization of equipment, structured supply chain system, maintenance mechanisms, independent purchasing system.
- Lack of effective monitoring, evaluation learning and accountability.
- Poor digital health data system

# **CHAPTER THREE**

# 3. MISSION VISION OBJECTIVES AND STRATEGIC DIRECTIONS

# 3.1 Vision

To be a Centre of excellence in public health in Africa

#### 3.1 Mission

To improve the health status of the Ethiopian population through promoting effective public health emergency management; building sustainable and resilient laboratory system; undertaking research on priority public health and nutrition issues; emplacing health data repositories, and health information systems; conducting capacity building and creating enabling environment for best public health interventions.

# 3.2 Core Values

321

- Continuous learning and improvement: EPHI stand for continuous improvement in learning new skills
  and acquiring knowledge for serving the general public with deep-rooted and dynamics knowledge
  and prestige to stretch performance or competence on the achievement.
- **Creativity and innovation:** new ideas, systems, digitalization, and using robust health technology are key and routine businesses to promote and advance necessary institutional transformation as well as improve performances by motivating intrinsically<sup>6</sup>.
- Evidence-based Public Health approach: This value is the central reflection of EPHI for a collaborative, systematic process of connecting data, science, stakeholders, partners, policy makers, effective strategies and combining the best available research evidence, to address community preferences through evidence-based program planning, implementation, response and evaluation in improving public health generally<sup>7</sup>.

<sup>&</sup>lt;sup>6</sup>Locke, R., Castrucci, B. C., Gambatese, M., Sellers, K., & Fraser, M. (2019). Unleashing the Creativity and Innovation of Our Greatest Resource-The Governmental Public Health Workforce. *Journal of public health management and practice: JPHMP*, *25 Suppl 2, Public Health Workforce Interests and Needs Survey 2017*(2 Suppl), S96–S102. https://doi.org/10.1097/PHH.0000000000000973

https://cdn.ymaws.com/www.cste.org/resource/resmgr/CD Toolkit/Chapter 5.pdf

- Human-Centred: EPHI strives to use contemporary human resource development, retention, and skill updating to be in the position of highly skilled professionals in the area of achieving its mandates. This value enables the institute to utilize tailor-made solutions and available research development to address complex public health agenda to enhance performances<sup>8</sup> and it is result-focused rather than process.
- Pro-activeness and Responsiveness: The prediction, action, and learning from research practices public health emergency risks and having resilient laboratory quality system with the highly-competent human resource are the key qualities of EPHI for timely risk mitigation and citizen protection through engaging all relevant stakeholders and adopting to existing and future health needs.
- Professionalism: Ethical choices, values, and professional practices implicit in public health decisions;
   to consider the effect of choices on community stewardship, equity, social justice, and accountability.
- Rule of Law: rule of law is the inherent value of the institute to serve the public at the personal and
  institutional level. Adhering to the rule of law in its holistic practices is the central demonstrator of
  the institute.
- **Transparency and Accountability:** Availability of governing documents and policies relevant to its governance to stakeholders, declaring all reports to citizens, giving an opportunity to claim any reservations on service provision, and taking accountability for any action of the institute is the central motto.

# 3.3 Principles

- Equity: Fairness, indiscrimination of service provision, respect, and care are key components of
  ensuring equity without differences in public health among population groups defined socially,
  economically, demographically, or geographically.
- Participatory: Active involvement and engagement of individuals, communities, strategic partners, and the general public in the design, planning, implementation, and working for mutual results are key actions to ensure participation.

<sup>&</sup>lt;sup>8</sup>Leung, C.L., Naert, M., Andama, B. *et al.* Human-centered design as a guide to intervention planning for non-communicable diseases: the BIGPIC study from Western Kenya. *BMC Health Serv Res* **20**, 415 (2020). https://doi.org/10.1186/s12913-020-05199-1

- **Solidarity:** EPHI works for this principle to nurture a shared vision in the filling, emotion, and work for change with compassion for achieving the institute's strategic mandates. It allows creating synergy with strong solidarity among individuals with a common interest; mutual support within a group.
- **Decentralization:** It is one of the principles of EPHI to ensure shared decision-making and responsibility intended to promote accountability and participation to boost the responsiveness of the public health function to the local demand for services.
- All-hazard approach: Different types of hazards are mostly associated with similar risks to health, which can be effectively and efficiently addressed by designing a system with 'common capacities, supplemented by risk-specific capacities based on multiple hazard principles. EPHI proactively engaged in addressing all health security threats including emerging and re-emerging hazards occurring at all levels (nationally, regionally, and globally) caused by biological, non-biological due to chemical agents or radio-nuclear materials.
- **Timely action: -** response without delay for outbreaks.

# 3.4 Strategic Objectives

Strategic Objectives are courses of action it has a high-level result statement (Impact & Outcome) that indicate visualizing the institute's Vision or show what the institute needs to be achieved, and it will be measured through target stated under performance measurement indicators. The Strategic Objectives during this strategic period are the following:

- **Strategic Objective (SO-1):** Build a Resilient Public Health Emergency Management for Strong National Health Security.
- **Strategic Objective (SO-2):** Enhance Building Sustainable and Resilient Laboratory System and-Quality Laboratory Services
- **Strategic Objective (SO-3):** Enhance Public health research, evidence synthesis, technology transfer and utilization.
- Strategic Objective (SO-4): Improve Health Data Repository, Governance, Analytics, Metrics and Data Use
- Strategic Objective (SO-5): Enhance Public Health Governance System

# **3.5.1** Strategic Objectives Descriptions

Strategic Objective (SO-1): Build a Resilient Public Health Emergency Management for Strong National Health Security.

SR-1: Protected and treated general community from public health risk and emergencies

#### **Description:**

The unified definition of resilience by the UN is "the ability of individuals, households, communities, cities, institutions, systems, and societies to prevent, resist, absorb, adapt, respond and recover positively, efficiently and effectively when faced with a wide range of risks, while maintaining an acceptable level of functioning and without compromising long-term prospects for sustainable development, peace and security, human rights and well-being for all". Therefore, public health emergency management resilience can be defined as the capacity of health actors, institutions, and populations to prepare for and effectively respond to crises; maintain core functions when a crisis hits; and, informed by lessons learned during the crisis, reorganize if conditions require it<sup>10</sup>.

An emergency can be designated as "a type of event or imminent threat that produces or has the potential to produce a range of negative health consequences, and which requires coordinating action, usually urgent and often non-routine" This includes pandemics, epidemics, and disasters (natural and technological), as well as those involving violence and conflict, which can often become protracted. Primary health care has an essential role in preventing, preparing for, responding to, and recovering from any emergency<sup>11</sup>.

Consequently, member states signatory to the IHR (2005) like Ethiopia are required to strengthen the IHR implementations so as to ensure a sustained global and national health security through building a minimum IHR core capacities, and through effective one health coordination and implementation against the emerging and re-emerging pandemic threats within human-animal-environment interfaces including

<sup>&</sup>lt;sup>9</sup>United Nations Chief Executive Board, 2017

<sup>&</sup>lt;sup>10</sup>Kruk et al., 2015 available

the fatal endemic zoonotic diseases, anti-microbial resistance, food safety and chemical, biological and radio-nuclear hazards.

Therefore, Resilient public health emergencies (PHEs) actions relay around the PHEM cycles: readiness & Preparedness, surveillance and detection, Response, Recovery, and transformation: in reality, these PHE cycles may overlap each other and over emergency phases (Pre-emergency, During-emergency, and post-emergency because of public health emergency dynamics behaviour). It requires capacities of public health emergency management resilience cover all phases of public health emergency management.

The cycle of preparedness and readiness include assessment of an institutional capacity (resources) and capabilities (such as training and credentialing) to respond: building and maintaining the necessary capacities and capabilities: testing them in exercises and real events: and reporting on the response in after-action reviews, ensuring that lessons learned are incorporated into EPRP and VRAMS. Create advance mechanism to detect, report, investigate, and trace back outbreaks and expand the laboratory testing capacity and monitoring activities for any public health issues.

Public health risk mitigation and risk aversion are reverting the risk before causing a hazard by implementing tailored risk prevention activities. These activities are simple but which has an essential outcome. It is also a process of system improvement for identified gaps during VRAM conduction. Therefore, it is pivotal to design and implement locally suitable mitigation and risk aversion strategies for public health risks identified for anticipated risks.

The cycle of surveillance and detection aims to strengthen early warning system (event-based or indicator based *i.e.* both integrated disease surveillance and laboratory-based surveillances), and include revising the list of reportable diseases, potential risk screening of travellers, enhance digital information management of multi-hazards (infectious disease outbreaks, biological, chemical, radiological and environmental) and re-defining the digital reporting tool (DHIS-II), Surveillance data analysis and interpretation, rumour collection and verification, Provide feed-back to facilities and regions, finally, risk communication will be held alongside information management.

During-emergency response cycle starts with early detection and activation of EOCs or establishing an incident-management system that has modular, scalable, and flexible teams: establish rapid response team and Deploy to Field (include medical team): preparation of reporting templates & case definitions,

and rapid assessment/investigation of the outbreak, Confirm the outbreak, identify all cases and contacts, detect patterns of epidemic spread, estimate the potential for further spread, maintain essential health services will undertake.

Post-emergency phase there will be a shrink in the whole livelihood means and the health status of the people, to overcome this recovery, rehabilitation and transforming initiatives will commence.

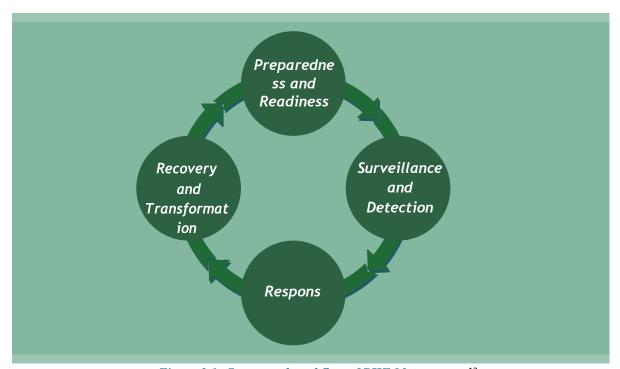


Figure 3.1: Conceptual workflow of PHE Management<sup>12</sup>

This strategic objective incorporates multi-sectoral coordination, and collaboration mechanisms to carry out the following characteristics: all-risk planning (plus hazard-specific planning where necessary): all stakeholder approaches (prepared the resilient communities able to respond to risk at the local level): and a comprehensive approach: includes risk prevention/mitigation, preparedness, detection (when communicable diseases involve), response and recovery. Finally, improving the health security by tackling public health and medical emergencies caused by natural and man-made disasters, conflicts, recurrent and unexpected disease outbreaks, nutritional emergencies road-traffic accidents, flooding, chemical

spills, and new health threats in line with relevant national legal framework and policy guidance to Ensuring health security of the country is the destination of this strategic objective.

Strategic Objective (SO-2): Enhance Building Sustainable and Resilient Laboratory System and-Quality Laboratory Services

#### SR-2: Sustained and resilient laboratory system and services

## Description

Sustainable quality laboratory service is a crucial part of patient care, public health research, technology transfer, and public health emergency management. The health sector has been working towards improving the quality of laboratory services through capacity-building efforts, implementation of quality laboratory management systems, infrastructure development, and enhanced support for accreditation to international standards. While the further expansion of laboratory infrastructures at all tiers of the national laboratory system remains to be one of the priorities of SPM-III, emphasis will also be given to promoting the quality and accessibility of laboratory services through strengthening the supply chain and equipment management systems including the provision of preventive and curative equipment maintenance services, introducing innovative technologies, appropriate deployment of qualified human resource and scaling up the implementation of Laboratory Information System (LIS).

Strategic Objective (SO-3): Enhance Public health research, evidence synthesis, technology transfer and utilization.

SR-3: Availed scientific evidence-based information, evaluated technologies, and food and nutrition product packages

#### **Description:**

The need for research-based knowledge to inform health policy and practice is a critical national public health priority. Knowledge generated through health and nutrition researches have the potential to improve health outcomes, promote service delivery and strengthen health systems functioning. However, there is inconsistency to translate evidence into health policy and practice. The main problems for limited

evidence-informed health policy in Ethiopia are: evidence generation has limitations to address policy demand, existing evidence is not consistently and properly analysed or synthesized for policy purposes. Despite burgeoning interest in this know-do gap, the translation process remains slow, haphazard, and unpredictable, resulting in reduced health gains vis-á-vis societies' investment in research making better choices to come up with effective outcomes among alternatives requires the best available evidence. Therefore, this strategic objective is designed to address these challenges.

Evidence generation pass through many steps, including prioritizing research agendas (i.e. gap identification, formulate scientific procedures (writing research proposals), and mobilize resources), conduct the actual researches or surveillances (data collection, data analysis, and technical report writing), evidence syntheses in the form of the guideline, evidence brief and systematic review, (prepared using different peer-reviewed journal publications or by triangulating different secondary data settings), disseminate the evidence (through stakeholder workshop, scientific newsletters, documentary broadcasting, published in peer-reviewed journals, and books), and finally, translate it to Public policies, programs implementations/initiatives, and knowledge. The evidence generation process seeks highly trained human capital, infrastructure, financial resource, and digital technology to transform the evidence generation. Thus, to enhance this in place new technology products evaluation, processes, applications, materials, or services besides with exploiting the existing system through sharing of skills, knowledge, evaluated technologies, food and nutrition product packages, and promote utilization for end users.

Evidence generated through public health research: communicable and non-communicable diseases including emerging and re-emerging that could support public health emergency preparedness and response, health system, occupational & environmental health, food & nutrition, food safety. Furthermore, evaluation of health and nutrition programs, strategies, policies. and shared to relevant stakeholders to inform policy and program options through Information promotion using communication media. This information will provide the public for proactive prevention of health risks and improve the health status of people.

Technology transfer of food and nutrition products, and laboratory algorithms will be developed evaluated and transferred to potential producers' users in the form of technology evidence briefs. Eventually, the transferred food and nutrition production product packages to the manufacturing firm and products will be assessed and evaluated to ensure the proper benefit to the communities. The figure below 3.1. shows the conceptual workflow of evidence generation.

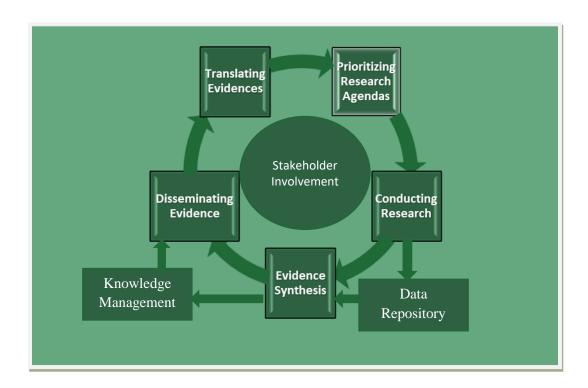


Figure 3.2: Conceptual workflow from research questions initiation and prioritization to evidence translation for Effective Decision-Making<sup>13</sup>

In order to transform Evidence-Informed Decision Making (EIDM) the institute more likely to should hunt identify the gap between policy developers and community practices for final utilizations. In this business process, health knowledge management will be held and participating to influence the potential evidence users through evidence generation in setting research priorities, and insisting on "use evidence" during the health policy design and evidence-informed decision-making is applied. In the transforming evidence generation, synthesis, and technology innovation evaluation, stakeholder involvement is critical to address the important issues that are encountered in delivering evidence-based health care.

<sup>&</sup>lt;sup>13</sup>Motani, P., Van de Walle, A., Aryeetey, R. *et al.* Lessons learned from Evidence-Informed Decision-Making in Nutrition & Health (EVIDENT) in Africa: a project evaluation. *Health Res Policy Sys* **17**, 12 (2019). https://doi.org/10.1186/s12961-019-0413-6

# Strategic Objective (SO-4): Improve Health Data Repository, Governance, Analytics, Metrics and Data Use

SR-4: Improved Health data repository system, governance, metrics, & analytics, and visualized health information

#### Description

The basic functions of this strategic objective are creating and strengthening health data repositories and hubs, data governance, data exchange, data curation and standardization, data interoperability and integration, data security systems, health data analytics/science, modelling and metrics and visualization hubs, and other applications that enhance digital health and health information system strategies of the country. It encompasses mapping relevant data sources, identifying data standards and making them interoperable, establishing and managing data repositories, ensuring data confidentiality and security, putting in place data governance standards and regulations, enhancing standard data exchange, applying and developing robust data analytics tools, techniques, methods and technologies on national priority health issues and facilitating data use as described in figure (3.3). By applying advanced health data analysis and metrics sciences, it intends to discover useful patterns and natural clusters in health data, to build robust models and methods that are capable of demonstrating trends, predicting future events and identifying drivers of health for formulating proper decisions to measure health progress of the country (GTP-III, HSTP-II and SDG indicators), set health priorities, strategies and policies to be taken accordingly.

The health data repository and governance function include archiving all health and health-related countrywide available data with their respective data sources and institutions, data standards and regulations, building state of the art data systems and capacities to support national digital health and health information system strategies. Ultimately this improves data availability, accessibility, interoperability, and reusability of data in the country using digital technologies, dashboards, and visualization tools, to various users and actors including policy and decision makers, researchers, academic and research institutions, donors, implementing partners health care managers, health care providers, public/citizen, clients/patients among many other health sector stakeholders.

This objective supports the health sector's information transformation agenda through transforming health data analytics by developing and applying state-of-the-art data analytic methods, tools, techniques

and technologies. This includes cutting edge statistical, epidemiological and mathematical modelling, metrics sciences, data sciences and techniques including heterogeneous data, big data and integrated data analytics, artificial intelligence, machine learning and data mining for the purpose of public health intelligence, forecasting, projection, tracking, prediction and evaluation to ensure data use for decisionand policy- making at all levels of the health sector. This objective supports EPHI's burden of disease foundation and collaborative efforts to play a leading role in Africa through the application of demographic methods, health metric science, health informatics tools, and other methods. This burden of disease at national, regional, zonal, and district levels is comprehensive and comparable quantification using available and accessible health and health-related data in collaboration with the ministry of health, in-country universities, and research institutes. These efforts are aiming to show health improvements in the country and across regions and cities; to show health inequalities in socio-economic, population, and demography, and access to health care across regions and cities and districts.

Activities in this strategic direction include giving support to regional health bureaus, regional public health institutes, in-country health, and demographic surveillance systems to capture all health and health-related data from multiple sources engages health data actors, ensures data exchange and security, establishes data repositories, following data governance standards and regulations, create automated data systems, provide regular updates, and manage and analyse the data.

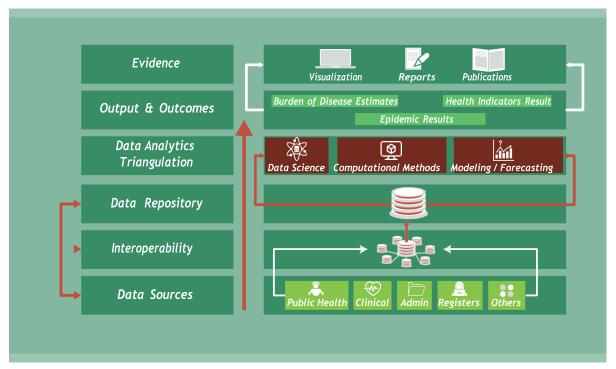


Figure 3.3: Workflow of Data repository, Sharing, and Governance

Strategic Planning & Management (SPM-III) | 2020/21-2029/30

# Strategic Objective (SO-5): Enhance Public Health Governance System

SR-5: Enhanced public health governance system and create enabling environment for best public health interventions

#### Description

Public Health governance system is acquiring sustainable human skills and knowledge, dynamic and robust organizational structures, efficient resource management, and having commitment at all levels in public health settings to ensure improvement in health and other sectors for sustaining and multiplying health gains. This strategic objective is designed to significantly contribute towards the realization of the institute's vision through public health capacity development in an effective and efficient way, creating an enabling environment and engaging relevant stakeholders.

In line with this, the institutional leadership and governance system works on mobilizing adequate resources and utilizing them efficiently, investing in state-of-the-art infrastructures and human resource development, maintaining motivated and skilled human resources, establishing robust information communication technology platforms. In order to achieve this, the leadership emphasizes engaging the community, fostering public-private partnerships, and advocating for raising government public health spending share and the effective use of grant funds.

Furthermore, the leadership plays a crucial role in strengthening national, regional, and international collaboration and partnership with stakeholders and partners who work in public health issues to address the Institute's priorities. It also ensures transparency and accountability through effective, efficient, equitable, accessible, safe, and sustainable service provision in health and nutrition research, public health emergency management, laboratory quality improvement programs and Health Data and Information Sharing for building public trust and satisfying the general public.

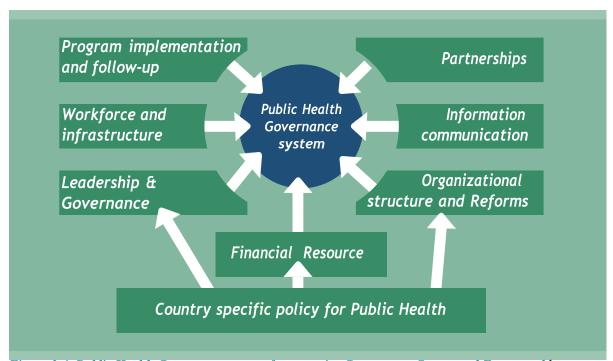


Figure 3.4: Public Health Governance system for proactive Governance Conceptual Framework<sup>1</sup>

These key functions have been demonstrated in the above depicted conceptual framework (figure-3.4), which is adopted from two frameworks: the United Nations Development Program and the Public Health and Health Promotion Capacity at the National and Regional Level<sup>14</sup>. The key functions interconnected in the framework are leadership & governance, organizational structure and reforms, workforce development, which consists of program implementation and follow-up, s, information communication, financial resource, and partnership alongside country specific policy.

These key capacity development functions are categorized into three levels of capacity (UNDP)<sup>15</sup>: the enabling environment (often called system-level capacity), the organizational level capacity, and the individual level capacity. Any effort at assessing capacity and developing capacity-building plans needs to take into account these three levels of capacity to have interrelated perspectives. The eight strategic key functions under Core Public Health Capacity Development are highly interrelated and mutually interdependent that addressing them comprehensively will have a synergetic effect.

Altuttis C.,den Broucke.,S.V., Chiotan, C.,Costongs,C.,Michelsen,K., and Brand,H. (2014). Public Health and Health Promotion Capacity at national and regional level: a review of conceptual frameworks. Journal of Public Health Research
 United Nations Development framework, 2009

# 3.5.2 Strategic Objectives Results

Strategic Planning and Management is a process of getting relevant results effectively and efficiently, actualizing the vision, enjoying the journey, and learning from it. Besides designing the strategic objectives, it is crucial to put the expected results. Therefore, to become a centre of excellence in public health, the following expected results are expected.

- **Strategic result (SR -1):** Protected and treated general community from public health risk and emergencies
- Strategic result (SR -2): sustained and resilient laboratory system and services
- **Strategic result (SR -3):** Availed scientific evidence-based information, evaluated technologies, and food and nutrition product packages
- **Strategic result (SR -4):** Improved Health data repository system, governance, metrics, & analytics, and visualized health information
- **Strategic result (SR-5):** Enhanced public health governance system and create enabling environment for best public health interventions



Figure 3.5: Strategic Objectives Result chain house

# 3.5 Strategic Directions

# Strategic Direction (SD-1): Improve Public Health Preparedness and Readiness

#### Description

Public health preparedness focuses on a full range of prevention, mitigation, and recovery activities, not just those designed to enable responses to events. It encompasses "the range of deliberate, critical tasks and activities necessary to build, sustain, and improve the operational capability - the ability to quickly execute preparedness tasks to prevent, protect against, respond to, and recover from incidents".

Although possessing capabilities requires infrastructure, personnel, plans, and so on, capacity alone does not ensure readiness. PHEP is not a steady-state; it requires continuous improvement, including frequent testing of plans through drills and exercises and the formulation and execution of corrective action plans. It also includes the practice of improving the health and resiliency of communities. Moreover, it requires the development of procedures, policies, protocols, and systems; establishment of mutual aid agreements; provision of training; and conducting exercises.

Thus, this strategic direction is about public health emergency preparedness, risk aversion and minimization and follows a continuous process of action of governance, capacity resource, partnership, and political commitment for public health emergencies. For the purpose of insuring readiness, those capabilities are targeted and incorporated as public health emergency preparedness: Putting in place the necessary logistics and funding; building the essential systems specific to protection, prevention, response, and recovery; equipping public health personnel and respondents with the necessary knowledge and tools, and educating the public on related measures to be taken to prevent and control the event.

#### Major activities

- Identification of existing risk and vulnerabilities of the communities;
- Development of the risk minimization and mmitigation strategies
- Implement tailored risk mitigation activities with community engagement
- Prepare preparedness documents and frameworks

- Establish/strengthen public health emergency management structure at all levels.
- Develop and implement multi-hazard national public health emergency preparedness and response plan based on vulnerability risk assessment.
- Establish Emergency Medical Team (EMT) and Rapid Response Team (RRT) for on-site-emergency response support
- Identify, train, prepare and rooster the surge capacities for supporting the response operation
- Build leadership capacity for national and regional PHEM staff.
- Strengthen domestic public health emergency financing including the contingency funding plan.
- Improve the availability of the necessary logistics (Emergency Supply Chain Management -ESCM)
- Strengthen health facilities and systems readiness for Public Health Emergencies.

#### **Expected Result**

- Identified risk level and vulnerabilities of the community and implemented risk reduction activities
- Developed strategic documents including regulations, policies, and mutual aid agreements.
- Established strong and utilitarian public health emergency structures at all levels.
- Improved leadership skills and capacities of regional and national PHEM staffs
- Established functional multi-sectoral coordination platform at woreda levels.
- Allocated budget and other resources enough for implementation of activities planned in the Emergency Preparedness and Response Plan
- Availed required stock amount of emergency logistics and supplies
- Established a strong emergency supply chain management system across all levels
- Improved readiness of health facilities towards responding to public health emergencies

Strategic Direction (SD-2): Strengthen Surveillance, Early Warning and Information

System Management for diseases and Health Events

#### Description

This strategic direction focuses on activities performed to enhance the timely detection of public health threats and hazards to reduce the impact it poses on the health of the public. Surveillance involves detection, reporting, analysis, interpretation, and use for decision making. In addition to routine disease

and health event surveillance data, other sources of data (metrology data, survey data, etc.) are analysed and used for public health action.

To enhance the detection capacity enhancing/establishing community-based and event-based surveillance systems have paramount importance. On the other hand, scaling up surveillance system through implementing electronic-based and laboratory-based surveillance systems increase efficiency and effectiveness of the system.

## **Major activities**

- Establish/strengthen a real-time and digital surveillance system
- Enhance risk communication and community engagement
- Establish/strengthen/standardize the public health emergency operation center.
- Establish/strengthen/standardize the contact center;
- Establish and Implement a Web-based Early Warning, Alert, and Response System and platforms to support public health emergency early warning.
- Establish/strengthen community-based surveillance and event-based surveillance EBS system
- Strengthen laboratory-based surveillance system
- Establish/strengthen sentinel surveillance system
- Strengthen epidemiological modeling, projection and data interoperability
- Strengthen public health emergency information management system
- Carry out surveillance system evaluation and data quality assurance

#### **Expected Result**

- Established and equipped PHEOC.
- Established and equipped contact center
- Established a Web-based Early Warning, Alert, and Response System
- Enhanced risk communication and community engagement
- Established/strengthened sentinel surveillance system
- The established/strengthened real-time and digital surveillance system
- Established/strengthened community-based surveillance system
- The strengthened laboratory-based surveillance system

- Established/strengthened event-based surveillance system
- Strengthened epidemiological modeling and projection
- Strengthened public health emergency information management system

Strategic Direction (SD-3): Strengthen Prompt Public Health Emergency Response and Recovery

# Description

Upon receipt of an alert /rumour, or detection of a deviation of the disease or condition from the expected trend while performing surveillance data or other sources of data analysis, communicate the respective level immediately for verification. Once verified that the outbreak/public health emergency occurred, response activated immediately by the local health system and support provided by the higher-level health system. Required resources including human resources/experts, medical supplies, finance, and other material resources should be mobilized timely. During the response time, essential health service provision should be maintained.

Public health emergencies can have profound impacts on the livelihoods and health of affected populations. Restoring lifesaving services and assisting communities to cope with former and new health threats is a necessity to mitigate the impacts. The actions in response to public health emergencies were also be reviewed systematically. The documented findings will help to guide future public health emergencies as well as enables recovery in a better way to build a resilient system.

### **Major activities**

- Conduct rapid situational and need assessments;
- Initiate timely and appropriate response measures for emergencies and humanitarian crises
- Undertake the epidemiological, environmental and laboratory investigations
- Activate the incident management system (IMS) and coordinate the emergency response and recovery.
- Establish and functionalize quarantine/isolation/treatment centers
- Ensure provision of essential health service during emergency and humanitarian responses
- Provide timely response to mass causality and enhance the referral system.

- Implement reactive and mass vaccinations
- Ensure the provision of the mental health and psychosocial support (MHPSS)
- Undertake emergency nutrition management.
- Deploy adequate surge to the needy areas to support the response operation.
- Establish and functionalize quarantine/isolation/treatment centers
- Undertake post emergency assessment
- Develop recovery plan and mobilize resources
- Implement post-emergency health system recovery

## **Expected Result**

- Timely response provided to the emergencies, mass causalities and humanitarian crises Functionated emergency operation centers and activate IMs
- Essential service maintained during emergencies and humanitarian crises
- Emergency nutrition implemented
- Health system recovery implemented
- Maintained Morbidity and mortality due to emergencies within the accepted standard
- Established quarantine/isolation/treatment centers
- Strong post-emergency health system recovery

Strategic Direction (SD-4): Enhance Communicable Disease Control at Point of entry and Cross Border collaborations

# Description

Globalization and resultant human mobility have increased in recent years. Human mobility is a complex and dynamic phenomenon that has been attributed to amplifying the spread of communicable diseases and the impact of public health events. The 2014-2016 Ebola virus outbreaks in West Africa, the 2016-2017 Zika virus pandemic, and the current COVID-19 pandemics have demonstrated the contribution of human mobility in increased public health risk and in turn intensified the need for enhancing global health security. Hence, cross-border communicable disease control has become a more prominent phenomenon to strengthen national health security.

Ethiopia shares a large border size with Eritrea, South Sudan, Kenya, and Sudan, Djibouti, and Somalia and Somali land. Besides, Bole international airport (BIA), the hub for more than 127 destinations, is the passage for millions of passengers and cargo a year. In the presence of such intense and complex traffic of passengers and cargo across PoEs, the task of safeguarding public health safety becomes undoubtedly demanding, requiring coordinated efforts of various sectors present at the point of entry (PoE<sup>16</sup>) and beyond cross-border collaboration.

The International Health Regulations 2005 (IHR-2005) aimed to prevent, protect against, control and provide a public health response to the international spread of disease in a way that is commensurate with and restricted to public health risks, and avoid unnecessary interference with international trade and traffic, provides a framework for countries to build capacities to prevent, detect, and respond to public health emergencies. In alignment with this, the Government of Ethiopia enacted proclamation No.1112/2019 to undertake the regulatory activities related to communicable disease PoE.

## **Major activities**

- Designate and build minimum IHR core capacity requirements at PoE
- Strengthen programs for vector control and surveillance systems at the point of entry
- Establish functional cross border collaboration and coordination with neighboring countries
- Define and implement countries' entry and exit health requirement
- Develop and implement public health emergency contingency plan at PoEs.
- Strengthen travelers' health services
- Established quarantine and isolation facilities at PoEs

#### **Expected Result**

- Designated point of entries
- Developed minimum IHR core capacity at PoEs
- Strengthened Vector control and surveillance system at PoEs
- Established functional cross border collaboration and coordination

<sup>&</sup>lt;sup>16</sup> The IHR-2005 defines a point of entry (PoE) as "a passage for international entry or exit of travelers, baggage, cargo, containers, conveyances, goods, postal parcels, and human remains/ash as well as agencies and areas providing services to them on entry or exit." There are three types of PoEs: an international airport, ports, and ground crossings, which are further classified as designated and non-designated. There are three types of point of entries: International airports, ports and ground crossings

- Implemented Public health emergency contingency plan
- Defined and implemented countries' entry and exit health requirement
- Strengthened travelers' health services

Strategic Direction (SD-5): Improve IHR and One Health Coordination and Implementations

# Description

During the past few decades, there is an extraordinary increase in the emergence and re-emergence of new health threats that span human, animal health and the health of the environment. The increased occurrences of emerging and re-emerging public health threats have forced all WHO member states to ensure global health security through the expedited and full implementation of the International Health Regulations (IHR) (2005) via the multi-sectoral and multi-disciplinary strategic and operational one health approach.

The One Health Approach espouses collaboration among sectors and disciplines to deliver optimal health for humans, animals and the environment. The approach has been adopted as the core driver of the IHR (2005) and global Health Security Agenda (GHSA) which seeks to strengthen countries' health systems to prevent, detect and respond to health threats and public health events of national and international concerns

Hence, Ethiopia, as one of the IHR signatory state parties, has shown strong commitment to ensure a sustained global and national health security through building a minimum IHR core capacity, and through effective one health coordination, and implementation of national plans for health security.

#### Major activity

- Perform all IHR communications with WHO and state parties based on IHR (2005) articles including
   Notification, verification, of potential public health events of international importance
- Determine a public health event that may constitute a Public Health Emergency of International Concern (PHEICs) based on the IHR decision instrument.

- Enhance collaboration and assistance with other member states in the provision or facilitation of technical cooperation and logistical support, particularly in the development, strengthening and maintenance of the public health capacities required under the International Health Regulations (2005).
- Organize Inter-country or regional coordination and information exchange fora
- Disseminate health security and events information received from WHO and state parties to the relevant sectors and institutes/agencies and also to sub-national levels
- Receive reports/information from relevant sectors and institutes/agencies responsible for surveillance, POEs and other government departments, and Consolidate input which is necessary for the analysis of national public health events and risks
- Coordinate the IHR Capacities building through developing and implementing the National Action Plan for Health Security (NAPHS)
- Perform the IHR-MEF including SPAR, JEE, AAR and SimEx based on the standard WHO tools.
- Enhance one health multi-sectoral coordination and collaboration between key one health sectors and other stakeholders
- Prepare national one health strategic, operational plans, guidelines, disease control and prevention programs
- Coordinate, lead joint multi-sectoral risk assessment, data and information sharing, outbreak investigation and response, spill-over research and risk communication and advocacy
- Coordinate implementations of Priority one health projects, prevention/control or elimination and eradication program
- Organize international IHR and One health security conferences, Global events, Review meetings and symposium, and prepare related proceedings and bulletins

#### **Expected Result**

- Improved multi-sectoral one health coordination system
- Improved national IHR capacities to prevent, respond and response
- Minimized interference with international traffic/transport and trade
- Improved notification and verification to WHO, and consultation with WHO on appropriate health measures; of public health events occurring within its territory

- Improved prevention and control programs implementations against endemic, emerging and reemerging priority zoonotic diseases
- Reduced burden of priority health security threats (zoonotic diseases, AMR and food safety,)

Strategic Direction (SD-6): Strengthen the Implementation of Laboratory Quality

Management System and Accreditation

# Description

Systematic and coordinated implementation of quality system essentials on laboratory processes and activities across the path of laboratory workflow is key for the provision of quality laboratory services. Implementing all essential elements of laboratory quality management system across all laboratories nationwide through undertaking various initiatives such as the WHO-AFRO Strengthening Laboratory Management Towards Accreditation (SLMTA) and the Stepwise Laboratory Quality Improvement Process Towards Accreditation (SLIPTA) including the provision of intensive pieces of training in basic LQMS(Laboratory Quality Management System) to ensure that accurate, reliable and timely results are always readily available and accessible for proper clinical management of patients, public health interventions and research undertakings. Laboratories are evaluated based on relevant ISO standards after the implementation of LQMS, SLIPTA, and different quality improvement initiatives. Upon LQMS implementation and the emergence of accredited laboratories, customers could be satisfied by the provision of services.

#### Major activities:

- Provide support to implement national and/or international laboratory quality standards
- Provide support for laboratories for the implementation of WHO's Stepwise Laboratory Quality
   Improvement Process Towards Accreditation (SLIPTA) program and other Quality Improvement
   initiatives
- Provide support to implement basic LQMS across the laboratory system
- Measure customers satisfaction level with laboratory services

# **Expected Result:**

- Accredited laboratory services
- Awarded star level in SLIPTA program
- Implemented basic LQMS
- Satisfied customers in laboratory services

Strategic Direction (SD-7): Enhance the Standardization and Expansion of Laboratory
Services

# Description

It describes improving and standardizing the laboratory tests, methods, and technologies across all tiers of the national laboratory system. It also deals with the expansion of laboratory tests for the existing services and the introduction of innovative latest age technologies into the laboratory system. To avail and access laboratory services to all, it works through integration and optimization of laboratory networks for specimen referral and testing services. Furthermore, this strategic direction works for our laboratories to be prepared and respond to public health emergencies.

# **Major activities:**

- Standardize and harmonize testing services provided at the different tiers of the national laboratory system
- Ensure standardization of laboratories commodities
- Introduce new laboratory methods and technologies
- Expand and strengthen laboratory testing capacities
- Strengthen laboratory capability for the detection of emerging/ re-emerging infectious diseases and other hazardous public health concerns.
- Strengthen national laboratory networks and specimen referral linkages

#### **Expected Result**

- Established tier-based laboratory standards and tests
- Laboratory tested services
- Expanded laboratories services

- Introduced new laboratory technologies/methods
- Uninterrupted laboratory services
- Sustained laboratory commodities

# Strategic Direction (SD-8): Strengthen Laboratory Equipment Management System

# Description

This strategic direction intends to manage the system in the technology selection, specification, inspection, site preparation, installation, commissioning, operation, maintenance, calibration, decommissioning, and disposal of laboratory equipment.

# **Major activities**

- Establish a system for laboratory equipment acquisition, inspection, installation, commissioning, decommissioning, and disposal
- Strengthen laboratory equipment data management system
- Strengthen the central and regional laboratory equipment maintenance workshop
- Strengthen system for preventive and curative maintenance of laboratory equipment
- Strengthen system for the provision of validation and calibration of biological safety cabinet, negative pressure, and other laboratory equipment.
- Develop Laboratory equipment management guidelines and manuals
- Establish laboratory equipment calibration center
- Establish national laboratory equipment innovation/ refurbishment center
- Build the capacity of national and regional biomedical engineers and biomedical technicians

# **Expected Results**

- Validated laboratory equipment
- Standardized and harmonized laboratory equipment
- Sustainable laboratory equipment maintenance service
- Well qualified and capacitated biomedical engineer /technicians
- Well managed laboratory equipment data

Standardized and well-organized maintenance workshop at the regional level

Strategic Direction (SD-9): Strengthen Biosafety, Biosecurity and Hazardous Waste Management System

# Description

Biosafety and biosecurity describe the containment principles, technologies, and practices that are implemented to prevent unintentional exposure to pathogens and toxins or their accidental release. Proper implementation of biosafety, biosecurity principles, and waste management practices following international standards are crucial for the well-being of laboratory personnel, patients, the public, and the environment. There are limited biosafety, biosecurity, and waste management implementation initiatives across all health laboratories in Ethiopia.

To improve the biosafety, biosecurity system, and waste management, there should be guidance for evaluation containment, and control of biohazards, categorized as to the degree of risk of infection, good laboratory practices, and safe handling and disposal of hazardous wastes. Besides, there should be a formal regulation governing the registration and certification of health laboratories for the safe storage and disposal of dangerous pathogens and toxins. Thus, systematic and coordinated implementation of Biosafety, biosecurity, and laboratory waste management program and activities across the country is key for the provision of biosafety and biosecurity and hazardous waste management system.

- Strengthen the implementation of institutional biosafety and biosecurity programs
- Strengthen laboratory waste management system
- Develop and implement chemical hygiene plan for health laboratories
- Establish and implement regulatory and legal frameworks of biosafety and biosecurity requirements at facilities
- Strengthen risks management system across the laboratory system
- Develop and implement biosafety and biosecurity guidelines and manuals
- Build human resources capacity on biosafety and biosecurity

- Implemented sustainable biosafety and biosecurity system
- Well functional laboratory waste management system

Strategic Direction (SD-10): Enhance the Implementation of External Quality
Assessment (EQA) Schemes

#### Description

External quality assessment (EQA) is a system for objectively checking the laboratory's performance with an evidence-based comparison of a laboratory testing quality and provides a systematic performance evaluation report as a third party. Organized the coordinated management of EQA schemes execution in different EQA tire system across the country by using various EQA programs through International, national, and Regional EQA and/or Proficiency testing, blind retesting/rechecking, and onsite evaluations which are vital to assure and improve testing laboratories quality service and provide an evidence-based comparison between participating laboratories.

Thus, this strategic direction is prepared to enhance and strengthen national EQA management and production capacity for the ease of accessibility to all laboratories nationwide and to fulfil the need for accreditation requirements.

- Establish a national proficiency testing production center in accordance with ISO 17043 standards
- Strengthen national capacity for the production and management of proficiency testing panels
- Enhance EQA utilization and performance improvement
- Establish and implement national electronic Proficiency Testing (ePT) data management program in accordance with ISO 13528 standards
- Establish Bio bank centers
- Support the implementation and coordination of Regional EQA systems and schemes
- Strengthen the implementation of random blinded rechecking/retesting and onsite evaluation EQA schemes

- Establish Quality Control and Reference material production center and enhance the utilization
- Facilitate and Coordinate all International EQA programs

- Established and Standardized national proficiency testing panels (PT) production and coordination center
- Standardized, secured, and robust national electronic proficiency testing (ePT) data management program
- Bio banks centers established
- Well-coordinated Regional EQA Schemes
- Well functional and coordinated Blinded rechecking/ retesting and onsite evaluation EQA schemes
- Quality Control and Reference material production center established
- Well-coordinated international EQA Schemes
- Well, capacitate and organized EQA Schemes
- Trained professionals on required EQA measures and management system
- Developed EQA guidelines, protocols, and Training material

Strategic Direction (SD-11): Strengthen the Implementation of Laboratory Information Management System (LIMS).

#### Description

Robust Laboratory Information System (LIS) is key for effective management of information and data to improve work processes, traceability, turn-around time, data security, and accountability in health laboratories. Proper collection, storing, analysing, and transferring of health laboratory data is a vital component of laboratory programs and is a valuable source of information for surveillance, M&E activities, and continuous laboratory quality improvement undertakings. LIS is an essential tool to manage the flow of information between health care providers, patients, and laboratories and should be designed to optimize not only laboratory operations but also clinical services.

- Scale up the implementation of LIS and data management system
- Standardize paper-based LIS data capturing, storage, retrieval, analysis, and reporting at all levels of the lab system.
- Implement technologies for real-time communication information/data
- Develop a protocol to ensure interoperability between electronics systems used across HMIS
- Develop and implement device-agnostic/independent connectivity solutions for point-of-care diagnostic machines

- Complete laboratory workflow automated in both regional labs, hospitals, and health centers
- Availability of real-time data for decision making, mentorship, technical support, and maintenance
- LIS system well integrated with HIS, EMR or another point of service applications
- Single point of access for laboratory test results
- Local or institutional capacity to develop and implement a laboratory information system

Strategic Direction (SD-12): Advance Evidence Synthesis and Knowledge Translation for Program Implementations, Strategies, and Policies.

# Description

This strategic direction focuses on the identification of the national health priorities, the generation and synthesis of demand-driven high-quality evidence, the use of evidence to make informed decisions, the promotion of a culture of evidence-based decision-making and practice and the analysis of the health policies. At the national level, the priorities public health research agenda will be developed with stakeholders through analysis of gaps and developing strategies and roadmaps. It aims at improving evidence synthesis and policy analysis through the application of systematic reviews and other rigorous scientific methodologies using various data sources that are archived NDMC as well as generated evidence from other EPHI research directorates and to standardize the process and conduct of prioritizing health problems, applying rigorous scientific methods for evidence synthesis, communicating synthesized evidence to various stakeholders through existing media outlets and scientific communication channels, and tracking and evaluating evidence usage for policy framework and improved health practice in the country.

Strengthening evidence synthesis is crucial to create 'fit for purpose' synthesized research evidence, disseminating them effectively through appropriate channels for a range of target audiences, and providing resources and tools to support the implementation of findings is crucial. Activities under this strategic direction focus on knowledge translation and technology transfer during all stages of evidence synthesis, actively involving key stakeholders (stakeholder engagement). This stage includes topic and question selection, design, execution, interpretation, and dissemination of the product. It focuses on sustainability to ensure that evidence-informed decision-making is embedded in practice and maintained over the long term.

The generated evidence-based information consists of systematically reviewed, in-depth analysed and translated information on diseases epidemiology, prevention, control, treatment and diagnosis of key communicable and non-communicable diseases, nutrition issues, and health system for appropriate use by the end-users which will be delivered and utilized by decision-makers and other stakeholders for evidence-based decision making.

# **Major Activities**

- Execute and update evidence and knowledge translation guideline
- Conduct national health technology need assessment
- Initiate and prioritize public health researches
- Develop roadmap for public health researches
- Prepare a database (registry) of cost effectiveness analysis studies
- Conduct evidence synthesis on different public health research questions
- Conduct evidence dissemination, scientific workshop, and congress, promotion for end-users, and translation to action, through different media outlets and others
- Build capacity for the utilization of evidence informed health policy and practices
- Conduct monitoring and evaluations research on health and nutrition programs, strategies, and policies.
- Track, verify, and measure the use of evidence for decision

## **Expected Result**

Identified public health research questions

- Synthesized evidence (Evidence briefs, Issue brief, Policy briefs, Rapid evidence, Rapid review, Scoping review, Stakeholder dialogue based on synthesized evidence, Health Technology Assessment report/HTA, In-depth analysis, Systematic review, Meta-analysis).
- Evaluated programs, strategies, and policies.
- Held scientific workshop and congress
- Disseminated evidence in the form of technical reports
- Scientific newsletter and magazines
- Published articles, books, scientific bulletin, proceedings
- Broadcasted evidences of research/scientific programs/results
- Utilized evidence-informed decisions and practices
- Produced CEA registry for use in African countries
- Media briefing
- Introduction of new health programs and scaling up of existing preprograms
- Change in strategy and Policy

Strategic Direction (SD-13): Enhance Communicable and Non-Communicable Diseases', Environmental and Occupational Health Researches.

#### Description

Communicable and non-communicable diseases researches will be conducted on priority health issues for evidence-based information generation, translation, and utilization for policies, programs, public education. The aim of this strategic direction is areas to generate standardized information on the public health importance of communicable and non-communicable diseases and their determinants, epidemiology, biomedical, behavioural, anthropology, socio-cultural, and aetiology. This strategic direction also addresses the survey and surveillance of the prevention, treatment aspects of the diseases. It also includes emerging and re-emerging infectious diseases. The research findings will be disseminated to promote knowledge and inform the customers/stakeholders for decision making.

# **Major Activities:**

- Conduct research on communicable diseases (Viral, Bacterial, Parasitic, rickettsia, and fungal) of national priorities

- Conduct research non-communicable diseases (cancer, hypertension, diabetics, cardiovascular, etc) of national priorities,
- conduct Genomic surveillance and molecular epidemiology for detection and characterization of diseases
- Conduct research on environmental and occupational health
- Conduct research on WASH
- Conduct research on behavioral and social risk factors
- Conduct research on traffic and other injuries and multi-hazard risk factors
- Conduct research on animal, human, and environmental health interface (One Health approach) at population and community level

- Technical reports produced
- Published articles in peer-reviewed journals
- Disseminated evidences in scientific forum and proceeding
- Published Book(s) and Book Chapters
- Established health and demographic surveillance sites
- Procedures (SOP) and Guidelines

Strategic Direction (SD-14): Strengthen Research on Nutrition, Food System, and Food Safety

## Description

Nutrition is a critical part of health status development. Better nutrition is related to improved infant health status, child and maternal health, stronger immune systems, safer pregnancy and childbirth, lower risk of non-communicable diseases (such as diabetes and cardiovascular disease), and longevity. Malnutrition, in every form, presents significant threats to human health. Malnutrition such as hunger, stunting, wasting, micronutrient deficiencies, overweight and/or obesity as well as resulting diet-related, non-communicable diseases (NCDs) are major public health problems in many low- and middle-income Countries. While the causes of malnutrition around the world are complex, unhealthy diets remain one of

the main contributors to the global burden of disease. Unhealthy diets were identified as the second-leading risk factor for deaths and disability-adjusted life-years globally.

There is an increasing need to seek an environmentally sustainable food system in light of climate change. The global food system faces several challenges and encompasses much more than what people have access to and choose to eat. It contributes about 30% of all greenhouse gas emissions, including 44% of methane, significantly contributing to climate change.

Ethiopia has one of the highest rates of malnutrition in Sub-Saharan Africa and faces acute and chronic malnutrition and micronutrient deficiencies as well as diet related NCD. The strategic direction emphasized on the food and nutritional, food system and food safety through conducting surveys and surveillance, as well as conducting researches on food system, and diet-related non communicable disease. The strategic direction will also address researches on nutrition sensitive and specific implementation, food technology and bioavailability of nutrients, food fortification, micronutrients deficiencies, and food composition tables updating. In addition to these studies, impact of nutrition program on nutritional status such as micronutrient (including zinc, iodine and vitamin A) chronic under nutrition, dietary consumption. Furthermore, food-based dietary guideline will be developed for different population groups.

- Conduct research on micronutrient status of Ethiopian population.
- Conduct research on food consumption or nutrient intake of Ethiopian population.
- Conduct baseline, midterm and end-term evaluation for National food and nutrition strategy.
- Conduct baseline, midterm and end-term evaluation for Ethiopian food system program.
- Conduct research on diet-related non-communicable diseases.
- Evaluate the implementation of nutrition sensitive interventions.
- Establish the food adulation and food borne illness survey and surveillance in Ethiopia.
- Conduct research on mycotoxins: aflatoxins, citrinin, fumonisins, ochratoxin A, patulin, trichothecenes, zearalenone, and ergot alkaloids.
- Conduct food safety risk hazard assessment.
- Assess the implementation of HACP in the food Industries.

- Conduct research on the implementation of mandatory food fortification and double salt fortification in Ethiopia.
- Updating of the Ethiopian food composition tables and develops nutrients profiling on common commonly consumed.
- Develop and update food-based dietary guidelines for different population groups.
- Conduct research on food system components.
- Conduct research on food science and food technology.
- Develop complementary and supplementary food formulation package.
- Conduct a study on under-utilized and Indigenous foods.
- Conduct research on food anthropology among different ethnic groups.
- Conduct research on emergency nutrition that will support the preparedness as well as response and recovery.

- Technical reports, policy briefs, evidence briefs
- Published articles in peer-reviewed journals
- Disseminated evidences in scientific forum and proceeding
- Published Book(s) and Book Chapters
- Guidelines and SOPs
- Manuals and Bulletin
- broadcasted nutrition programs

# Strategic Direction (SD-15): Strengthen Health System Research

#### Description

Health system research means a problem solving study undertaken on health service delivery, medical equipment and drug supply, human resource for health, health care finance and stewardship, health information and management system and health sector leadership and governance, community System Strengthening for service delivery, coverage, service readiness, economic burden of diseases, financial risk protection improvement, health programs interventions economic evaluations, the external health determinants and ensuring access to health care for all.

This strategic direction also addresses sexual and reproductive health, health quality, health equity, programs implementation effectiveness and efficiency, health and demographic surveillance system, and developing sample-based population surveillance registration system. This strategic direction also encompasses research on service/resource availability, service readiness, knowledge/behaviour of people, response effectiveness/efficiency, economic burden for emerging and re-emerging diseases. Research findings will be disseminated to promote knowledge and communicate to stakeholders/public for decision making and utilization.

#### **Major Activities**

- Conduct research on health care services delivery
- Conduct research on human resource for health
- Conduct research on health information system
- Conduct research on pharmaceutical products and technologies availability, access, quality, and utilization
- Conduct research on health care financing and economic evaluation
- Conduct research on health leadership and governance/stewardship
- Conduct research on reproductive, adolescent, and community health issues
- Conduct research on health quality, health equity, programs implementation effectiveness and efficiency
- Conduct Health and demographic surveillance system
- Develop sample-based population surveillance registration system
- Conduct research on service/resource availability and service readiness for preventing and responding emerging and re-emerging diseases
- Conduct research on knowledge/behavior of people, response effectiveness/efficiency, economic burden in preventing and responding emerging and re-emerging diseases
- Conducting disease specific service delivery and population wide Burdon of diseases

#### **Expected Results**

- Technical reports, research brief, policy briefs, evidence briefs
- Publications in peer-reviewed journals
- Dissemination of evidence in scientific forum and proceedings

- Guidelines and Manuals
- Bulletin,
- Book(s), book chapter (s)
- Factsheets

Strategic Direction (SD-16): Improve Health and Nutrition Technologies' Evaluations, and Food/Nutrition Product Packages Development &Transfer

#### Description

Health and nutrition technology transfer means the process of sharing of skills, knowledge, technologies, methods of manufacturing samples and facilities among industries for ensuring scientific and technological developments and access to a wider range of users for exploiting the technology into new products, processes, applications, materials or services. This includes imported health and nutrition technologies adoption and adaptation evaluations besides developing food and nutrition technologies from indigenous knowledge and practices through research and development. Developed food and nutrition technologies will be transferred to industry for multiplication.

Health and Nutrition Technology evaluation means undertake evaluation and validation studies on the use and quality of new and advanced laboratory methods, technologies, instruments and laboratory commodities; establish algorithm for use, carry out, coordinate and follow up on adaptation and scale-up activities. Imported diagnostic kit technologies adoption and evaluation, Food and nutrition production packages will be evaluated, scaled up, and transferred to end users. The food and nutrition products, research laboratory diagnostic kits, will be evaluated and disseminated to end-users. Furthermore, improved health and nutrition technologies production packages and products, diagnostic kits will be assessed and evaluated to ensure the proper utilization by the stakeholders.

- Evaluate/adapt/adopt new health and nutritional technologies for utilization
- Assessment, evaluation, and validation of diagnostics and health technologies
- Develop food and nutrition products and production packages.
- Innovations on food and nutrition technologies

- Promote and transfer developed food and nutrition packages to potential producers

#### **Expected Result**

- Received patent and royalty certificate
- Developed food and nutrition production packages
- Transferred food and nutrition Production Package
- Evaluated health/nutrition diagnostics and technologies
- Utilized health/nutrition diagnostics and technologies
- Utilized food/nutrition product packages

Strategic Direction (SD-17): Enhance National Health Data Repository, Data Security Systems and Strong Data Governance Systems and Maintain Database Interoperability

#### **Description:**

This strategic direction aims to build and strengthen health and health-related national data repository with strong human resource capacity, infrastructure and technological requirements that include implementing full security and backup systems which in turn enables to maintain both physical and cyber security challenges. This strategic direction aims to build the data repository with two-factor authentication including a data mart that has high storage for health and health-related data, and implement a data warehouse with a data quality monitoring system.

There is a need to ensure data governance through standards and regulations to enhance open data systems and open data access. This needs to develop and execute data policies and regulations such as, data access and sharing policy through well-developed systems, endorsing data regulations and procedures. There is also a need to improve health data quality and integrity using state-of-the-art applications to automate data systems and provide regular updates. This includes developing data quality assessment methods to enhance data quality assurance procedures and techniques to address data quality problems. Furthermore, it supports the national data-quality governing body (i.e., this strategic direction is to define data governance and structural arrangements such as the council, steering

committee, advisory groups, or technical working groups) to function through an established standardized process engaging health data actors.

In the interoperability, it is to define data architecture and minimum standards to clarify the mapping and archiving process of both institutional and population-based data sources, arranged and interconnected with defined criteria or digital standards to ensure FAIR (Findable, Accessible, Interoperable and Reusable) principles. It needs setting standards for identifying best fit data exchange applications and interoperability bus. These needs developing data exchange standards, guidelines and regulations for interoperability of the data, data exchange between sources, data storage and analysis, and data security. The standards to be developed may include but not limited to 1) development and execution of terminology/vocabulary to address the ability to represent concepts in an unambiguous manner between a sender and receiver 2) define data content standards, data system standards, data transport standards, data privacy, and security standards 3) Develop and execute data and related policy, proclamation, regulations, directives and guidelines, frameworks, standard operating procedures (SOPs).

Lastly, there are a need to improve data use culture through promotion and advocacy and incentives, "data campaigns, and assigning national data day/weeks", developing data use strategy with defined monitoring schemes and evidence quality standardization procedures. Furthermore, organizing national workshops and other initiatives to disseminate evidence for wider use.

- Create a national and continental health data hub/data repository with data backup and recovery
- Enhance advanced data infrastructure and data security systems (Standard data warehouse/ ICT infrastructure development and building standard data security, backup, and recovery system)
- Map and archive of prospective & retrospective data at national & sub-national level that includes mapping all potential data sources, establishing communication, follow-up, creating sustainable systems, and using secured electronic data-sharing platforms.
- Digitalize scientific documents and records at country level
- Develop metadata for archived datasets, catalog and index health and health-related data using standard systems on repository and tracking systems to enhance the visibility and seamless sharing of data to users at nationwide and globally.
- Digitized /automated of data systems and regular update with data dashboards

- Ensure data governance according to standards (data sharing protocols/ regulation) to enhance data sharing and use using FAIR principles.
- Enhance open data system and open data access to advance open research landscape, improved research integrity, innovation, and discovery.
- Implement the national health data access and sharing guideline at different levels across the country
- Make health information systems interoperable and interconnected with interoperability architecture within EPHI and across the country.
- Develop real-time case-based surveillance system and health information system interoperability layer
- Provide technical support, Capacity building and technology transfer among different data actors
- Promote and advocate data use culture
- Enhance data quality using standards, frameworks and tools

- Enhanced and advanced data infrastructure and data security systems at data repository and governance unit
- Big and multiple data volume archived at the national warehouse and increased data use culture
- Improved data quality
- Improved and standardized automated data systems, data collection platforms and databases.
- Improved digitized documentation, Increased number of digitized documents and improved habit of using this digitized document for decision making and research
- improved data sharing and use culture
- Enhanced open data system and open data access
- Enhanced interoperable and interconnected data systems
- Enhanced and developed the metadata for archived data sets, catalog and index health and healthrelated data using standard systems on research tracking database management system.
- Advanced data collection tools for different data actors.

# Strategic Direction (SD-18): Transform Public Health Data Science Computational Methods, Statistical and Mathematical Modelling and Visualization Techniques

#### Description

This strategic direction is designed to transform health data analytics and result presentations, using cutting-edge techniques, methods, tools and applications that blend mathematical, computational and rigorous statistical theories and techniques to advance health data analytics, modelling, forecasting, integrated analysis, heterogeneous analysis, geospatial analysis, bioinformatics pipelines, decision science and priority setting, and policy and socio-economic analysis. This is crucial because traditional study design and analytical approaches are inadequate to address evidence demands on complex health problems and tackle technical challenges in processing the unprecedented volume of large and unstructured health-related datasets. This needs wrangling, scraping, creating, and managing large health-related datasets; applying advanced statistical, mathematical and computational methods to draw conclusions from data. This strictly requires the utilization and the application of data science methods to reveal features of large and complex health data; developing and advancing statistical and mathematical theories behind common data science methods; summarizing, visualizing, and interpreting data; and finally, effectively and timely communication and disseminate the results.

There is a need for providing innovative and robust computational and visualization approaches for high-dimensional health data, while bringing novel statistical, mathematical and data science methods that can improve inference about the health data, at the same time developing new ideas that can lessen bias and reduce variance in a particular area. This needs to identify, design, develop and execute several analytical platforms that fit multiple data sources. These platforms must be enabled with data visualization modules that provide an accessible way to see and understand trends, outliers, and patterns in health data. This is a crucial step for making data-driven solutions. This requires the creation of a web-based platform that is very interactive with enormous visualization galleries; simple to use and openly accessible; useful in quantifying and presenting health loss from different diseases, injuries and risk factors; helpful in assisting policymakers and in general health workers to understand the true nature of this country's health care challenges; useful in rapidly characterizing, identifying and estimating infectious disease parameters and predicting the outcomes.

There is a constant increment in both collected and stored health-related data. These data are becoming huge in volume, fast in velocity and highly varied in type and formats. There are also incredible changes and improvements in technologies and methods used in processing, analysing, and visualizing the data at hand. Data are central to our ability to improve health, from delivering care to conducting health research that range from national health systems, surveillance, surveys, clinical, molecular and genetic from advanced sequencing technologies as well as data from other sectors including meteorology, vital registration, geo-information, economics and finance. As data are becoming deeper and richer with new sources of data, generated using new technologies and sensors, our ability to harness and leverage useful knowledge from these data are critical to accelerating discoveries and innovations that can impact public health. This requires building data science and analytic capacities on machine learning/ artificial intelligence, big data analytics, data mining and mathematical modelling through short-term modelling and data science exercise, training, fellowship and internship.

- Apply data science, Machine Learning (ML)/Artificial Intelligence (AI), big data analytics for health to foster and enrich public health intelligence
- Apply bioinformatics pipelines for emerging and re-emerging disease intelligence
- Advance health data analytics, modeling, forecasting, integrated analysis, heterogeneous and geospatial analysis through development and application of advanced statistical and mathematical methods
- Maximize the use and utilization of health and health-related datasets through the generation of extensive data quality assessment reports and guidelines for applying advanced health data analytics methods.
- Develop and maintain national health data analytics and visualization hub
- Develop a national health data catalog
- Develop Python package for Ethiopia health system (PyEhealth Package)
- Develop national health Geo-portal
- Produce modeling outputs to support Establish and Implement a Web-based Early Warning, Alert and
   Response System and platforms to support public health emergency early warning, prevention,
   detection, preparedness, response, and recovery to emergencies and outbreaks.
- Support the automation and digitization work of the center, institute, and health sector at large.

- Build data science capacity: short-term training, fellowship and internship programs by developing training manuals and curriculums on basics and practical aspects of health data science, and establishing highly equipped data science laboratory.
- Modernize and standardize the data management of the center through establishing a data disaster recovery site.
- Increase the unit's bio (statistical), mathematical modeling, and data science utilization capacities
- Provide a scientific platform for advocating scientific methodologies, and developed platforms
- Apply geospatial data analysis methods and technologies for systematic management of geospatial data for geo-health information system
- Strengthen collaboration and engagement in data analytics and modeling.

- Developed and maintained platforms that are simple, easily and openly accessible, and interactive; useful in quantifying and presenting health loss from different diseases, injuries and risk factors; helpful in assisting decision makers, policymakers, researchers, healthcare workers and the general public to understand the true nature of this country's health care challenges and progresses.
- Developed and maintained a system for providing a comprehensive catalog of health and health-related raw and analyzed datasets.
- Developed and maintained platforms, systems, visualization dashboards, portals, and enhanced data collection toolkits and/or systems for advancing the center, the institute, and the healthcare system of the country towards the digitization era.
- Deployed and utilized python package libraries to provide easy access to different data analytic and machine-learning techniques, help public health and medical researchers to synthesize, and utilize evidence generation methods using standard data science procedure.
- Advanced, operationalized and fully functional early warning alert and response models and platforms, and enabled sentinel sites for rapid clinical and environmental data capture.
- Developed and maintained integrated health geo-portals
- Developed advanced health data analytics methods, models, forecast techniques, integrated and heterogeneous data analysis methods.
- Generated and disseminated quality assessment reports ad guidelines for improving the utilization of local health data sources.

- Identified, developed, and executed data science concepts using Machine Learning (ML)/Artificial
   Intelligent (AI)/Data Mining/Big Data Analytics for real-time disease modeling, SDG, HSTP, and GTP indicators tracking, and for predictive analysis for national and continental health data.
- Developed, reviewed, and accredited face-to-face and online course materials for basics and advanced health data science, proper health data management, Geo-spatial data analysis, climate data analysis for early warning, alert and response, and technical training providing guidance for using developed platforms and systems in form short-term training sessions.
- Trained individuals on face-to-face and online sessions for basics and advanced health data science, proper health data management, Geo-spatial data analysis, and climate data analysis for early warning, alert and response, and technical training providing guidance for using developed platforms and systems in the form of short-term training sessions.
- Generated and shared maps that show spatial distribution Burden of Disease, risk factors, and etc., based on different spatial scales (admin boundaries).
- Developed and communicated platforms and/or systems, models, data science techniques, reports, System Requirement Specifications (SRSs), guidelines and documentations, methodological papers, manuscripts, health atlas, and evidence/policy briefs.
- Established collaborations and partnerships.

Strategic Direction (SD-19): Strengthen National, Sub-National and Local Burden of Diseases Estimates Using Health Metrics Measurements and Sciences

#### **Description:**

This strategic direction is to strengthen EPHI's burden of disease foundation and collaborative efforts to play leading role in Africa. Ethiopian Public Health Institute has established a comprehensive and comparable national and subnational burden of disease quantification efforts using available and accessible health and health related data in collaboration with the Global Burden of Disease (GBD) study at Institute for Health Metrics and Evaluation (IHME) of the University of Washington, Global Health Estimate of World Health Organization (WHO), Ministry of Health, in-country universities and research institutes, and burden of disease collaborator researchers. These efforts are aiming to show health improvements in the country and across regions, cities and lower administrative units; to show health

inequalities in socio-economic, population and demography, and access to health care across regions, cities and lower administrative units to help utilization of our limited resources efficiently in priority areas.

Burden of disease estimates have been instrumental to revise Essential Health Service Package, to develop NCD strategies and interventions, to monitor and evaluate HSTP II with its M&E framework and indicators, to evaluate health progress in the country, to ban all advertising of alcoholic drinks and forbade smoking near public places, to introduce a car-free day in major Ethiopian cities. Currently, disease burden quantifies more than 369 specific diseases and conditions, and more than 87 health risk factors both at national and sub-national levels for Ethiopia from 1990 to 2019, using more than 1,057 distinct data sources that include census, demographic surveillance, household surveys, diseases registry, health service utilization, disease notification, and other data sources.

The burden of disease, injury, and risk factor quantification provides estimates on life expectancy, health adjusted life expectancy, fertility, socio-demographic index (composite indicator consists of income, education, and fertility). It also quantifies all-cause and specific causes of death, incidence, and prevalence of diseases, Years of Life Lost (YLL), Years Lived with Disabilities (YLD), Disability-Adjusted Life Years (DALYs) by cause, age, sex and years, and health risk factors' prevalence attributable health loss, life expectancy gains through decomposition methods.

- Develop and customize innovative burden of disease theories and concepts, methods, and techniques
- Develop and execute national and sub-national burden of disease implementation working guidelines
- Provide national, sub-national, and local burden of disease and risk factor estimates
- Provide burden of disease estimates for national and sub-national SDG and HSTP indicators
- Produce annual national and sub-national health atlas, epidemiological disease profiles
- Provide strategic support to MOH and partners on the burden of disease issues.
- Provide support to in-country universities, Regional Health Bureaus, regional public Health Institutes, and regional public health laboratories on the burden of disease-related issues
- Strengthen national and international burden of disease collaboration
- Serve as sub-Saharan Africa burden of disease regional hub in collaboration with Africa CDC, National Public Health Institutes in Africa, IHME, WHO, and others
- Develop manuscripts and evidence briefs using GBD and other national data sources

- Provide updated annual burden of disease estimates for National Health Account and National Drug and Logistic data triangulation
- Triangulate and synthesize national burden of disease estimates with UN, World Bank, and other estimate sources and national research outputs
- Develop national, regional, zonal and woreda health atlas

- Customized innovative burden of disease theories, concepts, and methods developed
- National and sub-national burden of disease implementation working guideline/protocol developed and executed
- Estimated and provided annual national, sub-national and local burden of disease, and risk factor
- Produced annual national and subnational health atlas
- Developed Epidemiological disease profiles
- Produced burden of disease scientific manuscripts, and technical reports on priority health issues
- Established burden of disease collaboration within EPHI and partners
- Strengthened skill and knowledge transition focusing on the burden of disease methods, techniques,
   and estimates
- Triangulated and synthesized national burden of disease estimates with other data sources
- Became sub-Saharan Africa burden of disease regional hub

Strategic Direction (SD-20): Improve Resource Mobilization, Utilization, and Program Follow-Up

#### Description

Resource mobilization, utilization, and program follow-up are the major focus of leadership and management in generating adequate resources from domestic and international sources, efficient utilization of resources, and program follow-up. To achieve these; (i) developing financial resource mobilization strategy with gap identification and resource mapping for community engagement, fostering public-private partnership, advocacy on raising government public health spending share and enhancing international partnership;(ii) developing resource management action plan, timely tracking, effective follow-up, proper documentation, inspections and ensuring proper utilization.

Strengthening grant management system, conduct periodic fund liquidation, supportive supervisions and continuous feedback activities are key actions required. Create efficient procurement and logistics management system for proper and emplace tracking mechanism for efficient financial utilization, and develop internal procurement and logistics management guideline to manage public health emergency, and (iii) Strengthening program/project monitoring is to make continuous tracking of effective implementation of planned activities, it includes the development of long term plans, preparation of the annual operational plan, quarterly monitoring of program/ projects, conducting supportive supervision, making annual review meetings and follow up of scientific and ethical compliance of research projects and conducting midterm and end-term evaluations

# **Major Activities**

- Develop institutional strategies/plan and conduct M&E activities
- Create community engagement platform, fostering public-private partnership and advocacy on raising government public health spending share.
- Develop large-scale projects for better project management and effective public health outcomes
   /synergetic effect.
- Develop financial resource mobilization strategic documents to address identified gaps from resource mapping exercises.
- Create efficient procurement and logistics management system for proper and efficient resource utilization
- Develop special procurement and logistics management guidelines to manage public health emergencies.
- Conduct mid-term and end-term evaluations of the Strategic Plan Management (SPM-III) implementation.

#### **Expected Result**

77

- Increased government public health spending share
- Developed large-scale projects
- Mobilized adequate financial resources and effective utilization
- Established efficient procurement and logistics management system
- Regular monitoring and periodic evaluations conducted

- Developed strategic plan Developed annual operational plan

- Reviewed research proposals

Strategic Direction (SD-21): Improve Institutional Capacity Development

Description

Developing the capacity of the Institute mainly focuses on the three main activities: workforce development, construction of state-of-the-art infrastructure (Laboratories, Warehouses, ICT, Emergency

Operation Centers (EOC), Point of Entry (POE) facilities, and admin complex), communication and

organizational structure.

The leadership and management plan to pledge significant investment for developing the capacity of the

institute through high-tch laboratories, advanced ICT and communication platforms, competent expertise

with robust organizational structure to realize its mission by creating an enabling environment in quality

laboratory management systems, public health emergency management system, health and nutrition

researches, and health data governance and information sharing.

**Major Activities** 

1. Construction of state-of-the-art facilities

- Construct National BSL-3 and regional BSL-2 laboratories, EOC and POE facilities, and multi-purpose

complex (admin, PT panela, Bio bank and modern warehouse)

Strengthen ICT infrastructure with networking to explore new ways to innovate across the nation

- Digitalize EPHI's operational activities with the latest technology.

2. Strengthen public health workforce capacity

- Develop HR strategy and apply for continuous HR competency enhancement

- Emplace pertinent organizational structure that accommodates contemporary HR management

Conduct Continuous Professional Development (CPD) and need-based training

- Strengthen field epidemiology training program

Provide short and long-term training for internal human resource

- Strengthen standardized modular short-term training for the external health workforce
- Establish and run an e-learning training system.

# 3. Strengthen information communication

- Develop information and communication strategy
- Strengthen the communication system using electronic media and communication platforms
- Provide public health information to the general public through different channels (broadcasted documentaries)
- Conduct advocacy works and makes EPHI's activities visible to the public (website and social media updates)

#### **Expected Result**

- Enhanced workforce (internal and external) capacity
- Constructed state of the art facilities
- Public health information reached the general public timely

Strategic Direction (SD-22): Ensure Institutional Accountability, Transparency, and Good Governance

#### Description

The leadership works to ensure institutional accountability, transparency, an ethical and public-focused working environment, and good governance. It ensures compliance through citizen charter and development of internal good governance and accountability policies/ guidelines for effective, equitable, accessible, safe, and sustainable public health programs which enable to build public trust and assure public satisfaction. It also works to address special interested groups including youth, women, people with disability, etc in all its policies and strategies to ensure inclusiveness.

# **Major Activities**

- Develop and adhere to citizen charter to ensure transparency, accountability, ethical and public focused working environment

- Develop internal policies/ guidelines to ensure compliance to build public trust and assure public satisfaction
- Mainstream the interests of youth, women, and people with disability into all program implementations

- Internal guidelines, policies, and strategies applied to ensure public trust and satisfaction
- mainstreamed special interest of youth, women, and people with disability
- Implemented reforms and good governance initiatives

Strategic Direction (SD-23): Strengthen Coordination, Collaboration, and Partnership

# Description

The main objective of strengthening coordination, collaboration, and partnership is to create strong allies with national, regional, and international partners and stakeholders to meet the Institute's mission and objectives. It envisages tapping the global development goals that are relevant to the health agenda. To this end, the institute focuses on the following key activities such as identifying key partners/stakeholders, preparing the directory, developing strategy, and establishing/ maintaining a partnership.

The leadership works on health diplomacy to foster its longstanding bilateral and multilateral partnerships and engage international and public-private partnerships. EPHI also gives emphasis on the coordination of its mandated thematic areas of national public health research, National Health data and information sharing public health emergency management, and laboratory quality management and one health coordination platforms. Different technical working groups, forums and the internal coordination platforms between directorates and offices are taken as a key focus area in the strengthening of the overall coordination.

#### **Major Activities**

801

- Identifying key partners/stakeholders
- Preparing partnership directory and strategy

- Establishing/ maintaining partnership
- Works on health diplomacy to foster its longstanding bilateral and multilateral partnerships and engage international and public-private partnership
- Coordinate its mandated thematic areas of national public health research, public health emergency management and laboratory quality management forums, and One health coordination platform
- Strengthen TWGs, Forums and the internal coordination platform between directorates and offices

- Established and maintained regional and international collaboration and partnership
- Enhanced/Established and functional joint coordination forums

# **CHAPTER FOUR**

# 4. PERFORMANCE MEASUREMENTS AND TARGETS

# 4.1 Indicators

In this SPM-III, 91 core indicators are identified to evaluate the progress change and have Impact, Outcome, Output, and Input indicators which selected in a balanced way using selecting criteria. These criteria include relevance, availability of data source, measurability, sensitivity, national and international priority health interventions, and requirements. The indicators have baseline and targets.

**Table 4.1 Indicators and Targets** 

				10					Υe	ear				
N.O	Indicators	Unit	Baseline	Year	20/21	21/22	22/23	23/24	24/25	25/26	26/27	27/28	28/29	29/30
1	Proportion of Woredas with functional multi- sectoral coordinating platforms (functional system) for PHEM purpose	%	NA	100	0	25	32	41	52	65	80	89	95	100
2	Proportion of PHEOCs at national and sub- national clusters which are ready for managing potential emergencies	%	100	100	100	100	100	100	100	100	100	100	100	100
3	Proportion of Woredas with public health emergency	%	10	100	22	35	50	67	80	95	98	100	100	100

				10					Υe	ar				
N.O	Indicators	Unit	Baseline	Year	20/21	21/22	22/23	23/24	24/25	25/26	26/27	27/28	28/29	29/30
	preparedness and response plan.													
4	Proportion of Regions Zones and Woredas which allocate adequate resource and budget based on public health emergency preparedness and response plan.	%	0	100	20	30	40	50	60	70	80	90	100	100
5	Proportion of Regions and National with appropriate public health emergency medical supply management system	%	7	100	23	38	62	77	92	100	100	100	100	100
6	Proportion of identified potential emergencies with adequate Emergency Drug and Kits (EDKs) & other supplies at national level	%	55	100	72	80	85	89	95	100	100	100	100	100
7	Proportion of identified potential emergencies with trained manpower at national and regional levels (Roster)	%	55	100	72	80	85	89	95	100	100	100	100	100

				10					Ye	ar				
N.O	Indicators	Unit	Baseline	Year	20/21	21/22	22/23	23/24	24/25	25/26	26/27	27/28	28/29	29/30
8	# Of Simulation Exercise (Sim Ex) conducted	#	2	20	2	2	2	2	2	2	2	2	2	2
9	# Of Health Resource Assessment Monitoring (HRAMs) conducted	#	1	10	1	1	1	1	1	1	1	1	1	1
10	# Of Service Availability and Readiness Assessment (SARA) conducted for PHE	#	1	10	1	1	1	1	1	1	1	1	1	1
11	Proportion of PH priority diseases / conditions (based on annual VRAM & EPRP document) with updated information's for media and public / community use	%	-	100	50	75	85	90	95	100	100	100	100	100
12	Proportion of media briefs given on major emergencies for the community	%	90	100	100	100	100	100	100	100	100	100	100	100
13	Proportion of public health risks averted from identified (VRAM)	%	-	85	50	50	60	60	75	75	75	75	80	85
14	# Of developed and utilized disease	#	-	64	2	3	4	5	6	7	8	9	10	10

				10					Ye	ar				
N.O	Indicators	Unit	Baseline	Year	20/21	21/22	22/23	23/24	24/25	25/26	26/27	27/28	28/29	29/30
	specific outbreak forecasting models													
16	Proportion of forecasted emergencies using the outbreak forecasting models	%	-	90	5	20	30	40	50	60	70	80	85	90
17	Proportion of health facilities which reported weekly PHEM surveillance report using DHIS-2	%	-	100	25	50	75	100	100	100	100	100	100	100
18	Proportion of health facilities which reports weekly diseases to report with 95% Completeness and Timeliness	%	80	100	85	90	95	100	100	100	100	100	100	100
19	Proportion of Kebeles structures implemented Community-Based Surveillance (CBS)	%	0	100	15	30	45	60	75	90	100	100	100	100
20	Proportion of PH emergencies that were detected through EBS (PPV of EBS)	%	15	95	20	30	40	50	60	70	80	90	95	95
21	Proportion of Woreda's which	%	-	100	25	50	75	100	100	100	100	100	100	100

				10					Υe	ear				
N.O	Indicators	Unit	Baseline	Year	20/21	21/22	22/23	23/24	24/25	25/26	26/27	27/28	28/29	29/30
	conducted surveillance data quality monitoring and provide feedback provision with greater than 85% performance													
22	Proportion of Regions with greater than 90 % Woreda's reported non-Polio 100,000 under 15 years (AFP)	%	40	95	45	60	75	80	85	85	90	90	95	95
23	proportion of Woreda's which reported Non-Measles Fever and rash rates within acceptable range	%	45	100	50	75	90	100	100	100	100	100	100	100
24	Number of technical reports that were produced from the integrated surveillance system	#	2	100	4	6	8	10	12	12	12	12	12	12
25	Number of articles that were published on peer-reviewed journals from surveillance report	#	2	275	5	10	15	20	25	30	35	40	45	50
26	Number of synthesized evidence-	#	-	275	5	10	15	20	25	30	35	40	45	50

				10					Υe	ear				
N.O	Indicators	Unit	Baseline	Year	20/21	21/22	22/23	23/24	24/25	25/26	26/27	27/28	28/29	29/30
	based information that was generated and disseminated for decision making													
27	Proportion of synthesized evidence- based information that were utilized by decision making	%	-	95	-	-	75	-	-	85	-	90	-	95
28	Proportion of alerts that were reported within 30 minutes	%	-	95	95	95	95	95	95	95	95	95	95	95
29	Proportion of reported alerts that were verified within 24 hours	%	-	95	95	95	95	95	95	95	95	95	95	95
30	Proportion of alerts reported, investigated and managed within the standard time (24hr)	%	-	95	50	75	85	90	95	95	95	95	95	95
31	Proportion of early warning and alerting messages that were sent for regions and partners within 24Hrs of verification	%	-	95	95	95	95	95	95	95	95	95	95	95
32	proportion of PH emergencies that were identified and	%	40	100	45	55	65	75	80	85	90	95	100	100

				10					Υe	ear				
N.O	Indicators	Unit	Baseline	Year	20/21	21/22	22/23	23/24	24/25	25/26	26/27	27/28	28/29	29/30
	confirmed using local laboratory capacity at national and regional levels													
33	Proportion of epidemics that were controlled within the accepted mortality and morbidity rate	%	-	85	50	50	60	60	75	75	75	75	80	85
34	Proportion of post epidemic assessment /After-Action Reviews conducted	%	60	100	90	100	100	100	100	100	100	100	100	100
35	proportion of affected people who were rehabilitated	%	-	85	-	-	60	-	-	75	-	75	-	85
36	Proportion of damaged health facilities which were reconstructed and rebuilt	%	-	85	-	-	60	-	-	75	-	75	-	85
37	Number of PoEs with minimum IHR core capacities	#	1	13		1	2	2	2	2	2	2	-	-
38	Number of PoEs implementing routine public health measures on human and cargos to the fullest level	#	0	27	-	1	3	3	4	4	4	4	4	

				10					Ye	ear				
N.O	Indicators	Unit	Baseline	Year	20/21	21/22	22/23	23/24	24/25	25/26	26/27	27/28	28/29	29/30
39	Number of PoEs with minimum capacity to respond to the cross- border public health emergency (PHEs) or public health emergency of international concern (PHEIC)	#	0	27	-	-	-	10	-	-	10	-	7	-
40	Proportion of international travelers protected from vaccines preventable diseases (VPDs) by WHO recommended vaccines	%	100	100	100	100	100	100	100	100	100	100	100	100
41	Increased national IHR capacities based on JEE	%	50.4	75	64				70					75
42	Increased national IHR capacities based on SPAR assessments	%	63	85	67	68	72	71	75	78	80	82	84	85
43	Number medical laboratories accredited to relevant ISO standards	#	27	640	27	33	39	45	56	65	80	85	100	110
44	Number of laboratories with SLIPTA 1 star level and above	#	28	1850	85	110	130	155	180	200	210	230	250	300

				10					Ye	ar				
N.O	Indicators	Unit	Baseline	Year	20/21	21/22	22/23	23/24	24/25	25/26	26/27	27/28	28/29	29/30
45	proportion of laboratories implemented basic quality management system (LQMS)	%	70	100	75	80	85	90	95	97	99	100	100	100
46	Proportion customers satisfaction level in laboratory services	%	78.6	100	-	80	-	85	-	90	-	95	-	100
47	Proportion of laboratories providing standardized laboratory testing services as per national standard	%	NA	95	-	80	-	85	-	90	-	95	-	95
48	Proportion of laboratories networked to specimen referral linkage and testing services	%	70	100	-	80	-	85	-	90	-	95	-	100
49	Number of laboratories with AMR surveillance system (Advanced Microbiology)	#	9	63	5	4	4	4	6	8	8	8	8	8
50	Proportion of major laboratory equipment with less than 5% downtime per year	%	N/A	99	-	85	-	93	-	95	-	97	-	99

				10					Υe	ear				
N.O	Indicators	Unit	Baseline	Year	20/21	21/22	22/23	23/24	24/25	25/26	26/27	27/28	28/29	29/30
51	Proportion of BSC and Negative pressures systems maintained and validated	%	N/A	100	-	80	-	90	-	96	-	98	-	100
52	Proportion of laboratories at which basic biosafety and biosecurity requirements implemented	%	-	90	-	15	-	35	-	55	-	70	-	90
53	Proportion of laboratories enrolled in PT and or Random Blinded Rechecking Schemes	%	-	95	60	70	80	80	80	85	85	90	95	95
54	Proportion of laboratories with >80 % performance in PT and or Random Blinded Rechecking	%	-	80	-	65	80	80	80	80	80	80	80	80
55	Number of accredited EQA-PT types per ISO 17043 standards	#	-	20	-	-	-	-	-	4	9	11	14	20
56	Proportion of labs using electronic LMIS that is Interoperable with facilities HIS and national data repository or DHIS2	%	-	60	-	20	-	30	-	40	-	50	-	60

				10					Ye	ar				
N.O	Indicators	Unit	Baseline	Year	20/21	21/22	22/23	23/24	24/25	25/26	26/27	27/28	28/29	29/30
57	Number of technical reports produced	#	51	667	52	52	58	63	68	71	72	76	77	78
58	Number of publications produced in peer-reviewed journals	#	58	810	58	67	72	81	85	86	86	90	92	93
59	Number of scientific evidence dissemination workshops (Thematic area Specific)	#	1	120	8	10	11	12	12	12	13	14	14	14
60	Number of scientific evidence dissemination produced documentary and Broadcasted programs	#	2	100	4	7	9	10	10	10	11	13	13	13
61	Number of evidence synthesis (systemic review, meta-analysis, Policy brief, scoping review, rapid review, Issue brief, and other in-depth analysis)	#	10	436	22	29	34	36	43	47	51	55	59	60
62	Number of books and books chapters	#	0	29	-	-	6	-	-	7	-	7	-	9
63	Number of diagnostics and health technologies assessed,	#	-	69	4	5	5	5	7	7	8	8	10	10

				10 Year										
N.O	Indicators	Unit	Baseline	Year	20/21	21/22	22/23	23/24	24/25	25/26	26/27	27/28	28/29	29/30
	evaluated, and validated													
64	proportion of evidence-based information generated and disseminated	%	-	100	-	-	100	-	-	100	-	100	-	100
65	Number of scientific evidence dissemination conference /congress	#	1	5	-	1	-	1	-	1	-	1	-	1
66	Number of scientific journals produced (Ethiopia Journal of Public Health and Nutrition)	#	1	19	1	2	2	2	2	2	2	2	2	2
67	proportion of publication, published in peer-reviewed journals among produced technical reports	%	50	100	-	-	75	-	-	80	-	90	-	90
68	Number of articles presented in scientific conferences	#	5	180	9	11	13	15	17	19	21	23	25	27
69	# Of sub-Saharan countries using EPHI as regional hub for BoD estimate	#	0	34		1	1	2	3	4	5	6	6	6
70	# Number of assessment reports of	#	1	9		1	1	1	1	1	1	1	1	1

				10					Ye	ar				
N.O	Indicators	Unit	Baseline	Year	20/21	21/22	22/23	23/24	24/25	25/26	26/27	27/28	28/29	29/30
	indicators (SDG/HSTP) tracked using burden of disease estimates													
71	proportion of synthesized evidences based on BoD estimates	%	-	60	-	-	50	-	-	60	-	60	-	60
72	The proportion of developed data science techniques, advanced statistical and mathematical models, and forecasting techniques	%	57	80	-	-	70	-	-	75	-	75	-	80
73	Number of developed and/or customized computational tools	#	2	64	3	3	4	5	5	6	8	10	10	10
74	Number of deployed platforms, systems, visualization dashboards and libraries, portals, and data communication channels	#	28	876	49	78	139	237	327	10	9	8	9	10
75	proportion of executed data science techniques, advanced statistical and mathematical models	%	50	71	-	-	64	-	-	69	-	69	-	71

				10					Υe	ear				
N.O	Indicators	Unit	Baseline	Year	20/21	21/22	22/23	23/24	24/25	25/26	26/27	27/28	28/29	29/30
	and forecasting techniques													
76	Number of data sets archived to the national health data repository	#	262	3565	200	300	350	360	370	380	390	400	405	410
77	Number of data shared to national and international organizations	#	27	1273	66	114	119	124	129	134	139	146	148	154
78	Number of HIS's interoperable and interconnected within EPHI and across regions	#	0	20	2	2	2	2	2	2	2	2	2	2
79	Proportion of staffs' satisfaction level on existing transparency & accountability	%	63	95	-	75	-	78	-	82	-	87	-	95
80	Proportion of mobilized budget	%	65	90	70	75	80	85	90	90	90	90	90	90
81	Proportion of utilized budget	%	75	95	75	80	85	90	95	95	95	95	95	95
82	Proportion of delivered goods and services (availability by type)	%	70	95	75	80	85	87	95	95	95	95	95	95
83	Proportion of employees/staffs who achieved best	%	-	100	80	83	85	86	88	90	93	95	97	100

Strategic Planning & Management (SPM-III) | 2020/21-2029/30

				10					Ye	ar				
N.O	Indicators	Unit	Baseline	Year	20/21	21/22	22/23	23/24	24/25	25/26	26/27	27/28	28/29	29/30
	performance score above 95%													
84	# of internal human resource staffs who took short- and long- term trainings	#	278	2674	103	124	148	178	214	256	308	369	443	531
85	# Of external workforce who took short term training	#	3425	66169	3939	4530	5210	5990	6500	7000	7500	8000	8500	9000
86	# Of health workforce trained with CPD program	#	-	5073	250	285	330	380	437	503	578	665	765	880
87	# Of standardized modules for short- term & CPD trainings	#	12	72	18	24	30	36	42	48	54	60	66	72
88	# Of public health information broadcasted sessions/events channeled to the general public through different channels (documentary)	#	-	36	-	1	2	2	3	4	5	6	6	7
89	# Of forums organized by the institution (disaggregated by wings)	%	3	58	4	6	6	6	6	6	6	6	6	6
90	# Of established regional and international level	#	1	13	3	2	2	-	2	-	2	-	2	-

			Baseline	10					Ye	ar				
N.O	Indicators	Unit	Baseline	Year	20/21	21/22	22/23	23/24	24/25	25/26	26/27	27/28	28/29	29/30
	collaborations & partnerships													
91	Proportion of maintained collaborations and partnerships	%	100	100	100	100	100	100	100	100	100	100	100	100

### **CHAPTER FIVE**

#### 5. IMPLEMENTATION COST

#### 5.1 Costing

The 5 years projected costs of this SPM III are outlined in the table-7.1 reflecting details of the planned results and investment, the financial resources needed to implement and fully achieve the planned main and specific activities. A bottom-up costing approach was used through identifying the lowest level appropriate activities so as to create a range of estimates, covering the scope based on the activity definition available with align their targets. The Strategic Plan Steering Committee provided herein cost estimates for each of the Strategic direction, major activities and major activities.

After collect assumption we use One Health Tool (OHT) to integrate the planning process to the result in terms of system outputs and predict health outcomes and impacts. Assumptions used are the required staff, facilities and equipment availability and required desired targets, disease profile and their outbreaks frequency, advance laboratory technology & service and the required technology with a medium level scenario.

The total cost estimation is 1.7 billion USD for the next five years. As indicated in the table below (table7.1). The estimate is divided as follows across the five strategies objective 0.32 billion USD (18.4%) for Enhance research, evidence synthesis, technology transfer and utilization, 0.033 billion USD (1.9%) for: Improve digital health data repository, and information system, 0.35 billion USD (20.2%) for Build a resilient public health emergency management for strong national health security, 0.63 billion USD (36.1%) for Enhance building sustainable and resilient laboratory system and quality services, and 0.41 billion USD (23.4%) for Improve public health capacity elements and governance. After the endorsement of this SMP-III separate document will be prepared to map the budget source and utilization strategies.

Table 5.1: SPM-III Summary cost (USD) in Year

C N	Churchania dinaction	l lm²4	Total cost	Cost per ye	ear in USD			
S.N.	Strategic direction	Unit	Total cost	2020/21	2021/22	2022/23	2023/24	2024/25
1	Improve Public Health Preparedness and Readiness	USD	61,408,223	12,067,860	11,931,035	12,148,615	12,824,807	12,435,906
2	Strengthen Surveillance, Early Warning and Information System Management for diseases and Health Events	USD	85,588,808	16,283,002	16,690,077	17,107,329	17,535,012	17,973,388
3	Strengthen Prompt Public Health Emergency Response and Recovery	USD	156,912,813	29,852,170	30,598,475	31,363,436	32,147,522	32,951,210
4	Enhance Communicable Disease Control at Point of entry and Cross Border collaborations	USD	42,794,404	8,141,501	8,345,039	8,553,664	8,767,506	8,986,694
5	Improve IHR and One Health Coordination and Implementations	USD	3,232,012	635,151	627,949	639,401	674,990	654,521
6	Strengthen the Implementation of Laboratory  Quality Management System and Accreditation	USD	102,391,758	16,724,978.00	20,019,073.67	20,115,760.67	20,625,231.83	24,906,714.17
7	Enhance the Standardization and Expansion of Laboratory Services	USD	104,391,758	17,124,978.00	20,419,073.67	20,515,760.67	21,025,231.83	25,306,714.17
8	Strengthen Laboratory Equipment Management System	USD	115,071,758	17,604,978.00	21,819,073.67	21,915,760.67	24,725,231.83	29,006,714.17
9	Strengthen Biosafety, Biosecurity and Hazardous Waste Management System	USD	97,391,758	15,724,978.00	19,019,073.67	19,115,760.67	19,625,231.83	23,906,714.17
10	Enhance the Implementation of External Quality Assessment (EQA) Schemes	USD	102,391,758	16,724,978.00	20,019,073.67	20,115,760.67	20,625,231.83	24,906,714.17

C M	Chuatania dinastian	llm:4	Total cost	Cost per ye	ear in USD			
S.N.	Strategic direction	Unit	Total cost	2020/21	2021/22	2022/23	2023/24	2024/25
11	Strengthen the Implementation of Laboratory	USD	104,891,758	17,224,978.00	20,519,073.67	20,615,760.67	21,125,231.83	25,406,714.17
**	Information Management System (LIMS)							
	Advance Evidence Synthesis and Knowledge	USD	28,580,382	5,249,047	5,884,271	5,902,011	5,598,513	5,946,540
12	Translation for Program Implementations,							
	Strategies, and Policies							
	Enhance Communicable and Non-Communicable	USD	67,654,133	12,176,773	12,533,370	13,917,238	13,274,634	15,752,118
13	Diseases', Environmental and Occupational Health							
	Researches.							
14	Strengthen Research on Nutrition, Food System,	USD	64,689,999	11,747,993	12,036,520	13,339,718	12,601,250	14,964,518
	and Food Safety							
15	Strengthen Health System Research	USD	53,238,064	9,607,907	9,874,075	11,165,807	10,436,640	12,153,635
	Improve Health and Nutrition Technologies'	USD	36,885,247	7,041,991	7,210,202	7,391,320	7,137,833	8,103,901
16	Evaluations, and Food/Nutrition Product Packages							
	Development &Transfer							
	Enhance National Health Data Repository, Data	USD	4,338,910	541,342	677,606	928,046	1,067,077	1,124,839
17	Security Systems and Strong Data Governance							
	Systems and Maintain Database Interoperability							
	Transform Public Health Data Science	USD	24,728,702	2,863,796	2,292,734	13,302,031	3,099,353	3,170,788
18	Computational Methods, Statistical and							
	Mathematical Modeling and Visualization							
	Techniques							

S.N.	Strategic direction	Unit	Total cost	Cost per ye	ear in USD			
<b>3.</b> N.	Strategic an ection	UIIIL	Total cost	2020/21	2021/22	2022/23	2023/24	2024/25
	Strengthen National, Sub-National and Local	USD	1,779,432	131,492.86	498,141.86	421,958.91	400,395.45	327,443.05
19	Burden of Diseases Estimates Using Health Metrics							
	Measurements and Sciences							
20	Improve Resource Mobilization, Utilization, and	USD	41,463,630	5,622,688	6,838,731	8,294,791	9,667,498	11,039,922
20	Program Follow-Up							
21	Improve Institutional Capacity Development	USD	283,055,987	44,927,201	170,368,225	21,356,291	22,627,748	23,776,522
22	Ensure Institutional Accountability, Transparency,	USD	41,627,230	5,783,688	6,795,531	8,186,791	9,649,498	11,211,722
22	Good Governance and Gender mainstreaming							
23	Strengthen Coordination, Collaboration, and	USD	40,509,384	5,475,052	6,645,161	8,085,055	9,473,929	10,830,187
23	Partnership							
	Grant Total cost	USD	1,665,017,910	279,278,523	431,661,585	304,498,067	304,735,596	344,844,139

#### 5.1.1 Public Health Emergency Management Costing Estimation

The Public Health Emergency management part cost is estimated by using the one health tool of both program and intervention cost. The program cost was estimated using the assumption number of human resources required in different disciplines and required supplies for each expert, required training and its cost per individual, general operational costs like utility costs and media & communication cost assumption are included. The total estimated cost for Resilient Public Health Emergency management for strong national health security for the next five year is 0.35 billion USD, see below figure 5.1.1. From total cost estimation 82% (285,296 026.14 USD) is for 21 diseases and health events surveillance, outbreak investigation, and response activities.

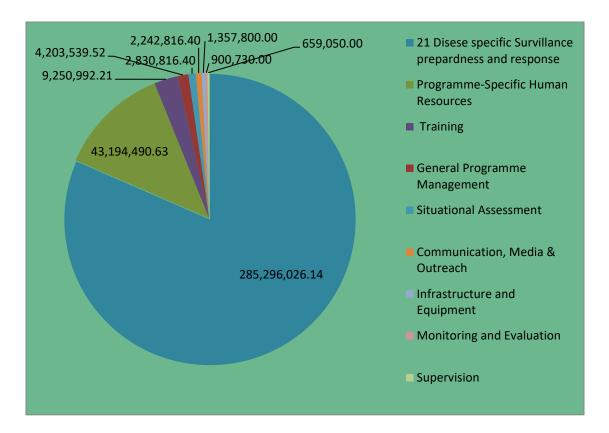


Figure 5.1.1: Public health emergency management cost estimation

The intervention cost for the 21 diseases and events were estimated by assessing evidence (kinds of literature) to know the prevalence of each disease and event, targets population (In both age and sex), and finally, calculate the number of peoples who needed intervention for each disease and event. Finally,

when we know the total population we calculate the required drug, manpower and other supplies needed and convert them automatically to cost and multiply it by the total population needed.

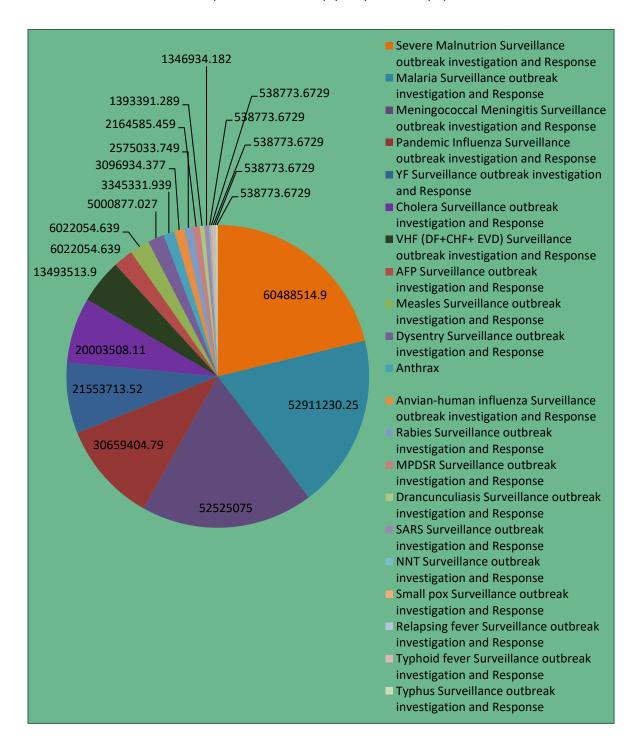


Figure 5.1.2: disease and Health event intervention cost estimation

For the intervention of 21 diseases and health events Surveillance, preparedness, early warming, outbreak investigation and response cost, the highest proportion of the estimated cost is severe malnutrition which have 2% of prevalence (both sex and 1-59 month or under five child) surveillance outbreak investigation and response estimated cost is 60,488514.9 USD (21%), followed by malaria (have 60% risk area) surveillance outbreak investigation and response 52,911, 230.25 USD (19%). See figure 5.1.2.

# 5.1.2 Building Sustainable and Resilient Laboratory System and-Quality Laboratory Services Costing Estimation

For the objective building sustainable and resilient laboratory system cost was estimated using OHT program costing, cost assumption used in this estimation is required amount of workforces and its supplies, number of facility laboratories and needed laboratory equipment and machines, laboratory services for each tier, the client demand and operation cost. The total estimated cost is 0.63 billion USD see figure 5.1.3 for breakdown. From the total estimated cost, the major one is laboratory infrastructure and equipment, training and human resource cost accounts for 317,560,650 USD, 182,890,396 USD and 17,932,882 USD respectively.

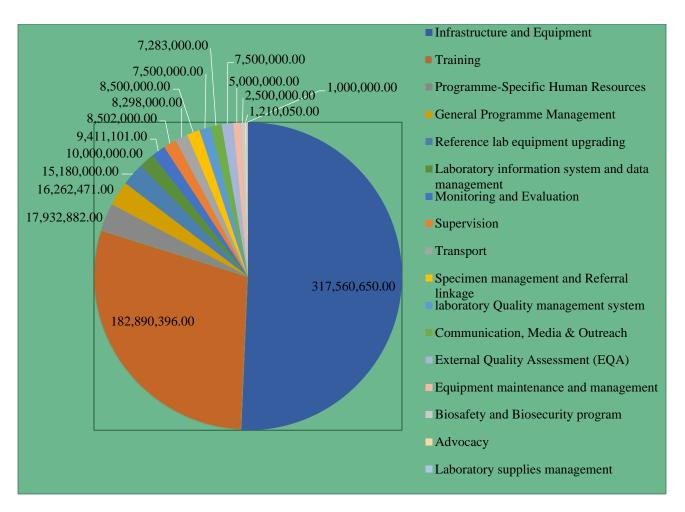


Figure 5.1.3: Laboratory system program cost estimation

# 5.1.3 Public health research, evidence synthesis, technology transfer and utilizationCosting Estimation

Research, evidence synthesis and technology innovation cost estimation assumptions relay on number of researches, evidence synthesis and Surveillances will be conducted, required amount of human resource, and health information infrastructure are the major one. To create the best assumption we grouped the research activities as large scale research estimated 3,010,000 Used per single study (this is cross-sectional research which cover all of country location and consumed large amount of budget and human resource for data collection and other activities and have more detail variables) medium scale research estimated cost 785,000USD per single study (this is cross-sectional research which cover a part of the country or a single variables, consumed medium amount of budget and human resource) Mini scale researches estimated 35,000 USD, Surveillances estimated for singe study 170,020 per single study, evidence

synthesis 50,000 USD per single study. Generally, for research, evidence synthesis and technology innovation estimated cost is 0.32 billion USD.

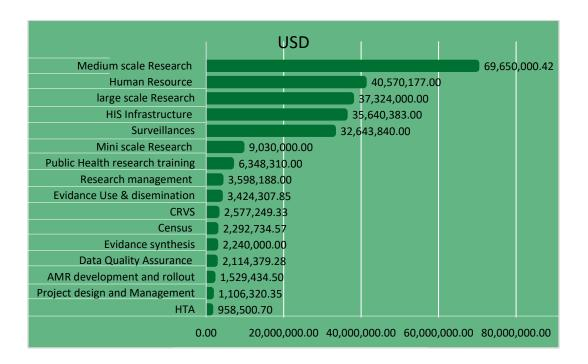


Figure 5.1.4 Research, evidence synthesis, technology transfer and utilization cost estimation

# 5.1.4 Improve Health Data Repository, Governance, Analytics, Metrics and Data Use Costing Estimation

The Institute digital health science, analytics and information management activities started since 2017 through establishing National Data management Center (NDMC). The center estimated the trough bottom-up approach. The overall value by approximating values for smaller components and using the sum total of these values as the overall values. Hence, the strategic objective Digital health data science, analytics and information system estimated cost for the next five years is 0.033 billion USD.

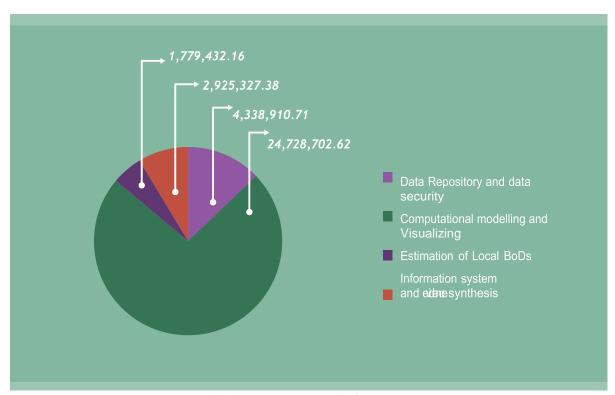


Figure 5.1.5: Health data repository, and information system cost estimation

#### 5.1.5 Enhance Public Health Governance System Costing Estimation

The public health Capacities and governance are Leadership & Governance, Organizational structure and Reforms, Workforce, Program implementation, and follow-up, Information communication, Financial Resource, and Partnership alongside Country-specific policy have an indubitable role to become a centre of excellence in public health. Therefore, for cost estimation, we use OHT of program costing and its estimated 0.41 billion USD.

The major estimated costs are infrastructure and equipment, transport including vehicles and their operation cost, and communication and media cost including establishment of media production studios at 150,779,400 USD, 143,482,500 USD, and 88,849,000 USD respectively.

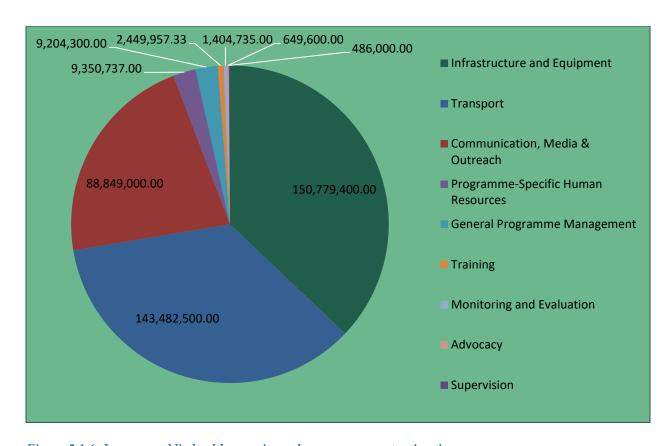


Figure 5.1.6: Improve public health capacity and governance cost estimation

#### **CHAPTER SIX**

#### 1. IMPLEMENTATION STRATEGIES

The implementation arrangement of this SPM-III includes the following create vibrant leadership at all level: conduct periodic revision of its backbone function or structure conforming to this strategies demand: share a common agendas of public health for corresponding stakeholders: form consistent and open communication platforms to build trust, assure mutual objectives, and create common motivation: support the establishment of EPHI replica in regional administration: coordinate various activities through a mutually reinforcing plan of action and sharing of tasks: and ensure accountability and transparency through conducting joint supportive supervision, organizing experience sharing workshops, documenting best experiences and creating learning mechanisms, conducting joint end-term and mid-term evaluations.

#### 6.1 Stages of implementation arrangement

#### 6.1.1 First Stage of Arrangement: communicate the strategy

After approval of this SPM-III, there will be a formal communication and orientation to stakeholders ensuring sense of ownership and tracking of aligning and implementations of their activities. Further in rolling out the plan and successful implementation of the activities, each wing and directorate of the institute will develop detail operational or implementation plan every year. This will be followed by fasten on the legal mandate given to EPHI and RHBs/Regional public Health institute, the implementation arrangement will be extended from least formal legal structure, possibly championed by public-sector staffs, resources and a voluntary joint communication to institutional arrangements move through the spectrum of the legal implications become much more formalized.

In the first step of the arrangement, EPHI will build consensus on the plan by formulating task forces and committees, to increasing visibility and awareness, sharing information and advocating and educating to regional public health institute, other public Sectors, Development partners, community help to realize the SPMIII.

#### 6.1.2 Second Stage of Arrangement: Preparation

The second arrangement will have feasibility assessment of specific projects with their major activities, prioritization of demanding activities, aligning the activities with the existing functional structures, resource mapping and mobilization create public Private partnership, identify & sign agreements with potential collaborators and stakeholders for mutual benefits.

#### 6.1.3 Third Stage of Arrangement: Full implementation and monitoring and Evaluation

The last arrangement will be the full implementation of the activities and measurement of performances (Evaluation), reporting and make continuous monitor and give feedbacks.

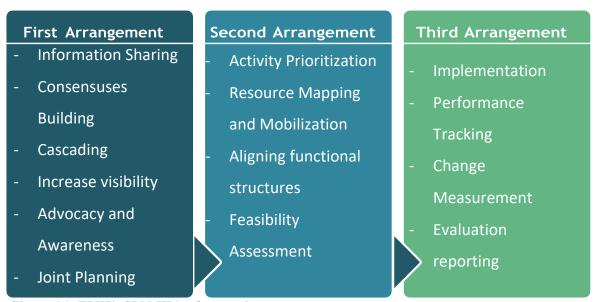


Figure 6.1: EPHI's SPM-III implementation arrangement stages

Thus, to create enabling environments at regions for public Health issues the institute will utilize the existing structures of the health system and the vision will be to support the RHBs to establish their own Public Health Institutes. So far, the four regions (Amhara, Tigray, Afar, and SNNPR) have established their institutes while regions (Oromia, Somali, Gambelia, Harari, Sidama, South West Ethiopia and Beneshangule-Gumez) and two city administrations (Addis Ababa and Dire-Dawa) will continue the realize public health institute. Further, the RHBs and public health institutes will develop their strategic planning and management and align them with this SPM-III as the main benchmark and source of pathways.

#### 6.2 Annual Planning and budget:

The implementation of this SPM-III will follow the "one plan, one report, and one budget" principle through cascading it into the annual plan and quarter-based reporting mechanisms. The annual planning and performance measurement will follow the overall institutional planning and M&E framework with clearly designed templates for planning and the Microsoft Power Bi reporting mechanism. For planning as well as reporting the institute will utilize both Top-Down and Bottom-Up mixed approach which that a variety of governmental directions will follow Top-Down to the bottom institute leadership and experts and reporting will start at the grassroots level and will consolidate it to the institutional level. Finally, Performance review also conducted regularly.

#### 6.3 Coordination and Management Bodies

#### 6.3.1 Management Committee:

This is the highest governing body of the Institute that include Director Generals, Deputy Director Generals and all Directorate Directors and other management members. It guides, oversees, decides, and facilitates the implementation of this SPM-III. It meets regularly, to get progress updates, coordinate activities, evaluate planned vs achievements, discuss challenges and decide on major institutional issues, create suitable working environment, identify major gaps and provide support to alleviate challenges.

# 6.3.2 EPHI and Regional Health Bureaus / Regional Public Health Institute Joint Steering Committee

To promote the annually cascaded activities EPHI and the regional health Bureau (regional public Health institute) will organize and undertake joint planning and activity aliment workshops and sessions. At the higher level, there is room for creating a high-level public health institute Joint Steering Committee (PHIJSC), chaired by EPHI's Director General or his representative and composed of Director Generals of Public Health institutes, directors of Directorates and senior experts; representatives of the program Planning, Finance and others. The PHIJSC will provide overall guidance for the preparation of the sector wide public health plans; select priority programs; and allocate resources across different development components. It also serves as a

linking mechanism between the public health institute and the major partners in in the public health development.

#### 6.3.3 Joint Partnership Coordination Forums

The Joint partnership Coordination Forum will support and give guidance on the major performances, review reports and give feedback on a key program performances and guide on solutions to challenges faced during implementation. It will be chaired by the Institute's Director General or Deputy Director General and will have clearly defined and selected participants from stakeholders, regional health bureaus, regional public health institutes and other relevant bodies.

There will be wing level Forums Aligned with the Respective wings Research and technology transfer forum, National health Data management and information sharing Forum, Public Health Emergency management forum and national laboratory development forum and one Health platform will be used to realize the SPM-III.

#### 6.3.4 Scientific Congress

The high-level scientific conference of the institute to acquaint the institute's stakeholders, the scientific community, and the public at large on major achievements of the institute, and to create the platform to exchange views on research, evidence synthesis and technology innovation, Public Health emergency management, digital health data science, building sustainable and resilient laboratory system, and core public health capacities among professionals to strengthen national health research and public health intervention. The institute will be organized a scientific Congress every two years on the regular basis.

#### 6.3.5 Community /compliance forum

This is a forum established by the Institute. Members include the communities, association and stakeholders. The forum will address the good governance issues in the community perspectives and will be meet every year. It is also used as one form of community engagement that particular projects/programs require.

### 6.4 Risks and Mitigation

The implementation of this SPM-III may encounter risks that may hamper the achievement of expected results. The risks are identified through SWOT and stakeholder analysis. In order to mitigate the major risks that EPHII may face, mitigation strategies are identified. The following table summarizes the major expected risks and its mitigation strategies.

**Table 6.1: Risks and Mitigation Strategies** 

S.N	Risks	Mitigation Strategy
1	Emerging and re- emerging epidemics and pandemics and local displacement	<ul> <li>Early warning and preparedness for emerging epidemics and local displacement before occurrences.</li> <li>Early detection of epidemics and avoid their expansion if they occur.</li> </ul>
2	Competition of other research institution and organization including universities.	<ul> <li>Increase institutional visibility through participating on international forum and consortia projects to attract more potential collaborators</li> <li>Improve quality of research to be more competitive</li> <li>Improve institutional capacity both in human capital and research facilities</li> </ul>
3	Reduction of funding due to COVID-19 crises and other computational issues	<ul> <li>Advocate policy makers to increase research fund from the government budget</li> <li>Compete and attract international research fund</li> <li>Developed and implement private -public partnership system to encourage private sector in participating on nutritional product package development and domestic finance mobilization</li> <li>Exploring potential core funders to broaden funding opportunities</li> </ul>
4	Delay international procurement	<ul> <li>Strengthen institutional procurement system through developing and implementing automated supply chain management</li> <li>Advocate Custom authority and FDA to give due attention for procured foreign reagents and consumables</li> <li>Collaboration with International NGOs who can support us by supply</li> <li>Early requirement of supply for procurement before stock out</li> </ul>
5	Weak inter-sectorial collaboration	<ul> <li>Work closely with line agencies and other stakeholders to collaborate in addressing challenges in laboratory equipment &amp; infectious disease outbreak supplies.</li> <li>Development of forum for discussion of stakeholders</li> </ul>

S.N	Risks	Mitigation Strategy
6	Weak assurance of biosecurity and biosafety	<ul> <li>Establishing and implementing good Biosafety, laboratory biosecurity and bio containment practices</li> <li>Trained the workforce on biosafety, biosecurity and bio containment practices, and monitor it</li> </ul>
7	Researchers and expertise Low salary scale and benefit packages	<ul> <li>Advocate EPHI, MOH, stakeholders and Minister of Finance to consider other allowance and benefit packages to reduce turnover of trained man power.</li> <li>Maintain other compensatory benefit by involving them in projects</li> </ul>
8	Inflation	<ul> <li>Thoughtful health care reforms can reduce prices and the utilization of care, which would ease inflationary pressures.</li> <li>Promote non cost work, expenditures Savings, and Invest on selective programs and initiatives</li> <li>Established optimized Procurement system</li> </ul>

### **CHAPTER SEVEN**

#### 7 MONITORING AND EVALUATION FRAMEWORK

This Monitoring and Evaluation Section includes the main M&E components of the strategic plan which shows the general theory of change in the strategic period. Detailed descriptions, definitions, indicator matrix, and other components are broadly described in a separate "Monitoring and Evaluation of the SPM III" document.

#### 7.1 Monitoring and Evaluation Framework

This M&E framework is meant to guide the monitoring and evaluation of the performance of SPM III implementation. The logic model is based on the Ethiopian health system framework and adaptation of the recent WHO's Monitoring and Evaluation framework. It includes the logical relationship from health system inputs to outputs to outcomes and then ultimately to impact. It is depicted in the figure below.

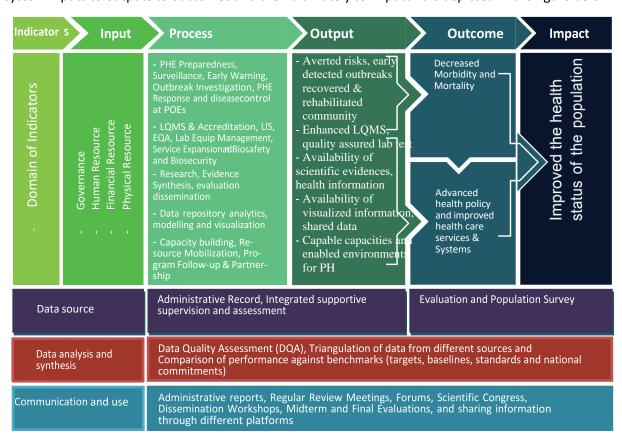


Figure 7.1: SPM III Monitoring and Evaluation Framework

#### 7.2 Indicators

In this SPM-III, 91 core indicators are identified to monitor and evaluate its implementation. Impact, Outcome, Output, and Input indicators are selected in a balanced way. The period for data collection and analysis varies for each indicator, ranging from a month (e. g. monthly reports basis up to 5 years (e.g., EDHS). Some indicators are collected and analysed on a monthly basis while others are collected and analysed on a quarterly, annual, 2-3-years, and 5-years basis. The indicator setting process was participatory, with an iterative and consultative engagement of program experts and stakeholders. Learning from SPM II lessons, efforts have been made to make the targets realistic. For more detail, please see annex 2 Indicator matrix

#### 7.3 Index measurement in SPM III

#### Health Security Index

The health security index is measured by IHR core competencies that are organized under four major health security domains (Prevention, detection, response, and others). A health security assessment will be conducted on a yearly basis to increase the health security index from the current 0.4 to 0.78 within five years.

#### 7.4 Transforming data into information and action: the data cycle

The cycle includes how data is gathered, analyzed, interpreted, reported, shared, and used in decision-making. This section will describe the components of a data cycle. To address the requirements for M&E of the SPM III the data analysis, summarization, visualization, and progress tracking will be augmented through the development and use of digital tools known as Power BI. Power Bi is a tool we will use as a routine data collection, analyzing, visualizing of the activities.

#### 7.5 Data sources

The common data sources used to measure and inform SPM III include administrative record facility-based assessments, population-based surveys, Researches, and others.

#### 7.6 Data quality

Improving the quality of data for a meaningful decision-making process will be a focus in this SPM III. Interventions will be designed and implemented in order to tackle technical, organizational, and behavioral factors affecting the quality of data. Improving data quality requires the effort of every actor in the health sector primarily every health worker as well as the comprehensive implementation of techniques for improving data quality. Data quality-assurance techniques will be implemented holistically at each level of the health system. As part of the external verification process and to enhance reliability and credibility, a data quality audit (DQA) will be conducted every two years.

#### 7.7 Reporting

SPM III will regularly be assessed and reported the implementation status using different mechanisms to ensure accountability for quarterly based annual administrative and scientifically approved evaluation reports. To create routine data collection and presenting it the institute wills Microsoft Power Bi software for digital reporting and visualizing system.

#### 7.8 Use of information for action

Improving data demand, information culture, knowledge management, learning, and the capacity to change data into meaningful information and use it for action will be a priority.

#### 7.9 Performance review

A consistent and participatory performance review will be undertaken every quarter at different levels. In the performance review session, all relevant stakeholders will invite to review the institute's performance. Each wing also will carry out their performance review regularly.

#### 7.10 Evaluation

Evaluation of the SPM III will be undertaken at mid-term (2022/23, 2025/26, 2027/28) and end-term (2029/30) to assess the status of attainment of set objectives and targets. The mid-term evaluation will assess progress towards achievement of results and generate lessons learned,

while the end-term will inform the development of the subsequent strategic plan. Generally, the purpose of our evaluation will be to improve programs, for accountability and knowledge generation.

#### 7.11 Dissemination and communication

Monitoring and evaluation findings will be disseminated to stakeholders using different platforms. Monthly, quarterly and annual reports will be produced and submitted to the relevant stakeholders. EPHI will strengthen electronic outlets, such as the website and social media, for the dissemination of results. Furthermore, documentation of best practices and dissemination of results will also be promoted.

#### REFERENCE

- 1. Motani, P., Van de Walle, A., Aryeetey, R. *et al.* Lessons learned from Evidence-Informed Decision-Making in Nutrition & Health (EVIDENT) in Africa: a project evaluation. *Health Res Policy Sys* 17, 12 (2019). https://doi.org/10.1186/s12961-019-0413-6
- 2. www.worldometers.info/world-population/population-by-country/
- 3. Central Statistics Agency. Accessed at <a href="http://www.csa.gov.et/images/banners/csa2">http://www.csa.gov.et/images/banners/csa2</a>
- 4. WHO PHE Management Cycle Framework
- 5. United Nations Chief Executive Board, 2017
- 6. Kruk et al., 2015 available <a href="https://www.researchgate.net/publication/317118883">https://www.researchgate.net/publication/317118883</a> Building resilient health systems A proposal for a resilience index.
- 7. World Health Organization 2018, Primary Health Care and Health emergencies
- https://cdn.ymaws.com/www.cste.org/resource/resmgr/CD\_Toolkit/Chapter\_5.pdf
- 9. Leung, C.L., Naert, M., Andama, B. *et al.* Human-centered design as a guide to intervention planning for non-communicable diseases: the BIGPIC study from Western Kenya. *BMC Health Serv Res* **20**, 415 (2020). <a href="https://doi.org/10.1186/s12913-020-05199-1">https://doi.org/10.1186/s12913-020-05199-1</a>
- Locke, R., Castrucci, B. C., Gambatese, M., Sellers, K., & Fraser, M. (2019). Unleashing the Creativity and Innovation of Our Greatest Resource-The Governmental Public Health Workforce. *Journal of public health* management and practice: *JPHMP*, 25 Suppl 2, Public Health Workforce Interests and Needs Survey 2017(2 Suppl), S96–S102. https://doi.org/10.1097/PHH.0000000000000973

## **Annexes**

**Annex Table 1: EPHIs Stakeholder Analysis** 

Stakeholders	Behaviours we desire	Their needs and interests	Why is the information required?	Resistance issues	Institutional Response	Influenc e level
Community /citizens (01)	Participation, ownership, full information	Equal access Transparency Efficient service Accountability and effective use of public property Public health risk communication	To improve our services and to gate trust.  To Preserving the value of the people	Poor image, dissatisfaction , inefficient, unproductive	Ensure participation, equitable service quality service	High
Customers (02)	Involvement, Engagement, Ownership and Healthy lifestyle	Good governance Access to evidence- based health Information and service Empowerment	To improve customer services and customer satisfaction	Dissatisfaction Opting for unsafe alternatives Underutilizati on	Advocacy, Ensure participation, Quality and Equitable service and Information	High
The house of People' Representative s (Parliament) (03)	Ratification & Approval of policy, regulation Plan and performance. Follow up and support.	Implementation of policy, regulations, and strategic plan. Quality and Equity plan and implementation, Good governance, Accountability and timely accomplishments with the report Urgent public health event regulations	Compliance and Protection of Government Directives and Regulations To be accountable for our actions.	Administrativ e measures. Institutional restructuring. Leadership and experts reshuffled	Put in place a strong M&E system & comprehensive capacity building mechanisms	High.
Federal Ministry of Health (MoH) (04)	Approval of Plan and performance. Follow up and support.	Implementation of the strategic plan. Equity and quality plan and implementation, Good governance, Accountability and timely accomplishments with a report	Compliance and Protection of Government Directives and Regulations To be accountable for our actions. For better evidence-based decisions.	Administrativ e measures. Institutional restructuring. Leadership and experts reshuffled	Put in place a strong M&E system & comprehensive capacity building mechanisms Establish feedback mechanism	High.
Ministry of Finance (MoF) (05)	Resources allocation, performance follow up and support	Output-based resource allocation. Report for all allocated resources and budget.	Compliance and Protection of financial Directives and guidelines	Poor budgeting. Poor resource use.	Good Program budget plan and report. Accountable and good financial	High.

Stakeholders	Behaviours we desire	Their needs and interests	Why is the information required?	Resistance issues	Institutional Response	Influenc e level
			To be accountable for our actions.	Underutilizati on.	regulation protection	
Civil Service Commission (06)	Approval of Institutional Structure, standardize workforce, Positional level, Workforce incentives and attrition mechanism	Good governance of workforce, Civil service guidelines & manuals. Job specification and description.	Compliance and Protection of workforce Directives and guidelines To be accountable for our actions.	Administrativ e measures using the administrative court. Hold institutional structure and workforce position	Institutional Structure, standardize workforce, Positional level,	Medium
Ministry of Science and Higher Education (MOSHE) & Universities (07)	Development of workforce, Short term training Collaboration in research	Job Creation and Apparent ship Research and data sharing.	To develop desired and quality manpower. Collaboration in research,	No data sharing, Poor collaboration in workforce development and research.	Good standardized MoU.	Low
Minister of Innovation and Technology (MiNT) and Ethiopian Intellectual Property Office (EIPO) (08)	New Projects, approval, registration, and patent right.	Creativities, new ideas, and scientific outputs	To develop partnerships and strengthening and national data management.	No patent rights.	Collaboration Transparency Advocacy	Low.
Line Agencies (EFDA, HAPCO, EHIA, EPSA & Blood Bank) AHRI (09) CSA, Plan Commission (Federal Ministry)	Inter-agencies collaboration consider health in all policies and strategies preparedness of inputs for PHEs & lab. Inputs (equipment and reagent)	Evidence-based information; research coordination, technical support. Clear preparedness plan. Provide lab equipment, reagent, and supplies	For strong coordination and collaboration.	Fragmentatio n Dissatisfaction Poor preparedness for PHEs. Shortage of lab. equipment, reagent, and supplies	Collaboration Transparency Advocacy	High
Regional, Health Bureaus, Regional Public Health /Reference Laboratories and	Commitment, participation and Collaboration in Research, lab services, and PHEM.	Effective Coordination and joint agenda setting Joint Planning, Implementation and joint Evaluation Supportive action and collaboration	For better evidence-based decisions. For good implementation lab quality improvement programs	Dissatisfaction , Fragmentatio n	Collaboration Coordination Joint program implementation	Medium

Stakeholders	Behaviours we desire	Their needs and interests	Why is the information required?	Resistance issues	Institutional Response	Influenc e level
Health facilities. Reginal PHEM offices (10)		Systematic capacity building and skill transfer Involvement in planning, implementation & M&E Evidence-based information	To deliver expanded lab services. To protect peoples from PHEs.			
Professional Association (PHA, EMLA, EMA, FONSE, emwa) (11)	Knowledgeable, skilled, and ethical health professionalism, professional code of conduct evidence	Support Guidelines and Manuals Information. Participation, Collaboration, and Coordination in planning, implementation & M&E.	For technical support and planning	Dissatisfaction Fragmentatio n Scale down Withdrawal	Guidelines Transparency, Advocacy Capacity building	Low
Program donor (long-lasting) (CDC, WHO, WB) (12)	Harmonized & aligned Participation More financing Technical Support	Financial system accountable & transparent Involved in planning, implementation & M&E	For resource allocation and better budgeting and technical support.	Fragmentatio n High transaction cost Inefficiency & ineffective	Leadership Transparency Efficient resource use Build financial management capacity Build strengthen M&E	High
Development Partners (Bill and Melinda Gates, Carter Center, FAO, USAID CIFF, ICAP, ICIPE, IRI/Columbia University, LSTMH, -PATH, OSU, RTI- Envision, South Florida University, UNICEF, Vital Strategies, etc.) (13)	Harmonized & aligned Participation More financing Technical Support	Financial system accountable & transparent Involved in planning, implementation & M&E	For resource allocation and better budgeting and technical support.	Fragmentatio n High transaction cost Inefficiency & ineffective	Leadership Transparency Efficient resource use Build financial management capacity Build strengthen M&E	Medium
Traditional healers / knowledgeable	Collaboration, transparency	Information on Indigenous knowledge,		Trust and transparency	Capacity building and collaboration,	low

Stakeholders	Behaviours we desire	Their needs and interests	Why is the information required?	Resistance issues	Institutional Response	Influenc e level
community elders (14)					facilitating royalties on indigenous knowledge	
EPHI employees' staffs (15)	Commitment, Participation Capacity building, output delivery	Conducive environment Transparency motivation and retention mechanism		Dissatisfaction Unproductive Attrition	Motivation, Involvement, accountability, transparency	High
Ministry of Agriculture, Metrology, EARI, ATA, Ethiopian Environmental Protection Authority (EPA) (16)	Commitment, participation, collaboration Metrology Information	Coordination and collaboration on PHEM Coordination and collaboration on zoonosis disease management	For strong coordination and collaboration in PHEM and zoonosis disease management planning, M&E and program implementation	Fragmentatio n Dissatisfaction	Put in place a strong collaboration & coordination	Low
Ministry of Social affairs, & Ministry of Women and children affairs (17)	Policy, Guidelines, and regulations regarding labor, women, disabled peoples, and technical support.	Protection and inclusive program implementation regarding women, disable peoples	For inclusive program implementation	Dissatisfaction	Put in place a strong collaboration & coordination	Medium
Ethiopian National Disaster Risk Management Commission (NDRMC) (18)	Disaster supply (Food and non- food) National coordination during emergency	Collaboration (health aspect) Joint planning, implementation M& Evaluation.	For preparedness, effective response, and recovery	Fragmentatio n	Collaboration Coordination Joint program implementation	Medium
Media (19)	Reliable and timely information, Documentary, advocacy, and promotion	Timely information And data	For transparency and accountability To ensure the right of the community	Misinformatio n Multidisciplin e (lose journalism code of conduct)	Transparency Media scanning Press conference	Medium

Annex Table 2: Performance measurement (Indicators) matrix

Indicators	Indicator	Formula	Means of	Risks and
	level		verification	Assumption
The proportion of Woredas with public health emergency preparedness and response plan.	Process	# Woredas with public health emergency preparedness and response plan/Total number	Assessment report (Annually)	- Appropriate Infrastructure - Budget
The proportion of Regions Zones and Woredas which allocate adequate resource and budget based on public health emergency preparedness and response plan.	Process	# Regions Zones and Woredas which allocate adequate resource and budget based on EPRP/ total number of regions zones woreda prepared EPRP	Assessment report (Annually)	<ul> <li>Dynamic         organizational         structure</li> <li>Manager's         commitment</li> <li>Stakeholder support</li> </ul>
The proportion of regions and national with appropriate public health emergency medical supply management system	Process	# Regions and national with appropriate public health emergency medical supply management system/#number of regions	Assessment report (Annually)	HR strategy (motivation and retention scheme
proportion of identified potential emergencies with adequate Emergency Drug and Kits (EDKs) and other supplies at national level	Process	#Emergency with adequate Emergency Drug and Kits (EDKs)/#potential Emergency	Assessment report (Annually)	-
proportion of identified potential emergencies with trained manpower at national and regional levels(roster)	Process	#Emergency with potential emergencies with trained manpower/#potential Emergency	Assessment report (Annually)	
# Of Simulation Exercise (Sim Ex) conducted	Process	Number	Assessment report (Annually)	
# Of Health Resource Assessment Monitoring (HRAMs) conducted	Process	Number	Assessment report (Annually)	
# Of Service Availability and Readiness Assessment (SARA) conducted for PHE	Process	Number	Assessment report (Annually)	
proportion of PH priority diseases / conditions (based on annual VRAM & EPRP document) with updated information's for media and public / community use	Process	# PH priority diseases / conditions with updated information's for media and public/ #of prioritize potential Emergency	Assessment report (Annually), media briefs,	

Indicators	Indicator	Formula	Means of	Risks and
	level		verification	Assumption
proportion of media briefs given on major emergencies for the community	output	# Media briefs given on major emergencies for the community/# of Emergency	Assessment report (Annually), media briefs,	
proportion of public health risks averted	Immediate Outcome	(# of averted risks /total # of cases identified by VRAM) *100%	After Action Review	
# of developed and utilized disease- specific outbreak forecasting models	output	Number	Progress Report (Annually	
proportion of forecasted emergencies using the outbreak forecasting models	Intermediate Outcome	# Of forecasted emergencies/ Total # of emergencies	Progress Report (Annually	
The proportion of health facilities which reported weekly PHEM surveillance report using DHIS-2	Output	(# of HFs which sent their report through DHIS- 2/total # of HFs) *100%	Progress IBS report (Weekly)	
The proportion of health facilities which reports weekly diseases report with 95% Completeness and Timeliness	Output	# Health facilities which report weekly diseases report with 95% Completeness and Timeliness/total # of report	Progress IBS report (Weekly)	
The proportion of Kebele structures implemented Community-based surveillance	Output	(# of health posts which reported weekly IBS report/# of total health posts) *100%	Progress report (Biannually)	
The proportion of PH emergencies that were detected through EBS (PPV of EBS)	Intermediate Outcome	[(# of events detected by EBS)/ (# of events detected by EBS + # of events not detected by EBS)]	Assessment report (2-3 years)	
The proportion of Woreda's which conducted surveillance data quality monitoring and provide feedback provision with greater than 85% performance	output	# Of Woreda's which conducted surveillance data quality monitoring and provide feedback provision with greater than 85% performance/total number of woredas conduct surveillance	Assessment report (2-3 years)	
The proportion of regions with greater than 90 % of Woreda's reported non-Polio AFP infection rate within an acceptable range (2 and more cases per 100,000) under 15 years	output	The proportion of regions with greater than 90 % of Woreda's reported non-Polio AFP infection rate within an acceptable range (2 and more cases per 100,000) under 15 years/total number of reporting regions	Progress report (Annually) _ DHIS	

Indicators	Indicator	Formula	Means of	Risks and
	level		verification	Assumption
the proportion of Woreda's which reported Non-Measles Fever and rash rates within an acceptable range	output	# of Woreda's which reported Non-Measles Fever and rash rates within an acceptable range/total number of reporting woredas	Progress report (Annually) _ DHIS	
Number of technical reports that were produced from the integrated surveillance system	output	Number	Progress report (Annually) _ DHIS	
Number of publications that were published on peer-reviewed journals from surveillance report	output	Number	Progress report (Annually) _ DHIS	
Number of synthesized evidence-based information that was generated and disseminated for decision making	output	Number	Progress report (Annually) _ DHIS	
The proportion of synthesized evidence- based information that was utilized by decision making	output	# Of synthesized evidence-based information that was utilized by decision making/total number of evidence-based information synthesized	Assessment report (2-3 years)	
The proportion of alerts that were reported within 30 minutes	Output	(# of reported alert cases within 30 min/total # of cases occurred) *100%	Assessment report (Annually)y)	
The proportion of reported alerts that were verified within 24 hours	Output	(# of verified alert cases within 24 hours/total # of alert cases) *100%	Assessment report (Monthly) Annually	
The proportion of alerts reported investigated and managed within the standard time (24hr)	Output	(# of investigated and managed alert cases within 24 hours/total # of alert cases) *100%	Assessment report Annually)	
The proportion of early warning and alerting messages that were sent for regions and partners within 24Hrs of verification	output	# Of early warning and alerting messages that were sent for regions and partners within 24Hrs of verification/ total # of alert cases	Assessment report Annually	
proportion of PH emergencies that were identified and confirmed using local laboratory capacity at national and regional levels	output	# Of PH emergencies that were identified and confirmed using local laboratory capacity at national and regional levels/ total number of PH emergencies		

Indicators	Indicator	Formula	Means of	Risks and
	level		verification	Assumption
The proportion of epidemics that were controlled within the accepted mortality and morbidity rate	Immediate Outcome	(# of the controlled epidemic within accepted mortality rate/total # of epidemics occurred) *100%	After Action Review	
The proportion of post epidemic assessment /After-Action Reviews conducted	Output	# Of post epidemic assessment/After Action reviews/ total # of epidemics	After-Action Review Reports	
the proportion of affected people who were rehabilitated	Immediate Outcome	# Of affected people who were rehabilitated/ total number of affected people	Evaluation report (2-3 years)	
The proportion of damaged health facilities which were reconstructed and rebuilt	Immediate Outcome	# Of damaged health facilities which were reconstructed and rebuilt/ total number of damaged facilities	Evaluation report (2-3 years)	
Number of PoEs with minimum IHR core capacities	Output	Number	Assessment report (Annually)	
Number of PoEs implementing routine public health measures on human and cargos to the fullest level	Output	Number	Assessment report (Annually)	
Number of PoEs with the minimum capacity to respond to the cross-border public health emergency (PHEs) or public health emergency of international concern (PHEIC)	Output	Number	Assessment report (Annually)	
The proportion of international travelers protected from vaccines preventable diseases (VPDs) by WHO recommended vaccines	Output	(#vaccinated traveler / total # travelers) *100%	Progress report (Annually)	
Proportion national IHR capacities based on JEE	Out put	Proportion	Evaluation 5 year	
Proportion national IHR capacities based on SPAR assessments	output	Proportion	Assessment report (Annually)	
Number medical laboratories accredited to relevant ISO standards	Output	Number	Assessment report (Annually)	

Indicators	Indicator	Formula	Means of	Risks and
	level		verification	Assumption
Number of laboratories with SLIPTA 1 star	Process	Number	Progress report	
level and above			(Annually)	
Proportion of laboratories having basic	Process	(Number of Labs with Basic LQMS	Progress report,	
quality management system implemented		implementation / Total Number of Labs) *100	Assessment report	
Duran auticus of accetous auticfortion local	0	(No. contract of a contract of a decistor of a contract of a decistor of a contract of a decistor of a decision of a decistor of	(Quarterly)	
Proportion of customers satisfaction level	Outcome	(Number of customers satisfied with lab	Survey (2 years)	
in laboratory services		services/total number of Customers who got services in the lab) *100		
Proportion of laboratories providing		(Number of labs providing testing services per	Evaluation 2-3 years	
standardized laboratory testing services as	Output	national standard/total number of functional	Evaluation 2-5 years	
per national standard	Output	labs) *100		
The proportion of laboratories networked		(Number of laboratories networked to	Evaluation 2-3 years	
to specimen referral linkage and testing	Output	specimen referral linkage and testing services /		
services	Catpat	total number of functional laboratories) * 100		
Number of laboratories with AMR	Output	Number	Quarter based	
surveillance system (Advanced				
Microbiology)				
The proportion of major laboratory	Output	(Number of downtime data per year / total	Evaluation 2-3 years	
equipment with less than 5% downtime		number of functional major lab equipment)		
per year		*100		
The proportion of BSC and Negative	Output	(#of BSC and Negative pressure system	Evaluation 2-3 years	
pressures systems maintained and		maintained and validated / total number of		
validated		BSC and Negative pressure system) *100		
The proportion of laboratories at which	Process	(#of labs biosafety and Biosecurity system	Evaluation 2-3 years	
basic biosafety and biosecurity		implemented / Total number of functional		
requirements implemented  The proportion of laboratories enrolled in	Output	labs) *100 # Laboratories enrolled in PT and or Random	Accocomont report	
PT and or Random Blinded Rechecking	Output	Blinded Rechecking Schemes/ Total # of	Assessment report (annually)	
Schemes		laboratories	(ailiualiy)	
Julienies		เล่มปาสเปาเช่ง		

Indicators	Indicator level	Formula	Means of verification	Risks and Assumption
Proportion of laboratories with >80 % performance in PT and or Random Blinded Rechecking	Output	# Laboratories with >80 % performance in PT and or Random Blinded Rechecking/Total # of laboratories	Assessment report (annually	
Number of accredited EQA-PT types per ISO 17043 standards	Output	Number	Assessment report (annually	
Proportion of labs using electronic LMIS that is Interoperable with facilities HIS and national data repository or DHIS2	Outcome	# Labs using electronic LMIS that is Interoperable with facilities HIS and national data repository/ Total # of laboratories	Evaluation 2-3 years	
Number of technical reports produced	Output	Number	Progress report (Annually)	
Number of publications produced in peer- reviewed journals	Output	Number	Progress Report (Annually)	
Number of scientific evidence dissemination workshops (Thematic area Specific)	Output	Number	Progress report, proceeding, (Annually) Dis-aggregated by directorate or thematic area.	
Number of scientific evidence dissemination produced documentary and Broadcasted programs	Output	Number	Progress report (Bi- annually	
Number of evidence synthesis (systemic review, meta-analysis, Health Technology Assessment, Policy brief, scoping review, rapid review, Issue brief, and other indepth analysis	Immediate Outcome	Number	Progress report (Bi- Annually)	
Number of books and books chapters	Output	Number	Progress report (Every two Years)	
Number of diagnostics and health technologies assessed, evaluated, and validated	Output	Number	Progress report (Annually)	

Indicators	Indicator	Formula	Means of	Risks and
	level		verification	Assumption
the proportion of evidence-based	Immediate	(# of publication distributed/# of generated	Evaluation (2-3 years)	
information generated and disseminated	Outcome	evidence produced in specific period) *100%		
Number of scientific evidence dissemination conference /congress	Output	Number	Progress report (Every 2 years)	
Number of scientific journals produced (Ethiopia Journal of Public Health and Nutrition)	Output	Number	Progress report (Annually)	
the proportion of publication, published in peer-reviewed journals among produced technical reports	Output	# of published publication in peer-reviewed journals/ total # of the published publication	Assessment report (2-3 years)	
Number of articles presented in scientific conferences	Output	Number	Assessment report (Bi annually), proceeding,	
# Of sub-Saharan countries using EPHI as regional hub for BoD estimate	outcome	Number	progress report (annually)	
# Number of assessment reports of indicators (SDG/HSTP) tracked using burden of disease estimates	output	Number	Assessment report (annually)	
the proportion of synthesized evidence- based on BoD estimates	output	# Of synthesized evidence/total # of selected BoD estimates	Assessment report (2-3 years)	
The proportion of developed data science techniques, advanced statistical and mathematical models, and forecasting techniques	Process	# Of developed data science techniques, statistical and mathematical models and forecasting techniques/ # of identified data science techniques, statistical and mathematical models and forecasting techniques	Assessment report (2-3 years)	
Number of developed and/or customized computational tools	Output	Number	Progress report (Annually)	
Number of deployed platforms, systems, visualization dashboards and libraries, portals, and data communication channels	Output	Number	Progress report (Annually)	

Indicators	Indicator	Formula	Means of	Risks and
	level		verification	Assumption
the proportion of executed data science techniques, advanced statistical and mathematical models, and forecasting techniques	Output	# of executed data science techniques, advanced statistical and mathematical models and forecasting techniques/ # of identified data science techniques, advanced statistical and mathematical models and forecasting techniques	Assessment report (2-3 years)	
Number of data sets archived to the national health data repository	outcome		Progress report (quarterly)	
Number of data shared to national and international organizations	outcome	Number	Progress report (quarterly)	
Number of HIS's interoperable and interconnected within EPHI and across regions	Outcome	Number	Progress report (Annually)	
Proportion of woredas with functional multi sectorial coordinating platforms for PHEM Purpose (regular meeting, veterinary and environmental sector	Output	# Woredas with functional multi sectorial coordinating platforms/total number of woredas	Assessment report (Annually)	
The proportion of PHEOCs at national and sub-national clusters which are ready for managing potential emergencies	Output	# Of PHEOCs at national and sub-national clusters are ready for managing potential emergencies/Total number of region and sub regional clusters	Assessment report (Annually)	
The proportion of staffs who were satisfied on existing transparency and accountability	outcome	# of staffs who were satisfied with the existing transparency and accountability/total number of staff*100	Evaluation 2-3 years	
% of allocated and mobilized budget	output	Amount of budget mobilized/ amount of budget mapped (budget demand)	Assessment report (annually)	
The proportion of the utilized budget	output	Amount of budget utilized / amount of budget allocate(mobilize)	Assessment report (annually)	
The proportion of procured and availed goods and services (by type)	output	of procured and availed goods and services /total number of requested goods and services	Assessment report (annually)	

Indicators	Indicator level	Formula	Means of verification	Risks and Assumption
The proportion of employees/staffs who achieved best performance score above 95%	outcome	# of employees/staffs who achieved best performance score above 95%/total # of employees/staffs	Progress report (Annually)	
# of internal human resource staffs who took short- and long-term training	output	Number	Assessment report (annually)	
# of external workforce who took Short term training	output	Number	Assessment report (annually)	
# of health workforce trained with CPD program	output	Number	Assessment report (annually)	
# of standardized modules for short-term & CPD training	output	Number	Assessment report (annually)	
# of public health information broadcasted sessions/events channeled to the general public through different channels	output	Number	Assessment report (quarterly)	
Number of forums organized by the institution (disaggregated by wings)	process	Number	Assessment report (annually)	
# of established regional and international level collaborations and partnerships	output	Number	Assessment report (annually)	
The proportion of maintained collaborations and partnerships	output	# of maintained collaborations and partnerships/total of collaborations and partnerships	Assessment report (annually)	

**Annex Table 3: Five Years Detail Activities Plan** 

Major Activities	Justification and Scope	Specific Activities	Un	Base		Year			
			it	line	20/21	21/22	22/23	23/24	24/25
	This major activity covers the identification and prioritization of existing and emerging health issues and their economic aspects that need evidence. It also includes capacity building on health prioritization.	Conduct annual evidence demand assessment of MOH, RHB, and Partners	#	1	1	1	1	1	1
Setting national health		Facilitate the prioritization of national health problems for evidence synthesis through review of scientific and program documents and consultative workshops	#	1	1	1	1	1	1
priorities for evidence synthesis		Establish collaboration with international /national institutions expertise in health priority setting and evidence use on capacity building and technical support	#	1		1		1	
		Identify national hot/emergency national health-related issues such as COVID, GERD	#		1	1	1	1	1
		Prepare a cost-effectiveness analysis database (registry)*	%	0		25%	50%	75%	100 %
Synthesizing evidence on	This major activity covers the synthesis of demand-driven high-quality evidence that helps inform national health policy and practice	Develop protocol/term of reference on evidence synthesis priorities to guide data mapping, organization, integration, and analysis	#	9	11	13	15	17	19
identified health priorities		Facilitate visualization/ dashboard use	#	9	11	13	15	17	19
		Produce evidence and or issue briefs	#	9	11	13	15	17	19
		Produce manuscripts	#	7	9	11	13	15	17
		Publish peer-reviewed articles	%	35%	40%	45%	50%	55%	60%
Advancing evidence			#	6	6	12	15	18	22

Major Activities	Justification and Scope	Specific Activities	Un	Base			Year		
	· ·	ļ ·	it	line	20/21	21/22	22/23	23/24	24/25
translation and use	The major activity incorporates the	Facilitate evidence communication	%		100	100	100	100	100
	dissemination and communication of	through either of the different outlets			%	%	%	%	%
	synthesized evidence to potential	(workshop, broadcasted media, and	%	-	50%	55%	60%	65%	70%
	stakeholders and the general public. It extends to monitoring the utilization of the evidence by the stakeholders for informed decisions and practice.	scientific conference) Facilitate evidence use for decision by MOH, RHB, and Partners Track, verify and measure the use of evidence for decision, policy framework, and public health practice. Conduct advocacy on the culture of evidence use	#		3	3	3	3	3
Developing working guidelines	This major activity focuses on developing and revising working guidelines that are used to guide the	Develop roadmaps/guidelines for national health priority setting, evidence synthesis, and evidence translation;	#	1	1				
	evidence synthesis, evidence synthesis, and evidence translation and communication. It also covers the use of evidence for informed decisions and practices.	Revise roadmaps/guidelines for national health priority setting, evidence synthesis, and evidence translation;	#	0	1				
Understand/analyzed and prioritize in-country evidence and health technology needs and prioritize		Health technology Assessment brief	#		1	2	2	3	3
Make data systems interoperable and interconnected	Creating interoperable and interconnected data systems to foster real-time reporting, real-time data collection and sharing, and integrated analyses	Creating Data repository and tracking platform		4	4	3	3	4	
Ensure data governance to enhance open data system and open data access	Developing governance systems and structures including establishing data governance council to enhance open	Developing data hub strategy Develop governing document for the implementation of FAIR data principle		3	1				

Major Activities	Justification and Scope	Specific Activities	Un	Base			Year		
			it	line	20/21	21/22	22/23	23/24	24/25
	data system and open data access in relation to data standards, research and analytics, MoU's and access policies, technology	(Findable, accessible), interoperable and reusable) Develop a guideline for data digitization, health information systems Developing health data regulation Establish data governance council				1	4		
		Data storage governing document		_			1		
Digitization/automation of data systems and regular update	Fully automate data sharing, prospective data archiving (research), Solution for enterprise Resource Planning Creating automated keyword extraction tools to archive the keywords into the database, Metadata extraction, and keywords.	Creating automated data systems	#	7	1	1	1	1	1
Advancing data infrastructures and data security systems	Improved data infrastructure capable of supporting big data analytics, heterogeneous and integrated data analytics, high-performance computing, advanced analytics including machine learning, automated backup, and up to date data security	Establish high computation power and networked systems	#	1	1				
Create national and continental health data hub for seamless data sharing between diverse endpoints	Establish data hub and standard health data repository having national and continental purposes in African countries using DHIS2 platform, East	Create practical and scalable national health data hub (data from EPHI, IHME, NGO, DHIS2, CSA, Research institutes, metrology, traffic data, universities)		-	1	1	1	1	
	African and Nile basin countries, and Counties under African in-depth network (HDSS)	Updating and supporting existing systems		-	1	1	1	1	
Data sharing for a more open		Sharing data, Reduce ToT	#	27	40	50	60	70	80
research landscape, improved research integrity, innovation, and discovery		Data Mapping and archiving	#	118	75	50	50	50	50
Harnessing Data Science, Machine Learning (ML)/Artificial		Building and updating mathematical and statist models, disease intelligence		4	3	5	6	1	-
Intelligence (AI), big data		Forecasting/prediction/projection		2	2	2	-	-	-

Major Activities	Justification and Scope	Specific Activities	Un	Base			Year		
			it	line	20/21	21/22	22/23	23/24	24/25
analytics for health and fostering		Integrated and triangulated analyses		5	7	9	11	13	15
public health intelligence		Geospatial analyses		-	5	7	9	11	15
		Cutting edge analytic techniques and methods		4	3	-	-	-	-
		Visualization and dashboard		4	6	8	12	14	16
Produce high-quality, relevant,		Systematic Review	#		1	1	1	1	1
and up-to-date synthesized research evidence		Scoping review	#			1	1	1	1
research evidence		Policy brief	#		1	1	2	2	2
		Rapid Evidence Review	#		4	5	5	7	9
		Evidence briefs	#	10	12	16	20	24	30
		Translated evidence	#	6	8	10	12	14	16
		Publications	#	4	8	12	16	20	24
		Technical reports	#	3	4	5	6	7	8
Review research proposals	This major activity covers providing independent guidance, advice, and	Receive research proposals in health and health-related areas	#	340	85	85	85	85	85
	decision in the form of ("approval/minor change/resubmission/disapproval") on	conducts a scientific and ethical review of the protocols	#	340	85	85	85	85	85
	health and related research protocols.	Gives independent decision in a form of Approved, minor change, resubmission, and disapproved	#	340	85	85	85	85	85
Monitor research activities	This major activity conducts to protect research integrity and will apply in	Monitor approved research protocols by progress and final reports	#	16	4	4	4	4	4
	selected research projects.	Conduct supportive monitoring supervision of approved research projects during training and fieldwork/data collection.	#	40	10	20	40	60	85
Estimating National, sub- national and local burden of diseases (BoD) and injuries	Producing profiles and health atlas for Health and Demographic Surveillance Sites, DHIS2 by health facility and Health profile at national and sub-national levels with GBD results.	Estimating Sub-national BoD			1	1		1	

Major Activities	Justification and Scope	Specific Activities	Un	Base			Year		
	· ·	`	it	line	20/21	21/22	22/23	23/24	24/25
Develop capacity and		Capacity building on policy brief preparation	#			1	2	3	3
infrastructure for use of evidence in informing health policy and		Training on rapid response service	#			2	2	2	2
practice		Orientation on rapid response Service	#			1	1	1	1
		Embedded support(mentorship)	#			1	1	1	1
Disseminate synthesized evidence Scientific workshop		Disseminate synthesized evidence on Scientific workshop	#		1	1	1	1	1
and congress, Broadcasted scientific programs,		Conduct Survey and surveillance on HIV and related	#	3	12	14	15	18	18
Conduct research and		Operational research on HIV and TB	#	-	2	4	5	5	5
surveillance on communicable diseases (Viral,)		Conduct Health Technology assessment on TB and HIV technologies	#	3	3	3	5	5	5
Identify national public health gap on Communicable disease	National Elimination programs on Malaria and neglected tropical diseases (evaluation and monitoring,	Malaria elimination program: surveillance, evaluation, and implementations of program interventions	#	1	0	1	0	1	0
	Surveillance, diagnosis and treatments efficacy)	Diagnostic techniques: molecular and genomic surveillance on drug resistance of malaria, genomic epidemiology, the genomic sequence of plasmodium falciparum and vivax.	#	0	1	0	1	0	1
		Foci investigation and identification, Mass screening, and passive screening of malaria in malaria hotspot areas of Ethiopia	#	3	0	2	1	1	1
		Surveillance of pfHRP2/3 gene deletion, G6PD and Duffy coat of P. vivax in Ethiopia	#	0	1		1		1

Major Activities	Justification and Scope	Specific Activities	Un	Base			Year		
			it	line	20/21	21/22	22/23	23/24	24/25
		Impact, coverage and mapping of NTDs intervention programs, transmission break and elimination	#	3	1	2	1	2	2
		Surveillance of AMR-Malaria infection and transmission dynamics	#	1	1	1	1	1	1
Conduct research and surveillance on communicable diseases (malaria)	Malaria elimination: diagnosis and treatment research agendas	Conduct on Malaria drug resistance surveillance: microscopy, molecular and Genomic Epidemiology, genomic sequence pf and pv, and genetic diversity of plasmodium falciparum and vivax in Ethiopia. Evaluation of Safety, efficacy and quality of drugs study of malaria.	#		0		1	1	1
		Prevalence of drug resistance markers	#	0		1		1	
		Asymptomatic malaria: implication of diagnosis for malaria elimination	#	1	0	1	0	1	0
		Performance and competence evaluation of microscopy, RDTs, and RT-PCR	#		1	1			
Conduct Neglected tropical diseases elimination strategic research priorities	Ethiopia is estimated to have the highest burden of trachoma, podoconiosis, and cutaneous leishmaniasis in sub-Saharan Africa	Impact assessments, Mapping, and treatment coverage studies on Onchoceciarisis, and Leishmaniasis elimination program	#	1	-	1	-	2	1
	(SSA), the second-highest burden in terms of ascariasis, leprosy, and	Evaluate new and enhanced diagnostic tools	#	1	-	1	1	1	1
	visceral leishmaniasis, and the third- highest burden of hookworm.	transmission break modeling on Schisto/STH in Ethiopia	#	1	-	1	1	-	-
	Infections such as schistosomiasis, trichuriasis, lymphatic filariasis, and	Assessment of unmapped districts on Onchocerciasis	#	1	-	-	1	1	-
	rabies are also common. A third of Ethiopians are infected with ascariasis, one quarter is infected	Impact assessments, Mapping, and treatment coverage studies on LF elimination program	#	1	1	1	1	1	1

Major Activities	Justification and Scope	Specific Activities	Un	Base			Year		
			it	line	20/21	21/22	22/23	23/24	24/25
	with trichuriasis and one in eight Ethiopians lives with hookworm or is	National LF elimination program outcome validation survey	#	-	-	1	-	1	-
	infected with trachoma. However, despite these high burdens of	Drug resistance survey on Trachoma and Onchoceciasis elimination program	#	-	-	1	1	1	1
	infection, the control of most NTDs in Ethiopia is in its infancy.	Surveillance on epidemiological and entomological of LF in Ethiopia	#	-	-	1	-	1	-
	ā	Leishmaniasis Epidemiology of prevalence and mapping	#	-	-	1	-	1	-
Assessment, evaluation, and validation of diagnostics and health technologies	Assessment and evaluation of elimination and diagnosis tools on malaria and neglected tropical	Assess and evaluate new diagnostic technologies for malaria elimination programs	#	1	-	-	1	-	-
	diseases	Assess and evaluate new diagnostic technologies for neglected tropical diseases elimination programs	#	1	-	1	-	1	-
Conduct research and	Public health surveillance is the	Develop AMR surveillance protocol	#	1	2	2	3	4	4
surveillance on communicable diseases (Viral, Bacterial,	"continuous, systematic collection,	Produced AMR surveillance technical report	#	1	2	2	3	4	4
Parasitic, rickettsia and fungal)	analysis and interpretation of health- related data needed for the planning,	Conduct monthly mentorship for AMR sentinel sites	#		9	16	16	20	24
	implementation, and evaluation of	Confirmatory testing for the isolated priorities pathogen	%		10%	10%	10%	10%	10%
	public health practice. Conduct	Conduct ECHO session	#		52	52	52	52	52
		Capacity building for AMR sentinel sites	#		9	16	16	20	24
	research on Antimicrobial Resistance	Conduct supportive supervision using	Ro		4	4	4	4	4
	(ESBL, CRE, MRSA, VRSA	standard assessment tool.	un d						
	,carbapenemase etc) on the selected priority pathogens.								

Major Activities	Justification and Scope	Specific Activities	Un	Base			Year		
			it	line	20/21	21/22	22/23	23/24	24/25
Conduct National bacterial	Bacterial meningitis is one of the	Expand surveillance sentinel sites	#	9	0	7	0	4	4
meningitides surveillance.	most feared infectious diseases of								
	children and epidemic meningitis can								
	have a devastating impact on entire	Conduct confirmatory test using molecular	%		100	100	100	100	100
	populations. Until recently, antibiotic	plat form.	/0		100	100	100	100	100
	treatment of cases, and, in some	plat form.							
	situations, chemoprophylaxis of								
	contacts, was the only means of								
	control. So, Meningitis surveillance	Produced Meningitis surveillance technical	#	1	1	1	1	1	1
		report							
	decision-makers and programmers.								
	Conduct research on gastrointestinal	Develop surveillance protocol	#		2	3	3	4	4
	pathogens, Sexually transmitted	Develop survemance protection			_			•	·
	infections, upper and lower								
		Produced technical report	#		2	3	3	4	4
	respiratory disease, urinary tract								
	infection from selected hospitals at								
	national level								
Conduct research on Fungal	Conduct research on medically	Develop protocol	#	-	2	3	3	4	4
diseases	important fungal disease. Fungal								
	diseases studies in the lungs are often								
	similar to other illnesses such as								

Major Activities	Justification and Scope	Specific Activities	Un	Base			Year		
			it	line	20/21	21/22	22/23	23/24	24/25
	bacterial or viral pneumonia. Some	Produced technical report	#	-	2	3	3	4	4
	fungal diseases like fungal meningitis								
	and bloodstream infections are less								
	common than skin and lung								
	infections but can be deadly.								
	Conduct research on emerging and	Develop protocol	#	-	1	1	1	1	1
	re-emerging bacterial etiologic	Produced technical report	#	-	1	1	1	1	1
	agents.								
conduct research on animal,	Undertaking interdisciplinary studies	Conducting research and surveillance on	#	1	2	3	3	4	4
human, and environment	on priority health and nutrition issues for evidence-based information	rabies							
health interface (One Health	generation, translation and	Conducting research and surveillance on	#	1	1	2	2	2	3
approach)	utilization for policies, programs, public education.	anthrax							
	Strengthen one health plat form for	Conducting research and surveillance on	#	1	1	1	2	2	2
	scientific evidence generation and interventions on interests of national	brucellosis							
	zoonotic disease	Conduct research and surveillance on AMR	#	1	1	2	2	3	3
		Conduct research and surveillance on	#	1	1	2	2	3	3
		re/emerging zoonotic disease							
		Conducting research on G.worm and other	#	1	1	1	2	2	3
		parasitic zoonosis							

Major Activities	Justification and Scope	Specific Activities	Un	Base			Year		
	·		it	line	20/21	21/22	22/23	23/24	24/25
		Laboratory animals produced and	%	100	100	100	100	100	100
		distributed as per demand (Rate,							
		Mosquito etc. )							
Conduct research and		Conduct national survey on injuries	#	-	-	-	1	-	-
surveillance on injuries and multi hazard issues.		Conduct national survey on hazard issues	#	-	-	-	-	1	-
conduct research on animal, human, and environment health interface (One Health approach)		Conduct survey on Knowledge, attitude and practice towards animal human disease in Ethiopia	#	-	-	-	-	-	1
Compile data repository on medicinal plants, another source of traditional medicine, and traditional practices	This activity includes systematic exploration and documentation of indigenous knowledge of traditional medicine practice, and pharmacological activity,	Documentation on traditional medicines \from Indigenous Knowledge & scientific publications (efficacy, safety, chemical constituents, and quality) of non-communicable diseases	#	-	-	-	-	-	1
	ethnomedicinal uses, phytochemistry, and physicochemical parameters of medicinal plants.	Documentation on traditional medicines from Indigenous Knowledge & scientific publications (efficacy, safety, chemical constituents, and quality) of communicable diseases	#	-	-	-	-	-	1
Studies on the trends of drug prescription and adherence	In this activity, the detection, assessment, and prevention of	Studies on trends of drug prescription and patient adherence for medication	#	-	-	-	-	-	1
for the patients, and Pharmacovigilance to monitor drug reactions	adverse effects or any other drug- related problem are studied. It aimed to enhance patient care and patient safety and to support public health programs providing reliable,	Studies on detection, assessment, and prevention of adverse effects or any other drug-related problems.	#	-	-	-	-	-	1

Major Activities	Justification and Scope	Specific Activities	Un	Base			Year		
	·		it	line	20/21	21/22	22/23	23/24	24/25
	balanced information for the effective assessment of the benefit-risk profile of medicines to ensure the safe use of prescribed medicine. And also access patient adherence to the								
	prescribed medicine.								
Capacitate training healers to	Capacity building through training	Number of Traditional healers trained	#	50		100	100	100	200
improve the health care delivery	encompasses the training of traditional healers to improve	Number of a training program organized for Traditional healers training	#			2	2	2	4
	standardized traditional medicine, health service, experience sharing, ethical practice, and supporting research and development initiatives on traditional medicine.	Training of Trainers of Trainees (TOT) for the training of traditional healers	#			10	10	10	20
Conduct research and	Nutrition research has undergone	National micronutrient survey	#	-	1	-	-	-	-
surveillance on nutrition	revolutionary changes with a move away from a focus on single nutrients	National Nutrition Program (NNP-II) evaluation study	#	-	1	-	-	-	-
	to an assessment of overall dietary	National food consumption Survey	#	-	1	-	-	-	-
	intake. Furthermore, there has been	Nutrition education	#	10	10	10	10	10	10
	a realization that not everyone responds in the same way to dietary	Feasibility of introducing egg powder to families in Ethiopia	#	-	1	-	-	-	-
	interventions and the concept of	Food-Based Dietary Guideline	#	-	1	-	-	-	-
	personalized or precision nutrition has emerged. So, research on	Sustainable Undernutrition Reduction in Ethiopia (SURE) Coverage Survey	#	1	1	-	-	-	-
	nutrition brings strong evidence for programmers and user communities.	Product Development and Sensory Evaluation	#	2	1	1	1	1	1

Major Activities	Justification and Scope	Specific Activities	Un	Base			Year		
		·	it	line	20/21	21/22	22/23	23/24	24/25
		Food Technology Development and Or Adaptation	#	-	1	-	1	-	1
		Food Shelf-Life evaluation	#	-	1	1	1	1	1
		Updating Ethiopian Food Composition Table	%	-	25	50	25	-	-
		Designing Industrial Production of Ethiopian Traditional Foods	#	-	-	1	1	1	1
		Food Quality Assessment of Imported Food Product	#	-	-	1	1	1	1
Conduct food safety and	Evaluation of the treatment efficacy	Study the microbial quality of source water	#	-	-	1	-	-	-
microbiological research	of drinking water utilities  Molecular characterization and	Study the physicochemical quality of source water	#	-	-	-	1	-	-
	antimicrobial resistance Risk Assessment using	Comparing the WSP approaches of Ethiopia to other eastern African countries	#	-	1	-	-	1	-
	qualitative/semi-Quantity/QMRA approaches at water utilities and at the household level.	Comparing the WQM approaches of Ethiopia to other eastern African countries	#	-	-	-	-	1	-
		Studying the treatment efficacy of AAWSA	#	-	-	-	1	-	-
	Enteric pathogen study	Molecular and AMR study of isolated from source water samples	#	-	-	-	1	-	-
	Risk Estimates of non-typhoidal salmonella in raw beef using quantitative microbial risk assessment in Ethiopia	Molecular and AMR study of isolated from food samples	#	-	-	1	-	-	-
	Study on food safety, Hygiene, and quality	QMRA study at water utilities	#	-	-	-	1	-	-

Major Activities	Justification and Scope	Specific Activities	Un	Base			Year		
	·	<u> </u>	it	line	20/21	21/22	22/23	23/24	24/25
	National Food safety and quality risk Analysis	QMRA study at the household level	#	-	-	1	-	-	-
	National Food safety system survey and surveillance	Study on enteric pathogen their AMR	#	-	-	1	-	-	-
	Strength National food safety Laboratory	Study on non-typhoidal salmonella	#	-	-	1	-	-	-
		Food and waterborne microbiological research on priorities pathogens	#	1	-	-	1	1	1
	Evaluation of the treatment efficacy of drinking water utilities	Study on microbial and chemical and allergens on high and medium risky food products.	#	-	-	1	-	-	-
	Molecular characterization and antimicrobial resistance	Assess the Current HACCP Based food safety system implementation in Catering Sectors	#	-	-	1	-	-	-
		Food microbiology laboratory Accreditation	#	-	1	-	-	-	-
	Risk Assessment using qualitative/semi-Quantitive/QMRA approaches at water utilities and at the household level.	Establish a Food safety laboratory at the regional level	#	-	-	-	-	2	2
Conduct research on food science and technology		Product Development and Sensory Evaluation	#	2	1	1	1	1	1
		Food Technology Development And Or Adaptation	#	-	1	-	1	-	1
		Food Shelf-Life evaluation	#	-	1	1	1	1	1
		Updating Ethiopian Food Composition Table	%	-	25	50	25	-	-

Major Activities	Justification and Scope	Specific Activities	Un	Base			Year		
	·	·	it	line	20/21	21/22	22/23	23/24	24/25
		Designing Industrial Production of Ethiopian Traditional Foods	#	-	-	1	1	1	1
		Food Quality Assessment of Imported Food Product	#	-	-	1	1	1	1
Conduct Research on environmental health and	As the department of environmental health-focused mainly on disease	Conduct researches on water quality, its determinants	#	1	2	1	1	1	1
non-communicable disease issue	prevention and control resulting from determinants of environmental	Conduct researches on WaSH associated diseases and determinant factors	#	-	1	1	1	-	-
	sanitation and hygiene, conducting researches on these determinants is	Conduct researches on foodborne diseases and associated factors	#	-	1	-	1	-	1
	key to reduce public health problems by creating a conducive environment.	Conduct researches on air quality and its health impact	#	3	1	2	-	2	1
	Therefore, ensuring food safety, water, and air quality, enhancing	Conduct researches on infection prevention and control	#	-	1	1	1	1	1
	infection prevention activities, and reducing many food and waterborne	Conduct research on environmental determinants of antimicrobial resistance	#	-	1	1	1	1	1
	diseases will be the scope of this strategic plan of the environmental	Conduct researches on solid and liquid waste management practices	#	-	-	1	-	1	-
	health department. On the other hand, the emergence of	Conduct research on rural housing, acute respiratory health	#	-	2	1	2	-	-
	several non-communicable diseases in Ethiopia has triggered the need for	Conduct researches on occupational health and safety practices	#	2	-	1	1	1	1
	comprehensive public health research. The prevalence of non-communicable diseases such as	Conduct research on risk assessment of chemicals on the environment and human health	#	1	1	1	-	1	1
	chronic respiratory diseases, renal diseases, and mental health	Conduct research on determinants of chronic respiratory health	#	-	-	1	1	1	-

Major Activities	Justification and Scope	Specific Activities	Un	Base			Year		
		·	it	line	20/21	21/22	22/23	23/24	24/25
	problems among others are setting the health sector in dichotomy	Conduct research on determinants of renal disease	#	-	-	-	1	1	
	altogether with the already pressing burden of communicable diseases.	Conduct research on determinants of mental health	#	-	-	1	1	1	1
Conduct in-depth analysis and evidence synthesis on	This major activity covers the in- depth analysis and evidence	Develop, dialogue, and disseminate policy briefs onhealth system questions	#	-	1	1	1	1	1
different research agendas	synthesis on priority health system agendas that will be conducted and disseminated for policy-making	Develop and disseminate evidence briefs/ issue brief/rapid review onhealth system/ questions	#	-	1	1	1	1	1
	decisions and the scientific community.	Develop and disseminate systematic review, meta-analysis, and in-depth analysis onhealth system/reproductive health questions	#	-	1	1	1	1	1
		Conduct data triangulation and modeling for health care	#	-	1	2	2	2	2
Conduct evidence	This major activity covers the	Conduct Stakeholder dialogue	#		1	1	2	2	2
dissemination, promotion for end-users and translators.	dissemination and promotion of synthesized evidence on priority health system agendas and promotion for end users.	Translate and disseminate evidence-based information on health system/reproductive health using DHIS <sub>2</sub>	#		1	1	1	1	1
Identify national public health research priorities agenda through analysis of gap	This major activity covers the identification and formulation of the national health system research priorities agenda.	Analyze and identify the research in the areas of the health system and setting priorities research agenda in the country	#	-	1	-	-	-	1
Developing evidence-based	The internal strengths and	Developing evidence-based strategy	#	-	1	-	-	-	-
strategies and roadmaps	weaknesses, as well as external opportunities, and threats (SWOT)	Developing evidence-based roadmap	#	-	1	-	-	-	-

Major Activities	Justification and Scope	Specific Activities	Un	Base			Year		
			it	line	20/21	21/22	22/23	23/24	24/25
	will be analyzed to design an evidence-based strategy and road map of Health System Research of Ethiopia.								
Disseminate synthesized evidence Scientific workshop and congress, Broadcasted scientific programs,	This major activity covers disseminated evidence through a scientific workshop organized by the health system and reproductive health research directorate	Disseminate synthesized evidence on Scientific workshop	#	-	-	1	1	1	1
Conduct research on health care services delivery	Assessment of the availability, readiness, provision, coverage, quality, accessibility, affordability,		#	-	1	-	-	-	-
	equity, and outcomes of health care services, resources, and across	Assessment of quality of health care services, health outcomes.	#	-	-	-	-	-	1
	different levels of the health care. Including maternal and child health	Availability, readiness, provision of health care services (SARA)	#	-	-	1	-	-	1
	services, Sexual and reproductive health researches, NCDs, Infectious diseases, etc.	Health system factors responsible for the unmet need for health services, utilization, coverage, outreach, referral, barriers to health service care,	#	-	-	1	-	-	1
		Quality of Care Network (QCN)	#	-	1	-	-	-	-
		Health service provider performance	#	-	-	-	1	-	-
		Post measles campaign coverage survey"	#	-	1	-	-	-	-
Conduct research on human	This major activity covers the	Health workforce census /audit	#	-	-	1	-	-	-
resource for health	following focus areas, not limited to:	Workload assessment and its impact on health worker performance	#	-	-	1	1	-	-

Major Activities	Justification and Scope	Specific Activities	Un	Base			Year		
			it	line	20/21	21/22	22/23	23/24	24/25
	<ul> <li>National auditing /assessment of HRH, retention, regulations,</li> </ul>	Knowledge, Satisfaction, motivation, and effectiveness of HRH in the health sector	#	-	-	1	-	-	1
	<ul> <li>workload &amp; its impact on health worker performance</li> <li>Satisfaction, motivation, and effectiveness of HRH in the health</li> </ul>	Assessment of the availability, Strategies for HRH retention, Impediment to HRH policies and regulations in the health sector.	#	-	-	1	-	-	1
	<ul><li>sector</li><li>Impact of different models of task</li></ul>	Health care workers and support staffs work risk assessment and management	#	-	-	-	1	-	-
	shifting on health sector performance.  • Assessment on Health professional curriculums	Impact of different models of task shifting on health sector performance	#	-	-	-	1	-	1
Conduct research on health information system	This major activity covers the following focus areas, not limited to: •Health data quality, utilization, and	Health Data quality, utilization, and collection mechanisms for program planning and implementation.	#	-	1	1	1	1	1
	health management information system •Status, effectiveness, reliability of	Status, effectiveness, reliability of HMIS DHIS and other data systems for the health care system.	#	-	1	1	1	1	1
	health information system and other data in the health care system.	Utilization of health information for decision making	#	-	1	1	1	1	1
Conduct research on pharmaceutical products and technologies availability,	This major activity covers the following focus areas:  •Assessment of supply chain	Assessment of supply chain management, Determinants of medical and pharmaceutical products stock-outs	#	-	1	-	-	-	-
access, quality, and utilization	management, determinants of	Rational utilization of medical and pharmaceutical products.	#	-	-	1	-	-	-

Major Activities	Justification and Scope	Specific Activities	Un	Base			Year		
			it	line	20/21	21/22	22/23	23/24	24/25
	medical and pharmaceutical products	Patient safety, Pharmaco-vigilance,	#	-	1	-	-	-	-
	stock-outs	Medication errors, interaction with a							
	•Laboratory and diagnostic researches	health care provider, patient satisfaction							4
		Pharmaceutical Equipment Inventory	#	-	-	-	-	-	1
	•Patient safety, pharmaco-vigilance,	Health Technology assessments	#	-	-	-	-	1	-
	Medication errors, interaction with a	Ethiopian Cold Chain Equipment Inventory	#	-	1	-	-	-	-
	health care provider, patient satisfaction  • Health Technology assessments	Impact of health reforms on health systems performance.	#	-	-	-	1	-	1
Conduct research on health care financing	This major activity covers the following focus areas, not limited to: •Cost-benefit and cost-effectiveness analysis of health care services, and economic burden of diseases	Determination & evaluation of costs, and economic Evaluation	#	-	1	3	2	2	3
	<ul> <li>Willingness and capacity to pay, cost-sharing, price regulation, prices, equity in access, demand for health services</li> <li>Health saving accounts and health insurances</li> </ul>	Willingness to pay, cost-sharing, price regulation, prices, equity in access, demand for health services	#	-	-	1	1	1	1
	• Health care financial catastrophic effect	Health saving accounts	#	-	-	1	1	1	1
Conduct research on health	This major activity covers the	Data-Informed Platform for Health (DIPH)	#	-	1	-	-	-	-
leadership and governance/stewardship	following focus areas, not limited to:	Strategies for community engagement in the implementation of health programs.	#	-	-	1	-	1	-

Major Activities	Justification and Scope	Specific Activities	Un	Base			Year		
	·	·	it	line	20/21	21/22	22/23	23/24	24/25
	•Community engagement in the implementation of health programs. •Impact of health reforms on health	Utilization of research evidence and community needs on health policy formulation	#	-	-	-	1	-	1
	systems performance.	Equity of health system	#	-	-	1	-	1	1
	<ul> <li>Utilization of research evidence and community needs on health decision making</li> <li>Equity and resilient health system</li> </ul>	National Health Insurance, FDA regulation, Regulatory reforms and governance, Health Sector Reform Agenda (BPR, BSC, HAD)	#	-	-	1	-	1	-
	•National health insurance management, FDA regulation, Regulatory reforms and governance, health sector reform agenda (BPR, BSC, HDA)	Research on resilient health system	#	-	-	1	-	1	1
Conduct research on	This major activity covers the	Demographic and Health Survey (DHS)	#	-	-	1	-	-	-
reproductive, adolescent, and community health issues	following focus areas, not limited to: •Research on social determinants of	Research on social determinants of health and other emerging health issues;	#	-	-	1	-	1	-
	health and other emerging health issues; •Perception of the community	Health services for specific populations (Geriatrics health care (60 years and older, Disabilities, Eye, Ear, mouth health)	#	-	-	1	-	-	-
	towards communicable and non- communicable diseases, health care services	Perception of the community towards communicable and non-communicable diseases, health care services	#	-	-	1	-	-	-
	•The interrelationships and policy implications between health and other social domains of human life.	Effective strategies for increasing male involvement in women and child health programs	#	-	1	-	1	-	-
		Community barriers that impede access to health care	#	-	-	1	-	1	-

Major Activities	Justification and Scope	Specific Activities	Un	Base			Year		
	·	·	it	line	20/21	21/22	22/23	23/24	24/25
	•Factors that determine access to health services, especially in marginalized populations	Factors that determine access to health services, especially in marginalized populations	#	-	-	-	1	-	1
	<ul> <li>Community barriers that impede access to health care</li> <li>Community satisfaction with the health system,</li> </ul>	Population health (Morbidity and mortality patterns, Risk factors, Obesogenic environment, Natural or human-induced hazards, etc)	#	-	-	1	-	-	1
	•Population health, health-seeking behavior, determinants of utilization,	Community satisfaction with the health system,	#	-	-	-	-	-	1
	coverage, outreach, referral, barriers to care, equity in access, demand for	Conduct research on different Aspect of family planning	#	-	-	1	-	1	-
	health services	Conduct research on safe motherhood	#	-	-	1	-	1	-
	•Health services for specific populations	Conduct research on abortion and related issues	#	-	1	-	1	-	-
		Conduct research on neonatal health and related issues	#	-	1	-	-	1	-
		Assess gender issues	#	-	-	1	-	-	-
		Conduct research on MM, infant, and child mortality	#	-	1	1	1	1	-
		Prepare policy brief on RH	#	-	1	1	1	1	-
		Prepare alternative policies on RH	#	-	1	-	1	-	-
		Conduct adolescent reproductive health	#	-	1	-	-	-	1
		Conduct assessments on the impact of STD/HIV/AIDS and related issues on adolescents	#	-	-	-	-	-	1
		Assess fertility/infertility and abortion conditions of adolescents	#	-	-	1	-	-	-

Major Activities	Justification and Scope	Specific Activities	Un	Base			Year		
			it	line	20/21	21/22	22/23	23/24	24/25
		Assess adolescent awareness and gender issues	#	-	-	-	-	1	-
Conduct policy, program, strategy, and guideline	This major activity includes evaluating different health policies,	Conduct evaluations on health policy and related frameworks	#	-	-	1	1	-	1
evaluations	programs, & strategies outcomes and impacts. Efficacy, effectiveness, and feasibility of new therapeutic and	Evaluate different health care and nutrition guidelines' implementations/effectiveness	#	-	-	1	-	1	-
	other interventions/programs against priority diseases of the country.	The interrelationships and policy implications between health and other social domains of human life	#	-	-	1	-	1	-
		Efficacy, effectiveness, and feasibility of new therapeutic interventions against Priority diseases of the country	#	-	-	1	-	-	1
		Evaluate Ethiopian public health emergency management performance	#	-	-	1	-	1	-
		Evaluate the effectiveness of laboratory readiness program	#	-	-	1	-	1	-
		Operational Research by Coaching Research (ORCA)	#	-	-	-	1	-	-
		Quality of preventive health: childhood immunization, antenatal and maternal care, child health care, quality of care for chronic conditions	#	-	-	1	-	-	-
		Maternal & New Born Health Service Improvement Program	#	-	-	-	1	-	-
		Evaluation of the Second Generation Health Extension Program's impact on	#	-	-	1	-	-	-

Major Activities	Justification and Scope	Specific Activities	Un	Base			Year		
		1	it	line	20/21	21/22	22/23	23/24	24/25
		health post capacity to prevent, prepare							
		for and respond to							
		Evaluate different vaccination programs	#	-	-	-	1	-	-
		Evaluate diseases eradication programs	#	-	-	1	-	1	-
		Evaluate diseases elimination programs			-	-	1	-	1
		Health system analysis, in-depth analysis, Count down to 2030 Ethiopia	#	-	-	1	-	-	-
		Undertake HSTP-II Midterm and end-term evaluations	#	-	-	1	-	-	1
		Evaluate health sector performance against SDGs targets	#	-	-	1	-	1	-
		Forecasting of the efficiency and effectiveness of the health system	#	-	-	1	1	1	-
		Evaluate NAPHS	#	-	-	1	-	1	-
		Evaluate laboratory master plan	#	-	-	1	-	-	1
Create national and continental health data	This contains in creating national health data hub and data repository	Standard data repository (ICT infrastructure) development	#	1	1	1	1	1	1
hub/data repository with data backup and recovery, for seamless data sharing between diverse endpoints	with data backup and recovery through standard data repository and building standard data security system	Building standard data security system	#	1	1	1	1	1	1
Mapping and archival of prospective & retrospective data sets at	These efforts are mostly aimed at centrally archiving health and health-related datasets at national data	Archival of prospective & retrospective available health and health-related data	#	197	300	350	360	370	380
national & sub-national levels.	management centers. By integrating different sources and reducing	Mapping all possible data sources in all regional Health Bureau	#	0	14	14	14	14	14

Major Activities	Justification and Scope	Specific Activities	Un	Base			Year		
			it	line	20/21	21/22	22/23	23/24	24/25
	duplication of effort, could aid in improving data usage for better	Mapping all possible data sources in NGO s and associations	#	2	43	43	43	43	43
	decision-making. This also allows different researchers to obtain different datasets to perform their research depending on data sharing	Establishing communication, follow- up of all government organizations including NGOs and associations	#	2	57	57	57	57	57
	and management rules.	Creating sustainable systems and using secured electronic data-sharing platforms with all organizations and EPHI directorates for prospective data archival.	#	1	1	1	1	1	1
		Developing data quality monitoring system	#	0	1	1	1	1	1
		Scanning and archiving old documents	#	0	60	40	30	20	20
Digitizing hard copy documents and making	Using various tools to digitize old hard copies and documents and store them in the appropriate place for potential use and decision	Storing all research publications conducted by EPHI staffs using different reference management software	#	0	1700	70	50	30	25
them ready for reuse	making and for historical documentation.	Develop and store the metadata on RTDS depending on the updated guideline.	#	100	150	170	180	190	200
Developing metadata for archived data sets, catalog and index health and health-related data	This covers creating metadata on RTDS and catalog and index health-related data using standard systems on RTDS enhances the open data system for the visibility of data sets to the public.	Developing data quality assurance guidelines	#	0	1	1	1	1	1

Major Activities	Justification and Scope	Specific Activities	Un	Base			Year		
			it	line	20/21	21/22	22/23	23/24	24/25
Enhancing data quality	This is to enhance the quality of all secondary data archived to EPHI by conducting regular data quality assessment and grading	Conducting regular data quality assessment for existing secondary data and recommending for future improvement	#	0	1	12	12	12	12
status of secondary data and improving its use for decision making		Conducting Data quality grading based on the assessment of the data and making a decision for data sharing	#	0	4	4	4	4	4
		Providing different data quality training and support	#	0	2	2	2	2	2
		Developing Data collection tools for different EPHI research Directorates	#	1	2	2	2	2	2
		Data sets from EPHI	#	197	60	90	110	108	111
		Data sets from stakeholders	#	262	200	300	350	360	370
		Data sets from NGO and association	#	65	140	210	245	252	259
		Assess and review the data sets and ready for further analysis	#	3	10	10	10	10	10
Collect data set from a		Share the data set as per request based on sharing policy	#	27	66	114	119	124	129
different source		scanned documents archived to data warehouse	#	0	60	40	30	20	20
		Conduct data quality assessment	#	0	1	12	12	12	12
		Carry out data security and privacy methods	#	24	24	24	24	24	24
		Conduct Data awareness and advocacy workshops/conferences	#	1	2	2	2	2	2
Providing technical support	This major activity majorly contains	Developing data collections tools	#	1	2	2	2	2	2
to other teams and EPHI Directorates	providing need-based technical support to different EPHI directorates to capacitate their data	Providing system development	#	2	2	2	2	2	2

Major Activities	Justification and Scope	Specific Activities	Un	Base			Year		
1		·	it	line	20/21	21/22	22/23	23/24	24/25
	management systems and develop data collection tools.								
Digitization/automation of data systems and regular update with data	These major activities cover the automation of data systems includes data reprocessing and auto-update for the data for the EPHI data	Automating data cleaning and data update. Includes error handling; data entry page; translating data results into relational databases.	#	1	2	2	2	2	2
visualization/dashboards (Digitization/automation of data systems and regular update with data	visualization system	Managing archived data, review for its content, preparing and cleaning, and ready for data analysis	#	3	10	10	10	10	10
dashboards)		Endorse national data sharing policies, strategies & implementation (manuals /arrangements/	#	1	2	2	2	2	2
Ensure data governance (data sharing	This activity majorly contains developing and ensuring data sharing policy and strategy and assuring its implementation to	Ensure the implementation of open data access system throughout the health system (FAIR principles)	#	0	1	1	1	1	1
protocols/data sharing regulation) to enhance open data system and open data access to	overcome the open data access system. This also allows researchers and policymakers in improving data sharing trends and use at the national level for different research	Ensure the implementation of standard data collection tool development & ensure its integrity throughout the process	#	0	1	1	1	1	1
advance open research landscape, improved	analyses and decision-making.	Facilitate innovation and discovery through the area	#	0	1	1	1	1	1
research integrity, innovation, and discovery		Conduct interoperability assessment nationally & across African regions	#	1	1	1	1	1	1
		Setting minimum standard (Protocol) for the databases to be interoperable with the existing system	#	1	1	1	1	1	1

Major Activities	Justification and Scope	Specific Activities	Un	Base			Year		
	·	·	it	line	20/21	21/22	22/23	23/24	24/25
	These major activities cover the health information systems interoperable and interconnected with interoperability architecture	Making the databases interoperable for wider use in the countries health system and across the regions	#	0	0	2	2	2	2
Make data systems interoperable and	within EPHI and across the country to create one health system and	Database creation and standardization across the region	#	0	0	2	2	2	2
interconnected with interoperability architecture within EPHI and across the region.	building national data analysis and platform for data policy-making decisions and the scientific community.	Provide standard training for staffs on (database development, data security system development, and other training	#	0	2	2	2	2	2
		Capacitating regional health Bureaus and other stakeholders on data management systems	#	0	4	4	4	4	4
	We need to leverage current and upgraded technologies as a national data center to progress existing	Conducting training need assessment and providing different software training	#	0	2	2	2	2	2
Capacity building and technology transfer among different data actors	systems to a global level of competence in secondary data. This major activity covers providing training and other capacity building	Conduct different panel discussion and public forums for the advocacy implementation	#	0	1	1	1	1	1
	for stakeholders annually or as needed.	Building different collaborative engagements with stakeholders	#	0	1	1	1	1	1
		Maintain and develop the system for partners	#	0	1	1	1	1	1
Improve data use culture through advocacy and	These major activities cover how to improve the data use culture	Conduct national data campaign and celebration of data days regularly	#	0	1	1	1	1	1
promotion	through advocacy and promotion by conducting national data campaign and celebrating data days regularly	Regular Visit and engagement with HDSS sites	#	2	2	2	2	2	2

Major Activities	Justification and Scope	Specific Activities	Un	Base			Year		
	·	'	it	line	20/21	21/22	22/23	23/24	24/25
	This major activity includes the applications of advanced health data analytics through implementations of data science concepts to extract	Tracking SDG, HSTP, and GTP targets to analyze attainment at the national level on good health and well-being in relation to its indicators.	#	1	5	10	10	10	5
Apply data science, Machine Learning (ML)/Artificial Intelligence (AI), big data analytics for health and fostering and enriching public health intelligence	knowledge from big and complex health data which are critical to accelerating discoveries and innovations that can impact public health	Develop and maintain ML/AI-based predictive models on big and complex health data to assess correlation and association of risk factors with diseases and/or mortalities; to predict effective measures and/or policies as mitigation or intervention; monitor effective health resource allocation and utilization using NHA, and drugs and logistic with the national burden of diseases; to predict magnitude and severity of certain diseases in near future.	#	0	1	1	1	0	1
Advance health data analytics, modeling, forecasting, integrated analysis, heterogeneous and geospatial analysis through development and	This major activity covers ways of maximizing the utilization of multiple available health data sources and advancing medical/public health research and/or M&E, to fill the evidence gaps on evidence-informed health decisions through the application of rigorous scientific	Geospatial analysis and spatial models for health data and production of updated maps at national and subnational levels on BOD, risk factors, mortality and morbidity estimates, climate-driven health products, and others	#	0	4	11	10	11	10
application of advanced statistical and mathematical methods	methods.	Identifying data sources for mortality estimation, identifying possible methodologies and models, developing Integrated Mortality Modelling for all age groups, by sex,	#	1	6	8	5	6	6

Major Activities	Justification and Scope	Specific Activities	Un	Base			Year		
			it	line	20/21	21/22	22/23	23/24	24/25
		for all locations with the cause of death at the national level, generate and communicate proper evidence briefs, and collecting feedback, and reports of this mortality modeling and results. Finally annually updating the mortality models and methodologies, and data source inputs.							
		Longitudinal data analysis and modeling: (eg: viral load data at national and subnational level)	#	0	1	2	3	3	3
		Infectious Disease data analytics and modeling by applying GLM, time-to-event modeling, competing for risk modeling  COVID 19 and COVID 19 related datasets Epidemic(Cholera.) datasets Measles datasets HIV/AIDS datasets	#	1	2	2	3	3	3
		RMNCH and related coverage indicators analysis and modeling	#	5	10	10	10	5	5
		NTD data analysis and modeling to enhance national access to interventions for the prevention, control, elimination, and eradication of neglected tropical diseases	#	0	2	2	2	2	2

Major Activities	Justification and Scope	Specific Activities	Un Base Yea				Year		
			it	line	20/21	21/22	22/23	23/24	24/25
		GERD modeling to identify its major health gains.	#	1	0	1	0	0	1
		Annual NHA and BOD data triangulation for national and subnational	#	0	1	1	1	1	1
		Annual Logistic and Drug vs BOD data triangulation for national and subnational	#	0	1	1	1	1	1
	This major activity covers the applications of in-depth quality assessment techniques on local datasets to identify gaps, which hinders proper data use and apply	Quality assessment reports, and guidelines on applying advanced analytics methods on PHEM surveillance and case management data	#	1	0	0	1	0	1
Maximize the use and utilization of local health datasets through the generation of extensive	advanced data analytics method to extract new insights and knowledge accordingly.	Quality assessment reports, and guidelines on applying advanced analytics methods on Emergency Obstetric New-born care	#	0	1	0	0	0	0
data quality assessment reports and guidelines for applying advanced health		Quality assessment reports, and guidelines on applying advanced analytics methods on DHIS-2 datasets	#	0	0	1	0	0	0
data analytics methods.		Quality assessment reports, and guidelines on applying advanced analytics methods on HDSS datasets	#	0	0	0	0	1	0
		Quality assessment reports, and guidelines on applying advanced analytics methods on Cancer registry	#	0	1	0	0	0	0

Major Activities	Justification and Scope	Specific Activities	Un	Base			Year		
		·	it	line	20/21	21/22	22/23	23/24	24/25
		Quality assessment reports, and guidelines on applying advanced analytics methods on Vital registration	#	0	0	1	0	0	1
	data visualization modules that provide an accessible way to see and understand trends, outliers, and patterns in health data for generate data-driven solutions. This analytics	Presenting analyzed or estimated trends of national health for different diseases in an interactive manner, using various visualization tools such as maps, bar charts, treemaps	#	7	10	13	12	14	15
	and visualization hub is very interactive with enormous visualization galleries; simple to use and openly accessible; useful in	Comparing diseases and patterns of their risk factor along with the trends of socio-economic, behavioral, and biological factors.	#	4	4	6	7	9	6
Developing and maintaining national	quantifying and presenting health loss from different diseases, injuries and risk factors; helpful in assisting policymakers and in general health	Providing information on how trends in national health have changed over periods of time and identify indicators forcing these changes.	#	0	1	2	4	3	3
health data analytics and visualization hub	workers to understand the true nature of this country's health care challenges; useful in rapidly characterizing, identifying and estimating infectious disease parameters and predicting the	Drill down from a national representation into specific details for regions, zones, and woredas for a comprehensive view of the country's health profile.	#	0	1	2	5	8	11
	outcomes.	Presenting comparisons of various causes of death at a national and regional level by applying advanced analytical methods and visualization mechanisms to provide profound representation and knowledge, to point out the leading causes of death.	#	1	3	4	3	5	6

Major Activities	Justification and Scope	Specific Activities	Un	Base		Year			
			it	line	20/21	21/22	22/23	23/24	24/25
		Tracking SDG ad HSTPII indicators for examining ad presenting national attainment							
		Presenting real-time analytics and modeling for infectious diseases is the other role of the platform. Estimating and presenting the magnitude of the disease, disease severity and mortality differential across demographic groups of infectious diseases have significant input for prevention and control plan and response actions.	#	1	1	3	7	5	9
		Building re-usable, generic visualization scripts, and visualization libraries maintained in our online public repositories.	#	10	20	50	100	200	300
Developing a national health data catalog	This activity is aimed at providing a comprehensive health data catalog at all levels, extensive information on methodologies applied in the analytical work, both for source data extraction and results in a generation, and finally implementation of source codes or simulation for all users.	Building automated query tool for compiling the required variables or results by data availability, context, sex, metric (number, percent, rate), geography, keywords, data type, relevancy, title, and time period which included in the national health data analytics and visualization hub.	#	0	2	2	2	2	2
	The goal is to help people locate data by cataloguing information about data including the topics covered, by providing links to data	Developing and maintaining a platform for providing information of data input sources synthesized I the analytics and visualization; ad also	#	0	1	1	1	1	1

Major Activities	Justification and Scope	Specific Activities	Un	Base			Year		
			it	line	20/21	21/22	22/23	23/24	24/25
	providers or explaining how to acquire the data, and by providing	linking the resources accordingly with Research Tracking Database System.							
	the data directly for download.	Building an active online repository for providing codes for all statistical, analytical, processing, estimation, and visualization works.	#	10	20	50	100	200	300
		Developing and maintaining a platform that will allow users to share data.	#	0	1	1	1	1	1
Python package for Ethiopia health system	This major activity is aimed to provide easy access to different data analytic and machine-learning techniques utilized by the team, which help public health and medical researchers to synthesize, and utilize evidence generation methods using standard data science procedure	Creating a standard pre-processing library that can automate to clean, integrate, transform, and reduce different types of health datasets such as Survey (EDHS, Malaria, and service provision assessment, DHIS2, DSS), Electronic Medical Record (EMR), patient/diseases registries, and CHIS/eCHIS2, etc.	#	1	1	2	2	1	1
(PyEhealth Package)		Creating a library that can automate the process of Explanatory Data Analysis (EDA) such as Data quality checker, statistical test, qualitative test, and provides a detailed report with visualization.	#	1	2	2	1	1	1
		Building a generic library that can automatically select, compose, and	#	0	1	1	2	2	2

Major Activities	Justification and Scope	Specific Activities	Un	Base	Base			Year		
			it	line	20/21	21/22	22/23	23/24	24/25	
		parametrize different advanced and classical machine learning models.								
		Develop unified APIs, detailed documentation, and interactive examples across various types of health datasets and algorithms.	#	1	1	2	2	3	3	
	The development of the geo-portal	Requirement analysis & validation	%	0%	40%	0%	0%	0%	0%	
	enables the users to visualize health	Designing the geoportal	%	0%	15%	0%	0%	0%	0%	
	and health-related geospatial	Implementation & Testing	%	0%	40%	0%	0%	0%	0%	
	information in the form of dynamic and interactive maps. It helps	Integration with NDMC portal	%	0%	5%	0%	0%	0%	0%	
Developing national health Geo-portal	decision-makers to easily visualize the Spatio-temporal patterns/distribution of health risk factors, disease prevalence, etc It can also be a geospatial health information share point for different users.  The work includes requirement analysis up to integrating with NDMC portal and continuous monitoring and updating of the geoportal with geospatial data/information.	Continuous monitoring and data update	#	0%	1	1	1	1	1	
Development and implementation of	This policy is a legal framework that fosters wider and safer use of geospatial health data. It provides	Identifying users & user needs through need assessment	#	0	0	0	1	0	0	
geospatial (health & health-related) data sharing policy	clear guidance on what type, format, and scale/resolution of geospatial health data to be shared among	Signing MoU with geospatial data custodian of the country	#	0	0	0	1	0	0	

Major Activities	Justification and Scope	Specific Activities	Un	Base			Year		
			it	line	20/21	21/22	22/23	23/24	24/25
	different partners, organizations, and the public in general.	Engaging stakeholders for identifying which data to be shared with whom	#	0	0	0	1	0	0
		Policy preparation & review by harmonizing with the spatial data sharing policy of the country	#	0	0	0	1	0	0
		Policy Approval	#	0	0	0	1	0	0
	Based on the nature and type of	Identifying the right technology	%	20%	0	0	0	0	0
	geospatial data robust geospatial technologies which facilitate	Implementation of selected technology	%	80%	0	0	0	0	0
Application of geospatial technologies for systematic management of geospatial data	management and sharing of data will be implemented. This activity will include implementing industry-standard geospatial technology, managing data by enforcing spatial and attribute integrity and sharing geospatial data with the right expert/user at NDMC.	Continuous data management and sharing	#	1	1	1	1	1	1
	Providing training for experts of	Conduct Need Assessment	#	0	1	0	1	0	1
Delivering Training on geospatial concepts and	NDMC, EPHI, and other Collaborators	develop and/or revise training manuals	#	0	1	0	1	0	1
technologies		Deliver Training	#	0	1	0	1	0	1
		Collect Feedback	#	0	1	0	1	0	1
Establishing and Implementing Web-based Early Warning, Alert and Response System and	This work encompasses assessment and customization of existing early warning response systems, development of a new platform;	Conduct Capacity Assessment including sentinel site on Existing EWARS via applying model selection and using heterogeneous data	#	0	1	0	0	0	0

Major Activities	Justification and Scope	Specific Activities	Un	Base			Year		
	· ·	·	it	line	20/21	21/22	22/23	23/24	24/25
platform to enhance public health emergency early warning, prevention, detection, response, and	increasing data capture capacities of existing sentinel sites, capacity building of stakeholders, model development conduct consultative	development/customization of platforms that detect early warning, prevention, detection, response, and recovery	#	0	0	3	0	0	0
recovery to disease	workshops, and facilitate research	Predicting malaria outbreak,	#	0	0	3	3	3	3
outbreaks.	publication and dissemination for end users. This activity is a	Predicting dengue fever outbreak,	#	0	0	0	3	3	3
	collaborative work that NDMC will	Predicting cholera outbreak	#	0	0	0	2	2	2
	undertake with PHEM, AAU, ICTP, and others.	Deliver report of Predicted malaria outbreak for evidence brief	#	0	0	1	1	1	1
		Deliver report of Predicted dengue fever outbreak for evidence brief	#	0	0	0	1	1	1
		Deliver report of Predicted cholera outbreak for evidence brief	#	0	0	0	1	1	1
		Undertake customer satisfaction assessment on early warning system and delivered products via feedbacks and reports	#	0	0	0	1	0	1
		Output dissemination	#	0	0	3	8	8	8
		Training Module preparation	#	0	0	0	1	0	0
		Conduct training	#	0	0	0	25	25	25
		Platform rollout	%	0	0	50%	80%	100	0
		Identify data science techniques	#	2	2	1	3	3	5
Conduct statistical and		execute (develop and deploy) data science techniques	#	1	1	1	2	2	4
mathematical modelling, computational methods,		Conduct training about data science	#	0	24	20	20	20	20
and visualization techniques		Conduct scientific skill and knowledge attending on computational methods, modelling and data Science sessions/workshops/seminars	#	2	2	3	3	3	3

Major Activities	Justification and Scope	Specific Activities	Un	Base			Year		
			it	line	20/21	21/22	22/23	23/24	24/25
		identify and prepare for health data analytics and disease modelling	#	3	5	5	5	8	8
		develop metrics	#	0	0	2	1	1	1
		identify disease (infectious and non- infectious) models	#	3	5	5	5	8	8
		Develop and maintain disease (infectious and non-infectious) models	#	1	0	2	3	2	2
		develop and execute models on climate	#	0	1	1	1	0	0
		# of climate models on Human comfort Index developed/customized and executed	#	0	0	1	0	0	0
		compute and map Human Comfort Index values	#	0	0	0	12	12	12
		Number of a delivered report on Human comfort index and climate impact for evidence briefs	#	0	0	1	0	0	0
		develop and execute models and platforms on geographic information system	#	0	0	0	1	0	1
		develop and execute models for EWARS using multiple data sources	#	0	0	3	8	8	8
		communicate and disseminate Early warning signals and reports	#	0	0	2	4	4	4
		identify platforms, systems, visualization dashboards, portals, and data communication channels	#	10	15	15	20	20	15
		Prepare scientific model outputs on visualization	#	10	20	30	40	50	60
		Conduct sessions on vetting scientific outputs	#	0	1	2	2	2	2

Major Activities	Justification and Scope	Specific Activities	Un	Base			Year		
			it	line	20/21	21/22	22/23	23/24	24/25
		incorporate health datasets and support by PyEhealth package	#	1	1	1	2	2	2
		Develop and update Geoportal	#	0	1	0	1	0	0
		Develop and update geospatial technology	#	0	0	1	0	0	1
	Climate is a key variable in managing the overall burden of disease, particularly in developing countries where the ability to control climate-	Assess vulnerability to, and the health impacts of, climate change, and to develop new responses (Air pollution, climatic factors)	#	0	0	1	0	0	1
Understand and quantify the specific effects of	sensitive diseases constrains the prospects of achieving the United Nations Millennium Development	Customizing/developing models of Human Comfort Index via assessing existing early warning systems	#	0	0	1	0	0	0
climate variability and change on disease burden	effects, the health sector needs to	Compute and Map Human Comfort Index	#	0	0	12	12	12	12
and on opportunities and	effects of climate variability and	Deliver report for evidence brief	#	0	0	1	2	0	0
effectiveness in the public health response.	change both on the overall disease burden and on opportunities and	Jointly develop health and climate atlas	#	0	1	0	0	0	1
·	effectiveness in the public health response. This work encompasses	Conducting a quantitative and qualitative vulnerability assessment	#	0	0	1	0	0	1
	future adaptation strategies and understanding fully the impact of the	Quantify health effects of drought	#	0	0	1	0	0	1
	climate on the existing disease burden and current interventions.	Deliver report for evidence brief	#	0	0	0	1	0	1
Support the automation and digitization work of the institute, the centers, and the team.	This major activity includes developing and maintaining web platforms and dashboards for the institute, the center, and the unit to facilitate basic routine activities. This Work encompasses assessment,	Automate NDMC unit's routine activities. In addition, providing support in already developed or newly proposed systems by other case teams.  - BoD health Atlas	#	1	1	1	1	1	1

Major Activities	Justification and Scope	Specific Activities	Un	Base			Year		
			it	line	20/21	21/22	22/23	23/24	24/25
	design, and implementation of Enterprise Resource Planning solution, which is modularized and integrated within one platform for different operations. This activity will be the first step and initiation of this scale towards creating a Paperless institute. This integrated and all-inone solution will automate the	<ul> <li>EG&amp;T evidence generation ad dissemination process</li> <li>EG&amp;T Africa first health costeffectiveness database</li> <li>RTDS database system redesign and enhancement</li> <li>Automated analyzed result submission platform</li> </ul>							
	entire processes operating in the institute and can generate holistic reports for decision-making.  Moreover, this activity includes providing technical support for national* need in moving towards a	Conduct an extensive need assessment by considering technology, human resources and, leadership, and governance domains to get input for the proposed ERP system.	#	0	1	0	1	0	1
	digitization era, by proposing and developing various visualization dashboards, platforms, portals, and enhanced data collection channels and systems.	Based on the assessment of the existing system and developed SRS develop and maintain the required module automating the institute's work process.	#	0	1	0	0	1	0
		Developing data collection applications with cleaner, faster, and the easier-to-use user interface; with effective online capabilities; with reliable and robust data communication channels and databases; with authentication, authorization, and partner APIs; with features that enable seamless report generation.	#	0	0	1	3	3	0

Major Activities	Justification and Scope	Specific Activities	Un	Base			Year		
			it	line	20/21	21/22	22/23	23/24	24/25
		Identify, develop, deploy and provide support on visualization dashboards, platforms, systems, and enhancing or developing data collection toolkits, connection channels, databases, and portals per the institute, ministry of health, and other stakeholders' requests and/or needs.	#	2	2	3	5	5	2
		Launching advocacy platforms for collecting feedback from stakeholders, and general users, and promoting the platforms.	#	0	1	1	1	1	1
		Develop System Requirement Specifications (SRS) for planning the functional requirements of the platforms, systems, portals, visualization dashboards, and data collection channels, and providing system documentation, and user guidelines at the end of the deployment stage.	#	3	5	5	5	5	5
		Develop a training manual and provide training sessions for the system users.	#	0	1	1	1	1	1
Modernize and standardize the data management of the center and establish a	Dynamic visualization platforms follow a BASE (Basically Available, Soft State, & Eventually Consistent),	Transforming stored and archived data sets from structural data format to unstructured datasets	#	0	1	0	0	1	0

Major Activities	Justification and Scope	Specific Activities	Un	Base			Year		
			it	line	20/21	21/22	22/23	23/24	24/25
data center unit with a disaster recovery site	model to provide an effective connection channel between the	Standardize the units operating systems and application software	#	1	1	1	1	1	1
	front-end and back-end modules.  Moreover, in this constantly expanding data world, scalable, adaptable ad secure data center	Site assessment and selection according to the give criteria and guidelines.	#	0	0	1	0	0	0
	with its own disaster recovery points is highly crucial to provide confidentiality, integrity, and availability for our nation's health data.	Facility design and procuring the required items (networking devices, servers, storages, cabling, generators, ACS, security devices,) the specification must be done including for the DR site.	#	0	0	1	0	0	0
		Preparing RFP to select implementer.	#	0	0	1	0	0	0
		International bid floating and evaluating the bidders	#	0	0	1	0	0	0
		Supervising and monitoring the implementation	#	0	0	1	0	0	0
Build data science capacity: Fellowship and internship	This major activity will address, lack of knowledge and skill at both national and continental levels, to	Course materials preparation for both basics of data science and advanced data science, for face-to-face sessions.	#	3	3	0	0	0	6
programs. In addition, providing short-term standard training with	cope up with constant increment in both collected and stored health-related data in terms of volume,	Course manual preparation for both basics of data science and advanced data science, for online sessions.	#	0	6	0	0	0	6
training manuals and curriculum on basics of	velocity, and variety. The short-term training for both basics of health data science and advanced data	Facilitate the review and accreditation of the course materials	#	0	12	0	0	0	12
health data science, and advanced data science	science will be given face-to-face for local trainees and online sessions for	Develop and provide training of trainers (ToT) for both basics of data science and advanced data science	#	0	4	0	0	0	4

Major Activities	Justification and Scope	Specific Activities	Un	Base			Year		
			it	line	20/21	21/22	22/23	23/24	24/25
	trainees from various Africa countries.	training that will be given face-to-face and online.							
		Provide a pilot test for both basics of data science and advanced data science training	#	0	1	0	0	0	1
		Prepare course environments (computer laboratory, test servers, stationaries, online repositories, and ELMS)	#	3	2	0	0	0	0
		Provide the training for trainees selected according to the selection criteria.	#	0	10	10	10	10	10
		Collect reports on how the trained experts are utilizing the concepts provided during the training	#	0	1	2	2	3	3
	Strengthening the abilities or capacities of individual to solve problems in respective sector and	Identify gaps and providing rationale for the proposed on the job training, and/or workshop	#	0	3	3	3	3	3
Increase the unit's bio (statistical) and	meet their objectives on a sustainable basis is essential. Thus, this major activity aimed at building data science and analytic capacities on machine learning/artificial	Identify partners, collaborators, or organizations with best practices in geospatial analysis/technologies, and prepare experience-sharing platforms	#	0	1	1	1	1	1
mathematical modeling, and data science utilization capacities	intelligence, big data analytics of the	Identify partners, collaborators, or organizations with best practices in advanced health data analytics and health data science, and prepare experience-sharing platforms	#	0	1	1	1	1	1
		Experience sharing on Early Warning Systems	#	0	1	0	0	1	0

Major Activities	Justification and Scope	Specific Activities	Un	Base			Year		
		·	it	line	20/21	21/22	22/23	23/24	24/25
		Equip knowledge of R, Python, and GIS tools and state of the art tools	#	0	0	1	1	0	1
	This major activity includes preparing various experience-sharing platforms for advocating and promoting the unit's analytical and	Arranging workshop/seminars/webinars to validate and advocate developed mortality model	#	1	0	1	1	1	1
	visualization work.	Arranging workshops/seminars/webinars to validate and advocate models and techniques developed using data science approaches and using advanced (bio) statistical and mathematical models.	#	0	1	1	0	1	1
Providing scientific platforms for advocating scientific methodologies, and developed platforms		Arranging workshop/seminars/webinars to validate and advocate geospatial outputs & models	#	0	1	0	1	0	0
		Arranging workshop/seminars/webinars to advocate PyEhealth	#	0	1	0	0	1	0
		Arranging workshop/seminars/webinars to advocate health data analytics and visualization hub	#	1	1	1	1	1	1
		Arranging workshop/seminars/webinars to advocate and promoting national health data catalog	#	0	0	0	1	0	0

Major Activities	Justification and Scope	Specific Activities	Un	Base			Year		
	·	·	it	line	20/21	21/22	22/23	23/24	24/25
		Arranging workshops/seminars/webinars to provide training on proper health data utilization by applying advanced data management techniques.	#	1	1	1	1	1	1
		Arranging workshop/seminars/webinars to promote the team's digitization and/or automation activity to transform the institute and the health sector	#	0	0	0	1	0	1
Strengthen collaboration and engagement with AAU, UoG, IHME, EPHI (NTC,	This major activity is mainly focused on creating an experience-sharing platform on the development, application, and validation of advanced statistical and mathematical models, and data	Identify national health priority research areas, and (bio)statistical expertise in collaborative and partnership health and medical-related research projects	#	1	1	1	2	2	2
PHEM, and other directorates and departments), P2P, 10 Academy, MOSHE, INSA, ABReN, WB, and other institutes and	science techniques, and the generated results. In addition, the activity is designed to make sure continuity and sustainability of health data science training that will be undertaken by the center.	Establish national, continental, and global collaboration and partnership for developing health and climate atlas	#	0	0	1	0	0	0
organizations to advance the centers work.		Collaborate in the advancement of public health emergency early warning, prevention, detection, response, and recovery models and platforms	#	1	1	1	0	0	0

Major Activities	Justification and Scope	Specific Activities	Un	Base			Year		
		1	it	line	20/21	21/22	22/23	23/24	24/25
		Preparing and approving geospatial data sharing policy.	#	0	0	1	0	0	1
		Establish national, continental, and global collaboration and partnership for utilizing data science concepts in our health sectors	#	1	1	1	1	1	1
		Establish national, continental, and global collaboration and partnership for properly utilizing national health data by applying advanced data quality assurance techniques, advanced mathematical models, forecasting methods, integrated and heterogeneous data analysis.	#	1	1	1	1	1	1
		Prepare and facilitate the authorizations of MoUs/TORs/other formal and legal agreements.	#	1	1	2	1	2	1
Develop and customize	This major activity covers the development of methods, theories,	Develop and customize theories for national BoD estimate	#				1		
innovative burden of disease theories and	and concepts to estimate the national burden of diseases	Develop concepts for national BoD estimate	#			1			
concepts, methods, and techniques		Develop methods and techniques for national BoD estimate	#			1			
Develop and execute national and sub-national	This major activity intends to develop and execute burden of	Develop national burden of disease implementation working guideline	#			1			
burden of disease implementation working guideline	disease Implementation of working guideline considering available data, skill and knowledge, national	Execute national burden of disease estimate using the developed working guideline	#			1	1	1	1

Major Activities	Justification and Scope	Specific Activities	Un	Base			Year		
	· ·		it	line	20/21	21/22	22/23	23/24	24/25
	priorities, priority metrics, and computational powers of the institute	Develop sub-national and local burden of disease implementation working guideline	#			1			
		Execute sub-national and local burden of disease estimate using the developed working guideline	#			1	1	1	1
	The burden of disease estimates have been instrumental to revise Essential Health Service Package, to develop NCD strategies and	Provide population and demography estimates (Life expectancy, health adjusted life expectancy, fertility, mortality, and others)	#		1	1	1	1	1
Provide national , sub-	interventions, to monitor and evaluate HSTP II with its M&E framework and indicators, to evaluate health progress in the	Provide UHC coverage and Socio- demographic index estimates	#			1	1	1	1
national, and local burden of disease, and risk factor estimates	country	Provide cause of death and premature mortality estimates for specific diseases	#			1		1	
		Provide morbidity and disability estimates for specific diseases	#			1		1	
		Provide health risk factor estimates	#			1		1	
		Conduct local burden of disease estimates	#				1		1
		Conduct geospatial analysis using available and accessible data sources	#		1	1	1	1	1
Provide burden of disease estimates for national and	This major activity intends to monitor and evaluate SDG and HSTP indicators using BOD estimates	Provide burden of disease estimates for national and subnational HSTP indicators	#			1	1	1	1
subnational SDG and HSTP indicators		Provide burden of disease estimates for national and subnational SDG indicators	#			1	1	1	1

Major Activities	Justification and Scope	Specific Activities	Un	Base			Year		
	·	ļ ·	it	line	20/21	21/22	22/23	23/24	24/25
Produce annual national and subnational health	The production of health atlas and epidemiological diseases profile is	Produce annual national and subnational health atlas	#	1		1		1	
atlas, epidemiological disease profiles	used to make informed decision making at the national and subnational level	Produce annual national and subnational epidemiological disease profiles	#		1	1	1	1	1
Provide strategic support	This major activity intends to provide strategic support to MOH and	Provide training on BOD estimate utilization for MOH and partners	#		1	1			
to MOH and partners on the burden of disease issues	partners by supporting the proper utilization of BoD estimates	Provide technical support on strategic document health policy and digital blueprint development	#	1	1	1			
Provide support to Regional Health Bureaus and Regional Public Health Institutes on the burden of	This Major activity is about cascading the utilization of BoD estimates to the regional level by establishing focal points and providing proper	Give training for a focal person working at the regional health bureau and regional PHI on sub-national BoD estimates	#		1	1			
disease-related issues	training	Assign BoD focal point at regional health bureau and regional PHI	#		1				
	This major activity is about strengthening collaboration and	Conduct need and gap assessment GBD data utilization	#		1				
Strengthen national and international burden of disease collaboration	facilitating skills and knowledge transition focusing on the burden of disease methods, techniques, and estimates with EPHI, partners, different universities in the country, research institutes, and BoD collaborators	Provide training on the burden of disease methods, techniques, and Utilization of GBD estimates for MoH, Regional health bureaus, School of public health, and Medicines and networks BOD national collaborators.	#			5	5	5	3
		Integrate GBD methods in the school of the public health curriculum	#					5	
		Organize cluster-based seminar and workshop on the use of GBD data	#			5	5	5	3
Serve as sub-Saharan		Map and analyze stakeholders	#			1			

Major Activities	Justification and Scope	Specific Activities	Un	Base			Year		
		1	it	line	20/21	21/22	22/23	23/24	24/25
Africa burden of disease regional hub in	This major activity includes establishing a sub-Saharan Africa	Develop data sharing and governance policy	#				1		
collaboration with Africa CDC, National Public	burden of disease regional hub, at the institute, conduct promotional	Conduct advocacy and promotion workshops	#					1	
Health Institutes in Africa, WHO, and others	workshops, and developing a data sharing and governance system.	Establish sub-Saharan BoD hub at EPHI	#					1	
Provide updated annual burden of disease estimates for National	This major activity includes preparing national and subnational burden of disease estimates for	Prepare burden of disease estimates for National Health Account triangulation	#	1		1		1	
Health Account and National Drug and Logistic data triangulation working guideline	triangulation analysis with MOH and stakeholders using Health Account and National Drug and Logistic data	Prepare burden of disease estimates for National Drug and Logistic data	#			1		1	
Triangulate and synthesize national burden of disease estimates with UN, World	This major activity covers regular burden of disease data triangulation and synthesis with related estimates	Identify priority topics and develop a protocol on methods, data search and get approval from the center	#		1	1	1	1	1
Bank, and other estimate sources and national research outputs	with UN, World Bank, Central statistical agency and other research institutes	Conduct triangulation of different data source estimates and research findings	#		1	1	1	1	1
Develop manuscripts and	This major activity covers preparation of manuscripts,	Prepare manuscripts and publish in reputable journals	#	9	10	14	15	15	15
synthesize evidence briefs using GBD and other	evidence briefs, host dissemination	Develop evidence briefs	#	9	10	14	15	15	15
national data sources	workshops and seminars using GBD and other data sources	Host dissemination workshops and seminars	#			1	1	1	1

Major Activities	Justification and Scope	Specific Activities	Un	Base			Year		
			it	line	20/21	21/22	22/23	23/24	24/25
Prepare preparedness documents and frameworks	With the availability of preparedness documents and frameworks made before the occurrence of emergencies, it would be easy for the response in mobilizing required manpower, run the supply chain and logistics management in a short period of time during an emergency for coordination.	Prepare preparedness documents including regulations, policies, and mutual aid agreement.	#		1	1	1		
Develop different guideline and	To frame the activities being conducted	Develop health system resilience framework	#	0	1	0	0	0	0
frameworks for strengthening	to strengthen public health emergency	Develop health system resilience road map	#	0	1	0	0	0	0
PHEs	management guidelines, frameworks and manuals were required.	Develop standard health system resilience training module	#	0	1	0	0	0	0
Establish/strengthen public health emergency management	The existence of strong PHEM structures with trained PHEM officers helps in	Assign dedicated PHEM officer at the health center	%	0	5	12	19	26	35
structure at all level	improving the potential capability towards readiness. Therefore, the	Provide PHEM basic training for PHEM officers at the health center	%	0	100	100	100	100	100
	structures would be capacitated and strengthened by providing technical support and intensive training across all	Provide Frontline Field epidemiology training program for woreda ,MOD, federal police PHEM Officers	%	21	41	61	81	100	100
	levels. / To facilitate early detection, timely response, and establish a proactive public health emergency	Provide supportive supervision and feedback for public health emergency management structures at all level	#		2	2	2	2	2
	management system, PHEM structure should in place and be strong at all levels	Conduct assessment of PHEM status at a health facility, Woreda, zonal and regional level	#	0	0	1	0	0	0
		Develop a roadmap to reorganize PHEM structure from national to health facility level	#	0	0	1	0	0	0
		Establish PHEM team at woreda level	%	0	0	0	10	10	10
		Establish PHEM team at the health facility level	%	0	0	0	10	10	10
Develop leadership capacity at	All staff and leaders of public health	Conduct leadership need assessment	#	0	1	0	0	0	1
individual, organizational and system level	emergency management deal with leadership practices before, during, and	Develop a roadmap for Public Health Emergency leadership capacity development	#	0	1	0	0	0	1
	after emergencies. Therefore, leadership	Provide leadership training	#	0	20	20	20	20	20

Major Activities	Justification and Scope	Specific Activities	Un	Base			Year		
			it	line	20/21	21/22	22/23	23/24	24/25
	capacity is required from all members of PHEM at any position.								
Strengthen workforces for the purpose of PHEs	A trained health workforce is a very critical component of the public health emergency management system.	Provide health system resilience training for PHEM officers and health workers at all level	#	0	72	120	240	240	300
Build leadership capacity for national and regional PHEM	Through improved leadership skills, the productivity of the PHEM staffs would	Provide leadership skills training for all national PHEM staffs	#	40	30	30	30	30	30
staff.	increase; they would also make evidence-based decisions, Improve their communication and coordination capacity and promote self-awareness	Provide leadership skills training for regional PHEM staffs	%	0	20	20	20	20	20
Strengthen domestic public health emergency financing including the contingency funding plan.	Enhanced capacity in mobilizing domestic resources -sustainable and local budget for the emergency preparedness and response at all levels maintain the timely responses when emergencies happen.	Conduct Advocacy workshops for leadership at all levels in allocating budget for PHEM activities	Nu mb er	0	4	4	4	4	4
Develop and implement Multi-	National and regional PHEM centers	Conduct Woreda level VRAM exercise	%	8	16	24	32	40	50
hazard national public health emergency preparedness and	have a plan for Vulnerability Risk	Conduct Zonal level VRAM exercise	%	0	20	40	60	80	100
response plan based on	Assessment and Mapping for public health hazards so as to work on	Conduct Regional level VRAM exercise	%	100	100	100	100	100	100
vulnerability risk assessment.	prevention and preparedness activities.  This national and regional level exercise	Conduct National level VRAM exercise	#	1	1	1	1	1	1
	will help to prepare EPRP by quantifying the required materials and systems for a	Prepare Zonal level EPRP based on VRAM Exercise finding	%	0	20	40	60	80	100
	response. To improve the VRAM exercise and EPRP preparation process	Prepare regional and National level EPRP based on VRAM Exercise finding	%	100	100	100	100	100	100
Improve the availability of the necessary logistics (Emergency Supply Chain Management )	Provide an essential competency for ESC management to help the country effectively prepare for respond to	Conduct regular inventory of Emergency Drug & Kits (EDKs) and other supplies at the national level	#	2	2	2	2	2	2
	epidemic and pandemic threat	Conduct regular mapping of Emergency Drug & Kits (EDKs) and other supplies at the national level	#	2	2	2	2	2	2

Major Activities	Justification and Scope	Specific Activities	Un	Base			Year		
			it	line	20/21	21/22	22/23	23/24	24/25
		Train logistic officers on emergency supply chain management training at <i>Woreda</i> level	%	8	20	20	20	20	20
Strengthen health facilities and		Conducted Simulation Exercise (SimEx)	#	0	2	2	2	2	2
system readiness for PHE		Conducted Health Resource Assessment Monitoring (HRAMs)	#	0	1	1	1	1	1
		Conducted Service Availability and Readiness Assessment (SARA) for PHE	#	0	1	1	1	1	1
Strengthen post-emergency health system recovery	During the post-emergency period, the community suffers because of the damage to health infrastructures. Therefore, timely and comprehensive recovery should be practiced.	Conduct post-disaster need assessment for major public health emergencies/disasters	%	0	20%	20%	20%	20%	20%
Ensure provision of essential health service during emergency	Emergencies may shift the attention of the health system toward the response activity though essential services should not be interrupted.	Develop health service continuity plan	#	0	0	1	1	1	1
		Adapt / revise DHIS2 platform for PHEM	No	1		1		1	
		Capacity building for DHIS2 platform for PHEM officers	No	2638	4116	-	-	4116	-
		Capacity building on data management, information generation, and sharing	No		-	2500	-	-	-
Establish a real-time and digital	It significantly improves the real-time surveillance information collection, generation, and communication for the decision-making process so as to reduce	Capacity building on advanced data management, information generation, and sharing using other sectors databases for prediction and forecasting using modeling	No		-	-	2500	-	-
surveillance system	PHE-related mortality and morbidities. Besides, it can improve the data quality using the data quality monitoring	Create an interoperable platform with another E-based reporting system available in the health sector and other sectors	%	0	50%	75%	100%	100%	100%
	features embedded in the system.	Periodic revision and validation of the PHEM reporting tools and data management tools	No	-	1	-	1	-	1
		% of regions / woreda's conducting PHEM data quality assurance bi-annually	%	20%		25%	50%	60%	70%
		Periodic information generation and sharing using different platforms	No	5	1	1	1	1	1

Major Activities	Justification and Scope	Specific Activities	Un	Base			Year		
			it	line	20/21	21/22	22/23	23/24	24/25
		Develop the implementation manual of CBS	#		1				
		Provide TOT on the manual of CBS	#		100				
	Establishing / strengthening EBS and CBS system can improve the early detection	Start piloting of the system on selected kebeles CBS	%		5				
	and reporting of Public health	Conduct regular supportive supervision of CBS	%		100				
	emergency by reducing the time delay	Provide refreshment training CBS	#			100			
	which requires cases to reach to health	Conduct regular review meeting	#			2			
	facilities. Besides, it improves the	Expand to other kebeles of the country	#			10	20	35	50
	community engagement on PHEM	Integrating the CBS with e-CHIS2 platform	%	0%	-	100%	100%	100%	100%
	activities and representativeness of surveillance data received at the	Integrating mobile-based reporting system with e-CHIS2 platform for event capturing	%	0%	-	100%	100%	100%	100%
	national level.	Expansion of national and regional level hotline (rumor capturing and management system)	No	50%	75%	80%	90%	100%	100%
		Develop the implementation manual EBS	#		1				
		Provide TOT on the manual of EBS	#		100				
Establish/strengthen CBS and EBS system	Having a robust EBS system in place is	Start piloting of the system on selected kebeles	%		5				
	important because serious public health	Conduct regular supportive supervision	%		100				
	risks can often bypass health care	Provide refreshment training	#			100			
	providers and structured ways of	Conduct regular review meeting	#			2			
	reporting diseases to health officials. In	Expand to other kebeles of the country	#			10	20	35	50
	addition, when a disease is unknown, it may go undetected by the existing								
	health care infrastructure.	Periodic revision of CBS/EBS system	No	1	-		1	-	1
		Piloting PHEM module integration with an e- CHIS2 platform at the community level	No	1		1	-	-	-
	"EBS is the way to reach really remote communities and receive information about potential outbreaks much faster,"	Capacity building for HEW to facilitate implementation of CBS at kebele levels (integrating with IRT module of HEWs)	No						
		Translation and distribution of CBS guideline and reporting formats to five different local languages	%	100%	-	-	100%	-	-
		Design, print, and distribute community case definitions of priority PH problems,	%	100%	100%	100%	100%	100%	100%

Major Activities	Justification and Scope	Specific Activities	Un	Base			Year		
			it	line	20/21	21/22	22/23	23/24	24/25
		educational materials using broachers and posters							
		Assign a responsible person to coordinate CBS/EBS at the regional and national level	No	1	1	-	-	-	-
		Standardize the database for EBS and CBS at the regional and national level	No	0	-	1			
		Capacity building for responsible bodies on information generation and sharing	No	0					
		Capacity building on event identification, reporting, investigation, and management for reported events through EBS and CBS							
		Capacity building for CBS / EBS data management, information generation, and sharing at the national and regional level							
		Periodic information generation and sharing Periodic evaluations of the established EBS/CBS system							
	Since the communicable disease trend changes rapidly, EPHI developed a	Periodic system evaluations for available laboratory-based surveillance systems	No	1	-	1	-	1	-
	communicable disease surveillance system according to our country's health	Expansion of laboratory surveillance system to ensure representativeness	%	-	100%	100%	100%	100%	100%
	system. Among the surveillance, the laboratory-based surveillance system	Establish laboratory-based surveillance for new diseases	%	-	100%	100%	100%	100%	100%
Strengthen laboratory-based	has been particularly important for epidemiological analysis of various	Equip regional and national laboratories with required laboratory infrastructures	%	80%	100%	100%	100%	100%	100%
surveillance system	communicable diseases. Some communicable diseases, and can be	Periodic document revision (guidelines and SOPs)	No	5	5		5		5
	monitored accurately only through the laboratory-based surveillance system because of the no specificity of the clinical syndrome. And clinical surveillance data are confirmed with laboratory findings can have substantial impacts on reporting rate and can	Establish a system to integrate case-based laboratory findings / data's with epidemiological data's	%	80%	100%	100%	100%	100%	100%

Major Activities	Justification and Scope	Specific Activities	Un	Base			Year		
			it	line	20/21	21/22	22/23	23/24	24/25
	increase the reliability of surveillance data.								
		Strengthen data/information sharing between different sectors and organizations	%		50	60	70	80	95
		Develop outbreak forecasting models	#		2	3	4	5	6
		Strengthen CEBS implementation							
		Conduct regular weekly/monthly/quarterly data analysis and trend monitoring	%		100	100	100	100	100
	Map and capture any risks/event occurrence/mobility etc for PHEs occurrence	%		75	80	85	90	95	
		Develop PHEs risk communication SOP	#		1				
	Early warning is a major element of public health risk reduction. It prevents loss of life and reduces the economic	Establish a standard / uniform system for early communication and risk communication to sectors within and outside of the health sectors	#	0	-	1	-	-	-
Strengthen early warning and risk communication	and material impact of community health. To be effective, early warning systems need to actively involve the communities at risk, facilitate public	Prepare SOPs or manuals / procedures for early warning and risk communication during normal and emergency times (Indicating timing and basic information for sharing)	#	0	1	-	-	-	-
	education and awareness of risks, effectively disseminate messages and warnings and ensure there is a constant	Establish a web-based platform for early warning and risk communication for the public / community	#	-	-	1	-	-	-
	state of preparedness.	Establish a platform for work relation for collaboration with all relevant stakeholders during normal and emergency times – with required MOU or directives / policies	#	-	1	-	-	-	-
	Establish automated early warning and risk communication platform integrated with routine PHEM / other sectors reporting platform	#	-	-	-	1	-	-	
		Capacity building for early warning, risk communication, and information management	#	-	120	120	120	120	120

Major Activities	Justification and Scope	Specific Activities	Un	Base			Year		
			it	line	20/21	21/22	22/23	23/24	24/25
		Capacity building for content development and communication	#	-	120	120	120	120	120
		Establish a working relationship with all available stakeholders for mobilization, engagement during normal and emergency times – with required MOU or directives / policies to guide mobilization, engagement, and compensation-related issues	%	-	50%	-	100%	-	-
		Establish a system to monitor and manage health and health-related rumors in the community during normal and emergency times as early as possible	1	-	-	1	-	-	-
		Capacity building for RRTs at required health system levels for emergency response based on the prepared EPRP	#	0	55	45	35	50	15
		Equip the RRTs at office and field level with required information communication materials in collaboration with telecommunication – satellite mobile	%	0	100%	100%	100%	100%	100%
Provide timely response to		Equip regional and national level EOC by equipping them with required human resources and communication infrastructure	%	-	50	60	70	100	100
public health emergencies		Provide mentorship and capacity building activities for lower level PHEOCs at the regional level	%	0	100%	100%	100%	100%	100%
		Establish cluster PHEOC at selected zonal and woreda level (based on their vulnerability for PHEs) to coordinate PHEs	%	0	100%	100%	100%	100%	100%
		Equip cluster PHEOC centers established at selected zonal and woreda levels	#	24	5	10	15	20	24
		Provide required capacity building to coordinate PHEs suing IMS	%	-	100%	100%	100%	100%	100%

Major Activities	Justification and Scope	Specific Activities	Un	Base			Year		
			it	line	20/21	21/22	22/23	23/24	24/25
		Conduct Simulation exercises and tabletop exercises at all level PHEOC based on priority PHEs identified by EPRP	#	-	2	3	3	3	3
		Establish a system (collaboration) for mobilizing and deploying responders at field level – Military, air force, or transport minister	1	0	-	1	-	-	-
		Provide a capacity building on multi-sectoral and multi-disciplinary PHE response	%	-	100%	100%	100%	100%	100%
Designate and build minimum IHR core capacity at PoE	The PoE needs a minimum requirement	Undertake comprehensive baseline capacity assessment at PoEs for designation and gaps filling	#	4		23			
60.0 сараза, 40.0 02	to respond to PHE as outlined in IHR- 2005. It applies to all designated PoEs	Avail necessary human resources for each of PoEs	#	0		15	12		
		Establish and equip office/station onsite at each PoE	#	1		15	11		
		Map, define and regularly update referral linkage for off-site laboratory testing	#			15	12		
		Put in place the needed capacity/arrangement for onsite specimen collection, packaging, and transportation	#	2		13	12		
		Establish onsite isolation facilities at PoEs	#	1	0	4	6	10	6
		Implement feasible referral linkage for suspect transfer to the off-site facilities	#			10	10	7	
		Develop and implement working (1 directive, 1 guideline, and 6 SOPs) documents for public health measures at PoEs and update as needed.	#	0	7	1			
		Develop and implement vaccination card fake tracking system	#		0	1			
		Implement real-time data collection and establish an electronic database for PoEs	#			10	10	7	
		Undertake comprehensive and practical capacity building for the HWs at each of the PoEs	#			10	10	7	

Major Activities	Justification and Scope	Specific Activities	Un	Base			Year		
		·	it	line	20/21	21/22	22/23	23/24	24/25
		Establish an onsite quarantine center at PoEs and/or prepare a feasible referral system to the off-site facilities	#	0		4	6	10	7
		Establish PoE's coordination branch offices at an average site	#	0		2		2	
		Avail at least two motorbikes/PoEs	#			10	10	7	
Strengthen programs for vector control and surveillance system at the point of entry	The PoE needs to implement the vector control system and capacity to hinder the importation of vector-borne	Develop a package of necessary working documents (SOPs, Certificate, and checklists) for vector control system at PoEs	#	0		1			
	diseases into the country and abroad. It is one IHR recommended	Undertake capacity building for at least one 1staff/PoE on vector control	#	1		10	10	6	
	capacity/requirement	Design and adopt the system/method recommended by WHO/IATA for vector control at PoEs	#	0		1	1		
		Establish the regulatory framework for the vector control on conveyances and implement	#	0		1	1		
		Design system and implement linkage of the PoEs to the national surveillance system as a peripheral reporting unit	#	0			1		
Establish functional cross border collaboration with neighboring countries	A platform for Information exchange, joint planning, and execution with neighboring counties is needed for	Prepare the consultative meeting with the neighboring countries and define areas of collaboration	#	0		1			
	effective response at the border.	Develop and sign MoU with Kenya, S/Sudan, Sudan, Djibouti, and Eritrea per the defined areas of collaboration	#	0		3	2		
		Conduct annual cross border collaboration meeting with the neighboring countries (once per year)	#	0		1	1	1	1
		Develop a joint plan, implement and evaluate	#	0	1	1	1	2	
Develop and implement Public	PHERCP is necessary for effective response to the cross-border PHE or	Develop disease-specific or generic PHERCP for each PoEs jointly with stakeholders	#	2		8	9	8	
health emergency contingency	PHEIC.It is one of the recommended capacities by IHR too.	Conduct familiarization workshop with stakeholders of PoEs	#	0	2	8	9	8	

Major Activities	Justification and Scope	Specific Activities	Un	Base			Year		
			it	line	20/21	21/22	22/23	23/24	24/25
plan at the designated points of entry.		A conduct simulation exercise for the developed PHERCP to test the plan	#	0		1	1	1	2
		Revise and update PHERCP for all PoEs	#	0		2	10	19	27
		Activate and implement PHERCP during the occurrence of cross border PHEs	%	0		7	37	70	100
		Implement the routine regulatory measures on human remain or ashes at PoEs	#	1			11	21	27
Implement the routine public	EPHI has been given the mandate to	Implement the disinfection of conveyances for outgoing conveyances	#	1			4		
health measures on human and conveyances at PoEs	undertake regulatory measures related to communicable disease control at the	Implement the regulatory framework for disinfection of going conveyances	#	1			4		
	borders.	Implement routine public health measures on incoming and outgoing passengers at PoEs	#	1		2	10	19	27
		Implement Travel health advice and notice (HAN) for the international traveler	#	0		1			
Establish/strengthen traveler health service	To prevent travel-related health risks to passengers. Besides, one of the mandates given to EPHI with legislation	Conduct need assessment for the establishment of additional vaccination centers	#	0		1			
		Establish and equip the needed vaccination centers	%			50	50		
		Adapt medical waiver card for the international traveler	#	0		1			
		Implement the electronic database at vaccination centers	#	0		1			
		Develop and implement a tracking system for fake proof of vaccination	#	0	0	1			
Support laboratories to implement relevant national and/or international laboratory		Mentor and technically support health laboratories for full scope accreditation to pertinent ISO standards	#		2	3	4	5	6
quality standards		Mentor and technically support health laboratories for limited scope accreditation to pertinent ISO standards	#		25	30	35	40	50

Major Activities	Justification and Scope	Specific Activities	Un	Base			Year		
			it	line	20/21	21/22	22/23	23/24	24/25
		Mentor and technically support laboratories to maintain their accreditation status	%		100	100	100	100	100
		Mentor and technically support laboratories to expand their scope of accreditation at least by one test	%		30	35	40	45	50
Provide support to implement WHO's Stepwise Laboratory		Support laboratories to implement SLMTA and achieve 4- & 5-star levels in SLIPTA	#		5	5	5	10	15
Quality Improvement Process Towards Accreditation (SLIPTA)		Support laboratories to implement SLMTA and achieve 3-star levels in SLIPTA	#		20	30	35	40	45
program and other Quality Improvement initiatives		Support laboratories to implement SLMTA and achieve 2- star levels in SLIPTA	#		30	35	40	50	60
		Support laboratories to implement SLMTA and achieve 1- star levels in SLIPTA	#		30	40	50	55	60
Provide support for the implementation of basic LQMS across the laboratory system		Provide support for laboratories to implement basic LQMS	%		75	80	85	90	95
Measure customer satisfaction level on laboratory services		Level of customers satisfaction in laboratory services	%			80		85	
Build human resources capacity on Laboratory Quality Management System		Provide basic and refreshment training for laboratory directors, quality managers, and laboratory personnel in different QI initiatives.	#		260	250	250	250	200
Develop laboratory policy, implementation guidelines, and		Develop health laboratory policy as per the national health care policy.	#			1			
manuals		Develop and disseminate laboratory mentorship, QA implementation guidelines	#			1		1	
Establish a system for laboratory		Laboratory equipment technology assessment	#		1	1	1	1	
equipment acquisition, inspection, installation,		Develop technical specification	%	100	100	100	100	100	1
commissioning, decommissioning, and disposal		Manage installation and commissioning of laboratory equipment	%	100	100	100	100	100	
Strengthen system for the provision of validation and		Plan and organize national laboratory equipment replacement	%	100	100	100	100	100	

Major Activities	Justification and Scope	Specific Activities	Un	Base			Year		
			it	line	20/21	21/22	22/23	23/24	24/25
calibration of biological safety cabinet, negative pressure, and other laboratory equipment Strengthen system for preventive and curative		Annual certification of biological safety cabinet Annual verification of cleanroom System Ancillary laboratory equipment calibration	%	100	100	100	100	100	
maintenance of laboratory equipment		Curative maintenance of lab equipment Preventive maintenance of lab equipment Maintenance contract management	%	100	100	100	100	100	
Strengthen laboratory equipment data management		Laboratory equipment inventory data management	%		100				6500
system		Spare part data management	%	100	100	100	100	100	437
		Tools (calibration and maintenance) data management	%	100	100	100	100	100	
Establish national laboratory equipment innovation/refurbishment center		Construct laboratory equipment innovation center	#				1		
		Fulfill necessary materials for constructed innovation / refurbishment center	%		20%	60%	80%	100%	100
		Refurbishment of laboratory equipment	#						2
Establish laboratory equipment		Construct laboratory equipment calibration	#				1		1
calibration center		CentreFulfil necessary materials for constructed calibration	%					100	2
Develop Laboratory equipment management guidelines and		Number guideline developed for laboratory equipment management	#		1		1		1
manuals		Public health laboratory equipment guideline	#			1			1
		Laboratory equipment calibration guideline	#				1		1
		Biological safety cabinet certification guideline	#		1				
		Establish equipment disposal system guideline	#			1			1
		Standardization and harmonization of laboratory equipment	#		1				1
		Provide technical support for health laboratories on biosafety and biosecurity	%	5	15	25	35	45	1

Major Activities	Justification and Scope	Specific Activities	Un	Base			Year		
		'	it	line	20/21	21/22	22/23	23/24	24/25
Strengthen the implementation of institutional biosafety and		Conduct supportive supervision on biosafety and biosecurity at Health Facilities	#	45	50	55	60	65	100
biosecurity programs		Strength Occupational Safety and Health at EPHI	%	50%	75%	100%			42
		Conduct workshop on biosafety and biosecurity	#	1	2	2	2	2	
		Conduct supervision on biosafety and biosecurity program	#	1	2	2	2	2	30
		Provide technical support for health laboratories to develop a safety manual	#	13	25	35	50	65	1
Strengthen laboratory waste		Develop waste management manual	#		1				
management system		Install environmentally friendly incinerator at EPHI campus	#					1	90
		Standardize EPHI liquid waste treatment system	%			75%	100%		12
		Provide technical support for health laboratories on waste management system strengthening	%	-	50	60	70	100	
Develop and implement chemical hygiene plan for health laboratories		Provide technical support health facilities for the development of laboratory chemical hygiene plan	#	13	100	150	200	250	1
		Provide technical support for laboratories for implementation of a chemical hygiene plan	#	13	25	35	50	65	95
		Provide training on chemical and hazardous material handling, disposal	#		100	150	200	250	95
Establish regulatory and legal frameworks on biosafety and		Conduct public consultation workshop on the draft Biosafety and biosecurity proclamation	#	2					1
biosecurity requirements		Review and submit the draft Biosafety and biosecurity proclamation for council of ministries for approval	#	1					1
		Establish regulatory body for enforcement of Biosafety and biosecurity proclamation	#		1				4

Major Activities	Justification and Scope	Specific Activities	Un	Base			Year		
			it	line	20/21	21/22	22/23	23/24	24/25
		Develop Biosafety and biosecurity directives and procedures for the implementation of Biosafety and biosecurity proclamation	#		2				
		Provide services for certification of Labs for using and housing Ethiopia's selected hazardous pathogens and toxins (ESHPT)	#			5	10	24	2
Implement regulatory and legal frameworks of biosafety and		Conduct workshop on the Biosafety and biosecurity proclamation implementation	#	1	2	1	1	1	2
biosecurity requirements at facilities		Provide Technical for laboratories and research centers for implementation of Biosafety and biosecurity proclamation	#						1
		Provide training for safety officers on the implementation of Biosafety and biosecurity proclamation	#		20	40	75	100	
		Support laboratories and research centers to get a license for using and housing Ethiopia's selected hazardous pathogens and toxins (ESHPT)	#		5	10	24	40	
Strengthen risks management system across the laboratory system		Provide Technical for health laboratories for implementation of the risk management system	#	5	15	25	35	50	
		Provide training on the risk management system for	#	50	100	150	200	250	
Establish and implement national proficiency testing		Follow and monitor the progress of PT production center construction	#			1	1	1	
production in accordance with ISO 17043 standards		Provide TOT training on preparation of Panels as per ISO 17043 standards and ISO 17043 Standard implementation	#		10	15	25	30	
		Develop PT production manual, per ISO 17043 standards	#		1			1	
		Develop PT production protocols per ISO 17043 standards	#		15	10	5	4	
		Prepare Panels as per ISO 17043 standards	#			4	6	6	

Major Activities	Justification and Scope	Specific Activities	Un	Base			Year		
	· ·		it	line	20/21	21/22	22/23	23/24	24/25
Strengthen national capacity for the production and		Production of different NEQAS Proficiency testing samples	#	2	3	3	2	2	
management of proficiency testing panels		Facilitate test specific TOT training on Panels preparation, stability testing, packaging at the national level	#		2	3	3	5	
		Enrolling laboratories in National EQA schemes	#	295	300	391	450	518	
		Develop national EQA implementation guideline	#		1			1	
Enhance EQA utilization and performance evaluation		Prepare training material for conducting PT utilization and performance evaluation training for participant laboratories.	#		1	2	2	1	
		Provide EQA/PT testing, utilization, and performance evaluation training for participant laboratories.	#	105	120	160	180	200	
		Conduct onsite evaluation and supportive supervision for selected participant laboratories	#	500	1000	1300	1500	2000	
Establish and implement national electronic proficiency		Follow up the development of national ePT (EQA Software) program establishment	#		1	1	1	1	
testing (ePT) data management program in accordance with ISO		Develop ePT user's manual, per ISO 13528 standards	#			1		1	
13528 standards		Develop ePT utilization training material for users	#			1		1	
Establish Biobank centers		Follow and monitor the progress of biobank center construction	#			1	1	1	
		Develop a guideline for collecting, storing, and utilization of the stored biobank samples	#			1		1	
		Develop a protocol for selecting, collect and storage of necessary samples	#			1			
Support the implementation and coordination of Regional EQA systems and schemes		Provide support for strengthening the utilization and implementation of regional EQA schemes	#	12	12	12	12	12	

Major Activities	Justification and Scope	Specific Activities	Un	Base			Year		
	·		it	line	20/21	21/22	22/23	23/24	24/25
Strengthen the implementation of random blinded rechecking retesting and onsite evaluation EQA schemes		Provide support for the strengthening of random blind rechecking, retesting, and onsite evaluation EQA schemes for regions	#	3	3	3	3	3	
Establish Quality Control and Reference material production		Develop protocols for QC and reference material production	#		1	3	5	8	
center and enhance utilization		Produce quality control materials	#		1	3	5	8	
		Produce Reference materials	#			1	5	8	
Facilitate and Coordinate all International EQA programs		Facilitate all the procurement and importation of IEQAS panels from the international PT providers	#	228	228	228	228	228	
		Coordinate the enrollment, distribution, result submission, and proper utilization of IEQAS panels	#	3	3	3	3	3	
Scale up the implementation of LIS and data management system		Number of Desktop computers and server procured and hosting LIMS	#						
		Supported labs in network infrastructure and communication	#						
		Provide training for LIS officers providing technical support	#	15	16				
		Lab machines interfaced with LIS	%	50	70	90		100	
		LIS integrated with HIS or EMR or another point of service applications	%	30	50	70	90	100	
		Preventive and curative maintenance for LIS existing facilities	%	100	100	100	100	100	
		Install and configure new LIS sites	#	10	15	20	30	40	
Standardize paper-based LIS data capturing, storage, retrieval,		Provide training for data managers regional LIS	#	27					
analysis, and reporting at all levels of the lab system.		prepare lab requests standardized for tests marked as the flagship	%	25	100				
		Prepare registration books developed or standardized for tests marked as the flagship	%		50	100			

Major Activities	Justification and Scope	Specific Activities	Un	Base			Year		
			it	line	20/21	21/22	22/23	23/24	24/25
Implement technologies for real- time communication		synchronization lab data using real-time communication information/data	#						
information/data.		Install databases and configure synchronization for new testing sites	%	100	100	100	100	100	
		Remote service and support software developed	#		1				
		LIS systems developed/ customized	#		1				
		EQA data management systems developed/ customized	#		1				
		lab equipment data management system developed	#						
		Specimen tracking and result delivery systems developed	#		1				
Number of the protocol		Point of service application integrated with LIS	#		1				
developed to ensure		interoperability frameworks developed	#	1					
interoperability between electronics systems used across HMIS		Labs participating in the collaborating framework	#			2			
Develop and implement device-		POC machines using the connectivity solutions	#	10	40	70	100	130	
agnostic/independent connectivity solutions for point-		Lab machines using the connectivity solutions for quantification and mentorship	#	2	5	8			
of-care diagnostic machines.		Maintain Connectivity for existing machines	%	100	100	100	100	100	
Strengthen ICT infrastructure		Establish a state-of-the-art data archiving center for research data (ongoing)	#	25	25	25	25	25	25
with networking to explores new ways to innovate across the		Transfer the data institutional data repository center	#	25	25	25	25	25	25
state		Establish regional data warehouse	#	-	2	2	2	2	2
		Establish cybersecurity for networks	%	-	100	100	100	100	100
Automate EPHI's operational		Fully automate PHEM data communication	%	-	50	100	100	100	100
activities with the latest technology		Develop laboratory data management system (Automated)	%	-	50	100	100	100	100

Major Activities	Justification and Scope	Specific Activities	Un	Base			Year		
			it	line	20/21	21/22	22/23	23/24	24/25
		Enhance automated operational systems (GS, Finance, HR, Procurement, reporting)	%	-	25	50	75	100	100
		Develop standard data collection tools for research (ODK system)	%	-	100	100	100	100	100
		Establish media production studio	#	-	-	-	1	-	-
		Furnished the media production studio	#	-	-	-	1	-	-
		Develop and broadcast different learning and awareness creation documentary programs through different channels	#	0	0	1	2	2	3
Strengthen institutional public		Provide updated information for different customers	%	100	100	100	100	100	100
Relation		Upload different information on the institute website and social media	%	100	100	100	100	100	100
		Prepare monthly newsletters and magazines' (by type)	#	1	1	1	2	2	3
		Update the institute citizen chart	%	100	100	100	100	100	100
		Prepare digital Data collection (Survey and surveillance) tools and organized the receiving data (archive system)	%	100	100	100	100	100	100
	To enable EPHI to serve as the	BSL3 Building Design	#	0	1	-	-	-	-
Construction of state-of-the-	center of excellence for disease	Construction of BSL3 Laboratory	%	0	0	29	49	71	100
art facilities	detection and response in East Africa	Construction of BSL2 15 Laboratories	%	0	20	80	100	-	-
		Construction of PT Panel production	%	-	-	20	80	100	-
		Construction of Bio-Bank	%	-	-	20	80	100	-
		Construction of Central Warehouse	%	-	-	20	80	100	-
Improve resource mobilization and utilization	To enable EPHI executes its mandate through effective resource mobilization and efficient utilization	Identify gaps and map financial resources and develop resource mobilization strategy	#	-		1			
modifization and utilization		Mobilize Resources as per the planned need	%	-	70	75	80	85	90

Major Activities	Justification and Scope	Specific Activities	Un	Base			Year		
	·	'	it	line	20/21	21/22	22/23	23/24	24/25
		Track proper and efficient financial utilization through periodic financial management, tracking, and auditing	Ro und	-	12	12	12	12	12
		Develop general equipment and supplies directory and establish an efficient procurement system	#	-	1	-	-	-	-
		Prepare annual Procurement plan showing delivery schedules in line with planned activities	#	-	1	1	1	1	1
		Avail goods and supplies as per the need and lead time	%	-	77	80	85	90	95
		Budget utilization rate 9Utilize from mobilized (efficiently)	%	75	75	80	85	90	95
		Prepare an annual operational plan	#	1	1	1	1	1	1
		Prepare joint plan	#	1	1	1	1	1	1
Davidan institutional	To income the institute a sufferness as	Prepare M&E plan for the strategies	#	-	-	1	-	-	-
Develop institutional strategies/plan and conduct	To improve the institute performance and prioritize the implementation	Conduct performance monitoring reporting	#	1	1	1	1	1	1
M&E activities	activities accordingly to our resources	Conduct assessment	#	1	1	1	1	1	1
Wide activities	detivities decordingly to our resources	Conduct midterm evaluation	#	1					1
		Conduct project follow up	#	1	1	1	1	1	1
		Conduct thematic area evaluation	#	-	-	1	1	1	1
	Familiarizing all intermediate/middle-level leaders with concerning public	Create awareness about the public property, procurement, Budget, Human Resource, and Finance policies	#	1	2	2	2	2	2
Develop citizen charter, internal policies/guidelines	policies & regulations to ensure transparency, accountability, and	Create awareness about Property handling directives, procurement processing procedures, details of financial directives, revenue and expenditures recognitions b/n given times(matching principles on-budget performance)	#	1	4	4	4	4	4
		Conducting an integral audit (Financial audits, special audits, compliance audits for riskbased assessments).	#	2	3	3	3	3	3

Major Activities	Justification and Scope	Specific Activities	Un	Base			Year		
			it	line	20/21	21/22	22/23	23/24	24/25
		Conduct performance audit (Engaging the management of the institute)	#	0	1	1	1	1	1
		Provide Audit feedback and follow up (Internal and external audit findings progress amendment duties/report based)	#	2	1	1	1	1	1
Provide long-term training for internal human resource	Capacity building for internal auditors for major fits in concern of future new technologies	Qualifying auditors by international public finance and its verifications / IFRS and CPA/ professionals.	#	0	1		1	1	1
		Assess the current state of HRM practice	#	-	1	-	-	-	-
Develop human resource strategy and emplace		Analyze the data and identify existing gaps.	#		1	-	-	-	-
pertinent organization		Prepare the strategic document	#		1	-	-	-	-
structure		Roll out the HR strategy for the staff	#		1	-	-	-	-
		Complete the approval process of the structure.	#		1	-	-	-	-
		Conduct needs assessment and identifies the capacity gap.	#	-	-	1	-	-	-
		Design a short-term training plan	#	-	-	1	-	-	-
Provide short-term training for internal human resource		Identify a required resource for the training	#	-	-	1	-	-	-
		Provide the training.	#	103	124	148	178	214	256
		Evaluate the impact of the training	%	100	100	100	100	100	100
		Conduct needs assessment and identifies the capacity gap.	%	100	100	100	100	100	100
		Design a long-term training plan	%	100	100	100	100	100	100
Provide long-term training for internal human resource		Identify the potential local and international level academic institutions.	%	100	100	100	100	100	100
		Select the potential candidates for the program and communicate with the institutions.	%	100	100	100	100	100	100

Major Activities	Justification and Scope	Specific Activities		Base	Year				
			it	line	20/21	21/22	22/23	23/24	24/25
		PhD	#	13	7	9	12	15	20
		MSc	#	10	8	10	14	18	23
		BSc	#	-	-	1	1	2	2
Provide Human resource services		Follow up on the progress of the candidate.	%	85	100	100	100	100	100
		Staff attrition rate	%	2.3	2.5	2.5	2.5	2.5	2.5
		Replacement rate	%	90	91	92	93	94	95
		Recruit new contract experts as per demand	%		100	100	100	100	100
		Provide career increment for staff	%		100	100	100	100	100
	Ethiopian Public Health Institute start continuous professional development	Providing short term training for external & internal health workers	#	3425	3939	4530	5210	5990	6500
Strengthen public health workforce capacity		Providing CPD training programs for health professionals with standardized training modalities	#	0	250	285	330	380	437
development		Developing short term training modules	#	12	18	24	30	36	42
		Developing training quality assessment guidelines	#	1					
		Establishing an eLearning training platform for various training	#	6	10	15	20	25	30
	To facilitate the institutional work environment by synchronizing and harmonized the institutional activities in a compressive way	Provide transport service and Car maintenance	%	100	100	100	100	100	100
Candust an austianal samilas		Conduct building maintenance	%	100	100	100	100	100	100
Conduct operational services		Provide cleaning and security services	%	100	100	100	100	100	100
		Strengthen institutional property management system	%	100	100	100	100	100	100
Ensure and empower women's	To empower women in the institutional activities	Ensure women's and youth issues the institutional activities	%	100	100	100	100	100	100
and youth issues the institutional activities		Support and follow disabled staffs to ensure the convenient working environment	%	100	100	100	100	100	100
		Strengthen child Day-cares	%	100	100	100	100	100	100
		Provide support for women's forum	%	100	100	100	100	100	100

Major Activities	Justification and Scope	Specific Activities	Un	Base	Year				
			it	line	20/21	21/22	22/23	23/24	24/25
		Develop & amp; update Good Governance package	#	1	1	1	1	1	1
Strengthen Reform and Good	d Good	Provide support to directorates about good governance transparency, accountability, ethical and public focused working environment	#	19	23	23	23	23	23
Governance		Provide support for employees/staffs to achieve best performance score above 85%	#	700	725	750	800	825	850
		# of developed guidelines, procedures, and manuals	#	1	1	1	1	1	2
Duranida ala anti-tura ining fau	Empower the institute's human capital with the best management	Conduct training on Quality management tools and Techniques	#	25	50	50	50	50	50
Provide short- training for internal human resource	tools, techniques & philosophies	Conduct training on Leadership training	#	0	25	25	25	25	25
internal numan resource		Conduct training on Updated operational #	50	50	50	50	50	50	
Develop citizen charter, internal policies/guidelines to ensure transparency, accountability, and compliance	Assure the customers of the institute get the satisfying service	Develop & update the Good Governance package	#	25	25	25	25	25	25
Establish collaborations and partnership with international, public-private partners, academic institutions, and foundations	Collaboratively work with MOH reform and Good Governance forum.	Meet quarterly and exchange experiences	#	-	1	1	2	2	-

## Annex 4: Glossary

- **Comprehensive** all significant options and impacts are considered.
- **Conceptual framework:** A diagram of a set of relationships among factors that are believed to impact or lead to a target condition. It is the foundation of project design, management, and monitoring.
- Data repository: A data repository is also known as a data library or data archive. This is a general term to refer to a data set isolated to be mined for data reporting and analysis. Thus, the data repository is a large database infrastructure several databases that collect, manage, and store data sets for data analysis, sharing and reporting.
- **Early warning** is the identification of a public health threat by closely and frequently monitoring identified indicators and predicting the risk it poses on the health of the public and the health system.
- Efficient the process should not waste time or money.
- **Evaluation criteria** The impacts (costs and benefits) considered in an analysis.
- Evaluation methodology The process of valuing and comparing options, such as cost-effectiveness,
   Cost-utility analysis, and cost-benefit analysis among alternatives, benefit/cost, lifecycle cost analysis respectively.
- **Evidence generation**: is a gating of information/Knowledge occurring through research studies that are well-designed in anecdotes or opinion, methodological position, and experience.
- Evidence Synthesis: is the contextualization and integration of research findings of individual research studies within the larger body of knowledge on the topic. A synthesis must be reproducible and transparent in its methods, using quantitative and/or qualitative methods. It could take the form of a systematic review, result from a consensus conference or expert panel or synthesize qualitative or quantitative results. Realist synthesis, narrative synthesis, meta-analysis, meta-synthesis, and practice guidelines are all forms of synthesis.
- Evidence Transfer: is explained as the method to transfer knowledge to health facilities health professionals, and health systems globally through publications, journals, education, electronic media, training, and decision support systems. However, it takes the position where the production of derivative products from systematic reviews would not be a passive activity and therefore, the term 'transfer' is revised too coactive.
- **Evidence utilization**: is the process of moving evidence into practice to improve the health and development of the people and communities we serve. It should be noted, though, that research utilization can be employed in any context or process where evidence is needed or used; it is not

- confined to the health sector or limited to only research studies. To attempt to put it simply, research utilization is an action. It is also the connective tissue between evidence and action.
- **Framework:** An open set of tools for project planning, design, management, and performance assessment. Frameworks help to identify project elements (goals, objectives, outputs, outcomes), their causal relationships, and the external factors that may influence the success or failure of the project. A framework matrix provides an easy overview of key project information that allows assessment of project logic as well as performance monitoring and evaluation.
- Hazard: An accidental or naturally occurring event or situation with the potential to cause physical or psychological harm (including loss of life) to members of the community, damage or losses to property, and/or disruption to the environment or to structures (economic, social, political) upon which a community's way of life depends e.g., Presence of outbreaks, flood, storm, chemical release.
- **Inclusive** people affected by the plan have opportunities to be involved.
- **Indicators:** Quantitative or qualitative measures of program performance that are used to demonstrate change and that detail the extent to which program results are being or have been achieved. Indicators can be measured at each level: input, process, output, outcome, and impact.
- **Informative** results are understood by stakeholders (people affected by a decision).
- **Integrated** individual, short-term decisions should support strategic, long-term goals.
- **Logical** each step leads to the next.
- **Options** Possible ways to achieve an objective or solutions to a problem.
- **the percentage** is the amount, number, or rate of something, regarded as part of a total of 100; a part of a whole.
- **Performance indicators** Practical ways to measure progress or changes toward objectives and strategies and initiatives during the implementation period.
- PHEM is the process of anticipating, preventing, preparing for, detecting, responding to, controlling, and recovering from consequences of public health threats in order that health and economic impacts are minimized.
- **Plans** A scheme or set of actions. This may be a strategic (general and broad) or an action (specific and narrow) plan.
- **Policies or strategies** A course of action implemented by jurisdiction or organization.
- **Principles** A basic rule or concept used for decision-making.
- **Programs** A specific set of objectives, responsibilities, and tasks within an organization.
- **proportion** is (lb) a quantity of something that is part of the whole amount or number while

- Results framework: Frameworks that explain how a project's strategic objective (SO) is to be achieved, including those results that are necessary and sufficient, as well as their causal relationships and underlying assumptions. It is usually depicted with the main objective at the top, each of the strategic direction in its own box under the objectives, and the results feeding into each strategic direction from the bottom to the top.
- Risk communication: refers to activities for sharing information and ideas about risks and actions to deal with real and potential dangers that could lead to an indiscriminate demand that is impossible to meet.
- **Scope** The range (area, people, time, activities, etc.) to be included in a process.
- Strategic Direction Specific, potentially quantifiable ways to achieve objectives
- **Strategic Objectives** A general desirable condition to be achieved, usually too general to be quantified in the perspective of outcome and impacts.
- Strategic Planning and Management (SPM) is the fulfillment of the institution's mandate through a specific implementation path, resource allocation, structural arrangements, and communication. Successful planning is the preparation of the workforce mindset in an enabling environment and making relevant decisions in the arrangement and resource allocation is widely thought to be critical to the achievement of institutional mandates and aims.
- Targets or Measurements a specific quantified number that will be measured using specific indicators.
- **Tasks or actions** A specific thing to be accomplished.
- Technical Working Groups (TWG), which is a technical advisory body of some areas that encompasses
  experts, from different stakeholders, communities, and partners to give advice on the specific health
  issue.
- Threat: The intent and capacity to cause loss of life or create adverse consequences to human welfare (including property and the supply of essential services and commodities), the environment, or security. Risk: The probability of harmful consequences or expected loss (of lives, people injured, economic activity disrupted or environment damaged) resulting from interactions between natural or human-induced hazards conditions
- **Transparent** everybody involved understands how the process operates.
- **Vision** A general description of the desired result of the planning process.

- Vulnerability: The susceptibility of a community, service, or infrastructure to damage or harm by a
  realized hazard or threat. Or Vulnerability is the characteristics and circumstances of a community,
  system, or asset that make it susceptible to the damaging effects of a hazard.
- Power BI is a professional analytics of reporting mechanism and gives solution that lets
  we visualize our report data and share insights across our institute, or embeds them in in the institute
  website.

## Annex 5: Participant of the strategic Planning Process

- A. Senior managements that have overseen the SPM-III process
  - 1. Dr. Mesay Hailu Director General
  - 2. Dr. Ebba Abate-Former Director-General
  - 3. Dr. Getachew Tollera Deputy Director-General
  - 4. Mr. Asechalew Abayneh Deputy Director-General
  - 5. Dr. Beyene Moges Former Deputy Director-General
- B. Committee members and Participants

No.	Name	Organization	
1	Dr. Feyessa Regassa	ЕРНІ	Committee member
2	Mr. Arega Zeru	ЕРНІ	Committee member
3	Mr. Muluken Moges	ЕРНІ	Committee member
4	Dr. Asfaw Debela	EPHI	Committee member
5	Dr. Geremew Tasew	EPHI	Committee member
6	Mr. Ashenef Tadele	EPHI	Committee member
7	Mrs. Neima Zeyenu	EPHI	Committee member
8	Mr. Abreham Mulunehe	EPHI	Committee member
9	Mr. Gonfa Ayana	EPHI	Committee member
10	Mr. Daniale Melese	ЕРНІ	Committee member
11	Mr. Zewdu Assefa	EPHI	Committee member
12	Dr. Eyobe Abera	ЕРНІ	Committee member
13	Mr. Birehanu Regassa	ЕРНІ	Committee member
14	Mr. Adisu Kebed	ЕРНІ	Committee member
15	Mr. Alemu Sheferaw	EPHI	Committee member
16	Mr. Bezuwork Haile	EPHI	Committee member
17	Mr. Kirubael Eshetu	EPHI	Committee member

18	Mr. Muhamed Ahmed	ЕРНІ	Committee member
19	Dr. Asefa Deressa	ЕРНІ	Committee member
20	Mr. Zekarias Getu	ЕРНІ	Committee member
21	Mr. Yoseph Negussi	ЕРНІ	Committee member
22	Mrs. Hiwote Abebe	ЕРНІ	Committee member
23	Mr. Biruk Tadess	ЕРНІ	Participant
24	Mrs. Alemeneshe Petros	ЕРНІ	Committee member
25	Mr. Hussein Faris	EPHI	Committee member
26	Dr. Ayana Yeneabat	OPM-Ethiopia	Participant
27	Dr. Girma Temam	OPM-Ethiopia	Participant
28	Dr. Asenake Worku	EPHI	Participant
29	Mrs. Saro abedella	ЕРНІ	Participant
30	Mr. Thewoderos Getachew	EPHI	Participant
31	Mis. Muluwork	EPHI	Participant
32	Dr. Getachew Addis	ЕРНІ	Participant
33	Mrs. Nuria Yesuf	EPHI	Participant
34	Mr. Tadess Nigatu	EPHI	Participant
35	Mr. Yilma Bekele	EPHI	Participant
36	Mr. Gezahegn Tesefa ye	ЕРНІ	Participant
37	Mr. Fufa Daba	EPHI	Participant
38	Dr. Yaregal Fufa	EPHI	Participant
39	Mr. Mesfin Wosen	EPHI	Participant
40	Mr. Yohanis Dugassa	EPHI	Participant
41	Mr. Wube Minaye	МоН	Participant
42	Mr. Ashenafe	OPM	Participant
43	Mr. Thewodros Zewde	Resolve life	Participant
44	Dr. Alemenesh Hailemariam	EPHI	Participant
45	Dr.Aregash Samuel	EPHI	Participant
46	Mr. Fentahun Bikale	ЕРНІ	Participant
47	Mr. Mulatu Wubu	ЕРНІ	Participant
48	Mr. Hailu	ЕРНІ	Participant
49	Mr. Berhanu Hurissa	ЕРНІ	Participant

50	Mr. Abebe Agga	EPHI	Participant
51	Mr. Bekuretsion	EPHI	Participant
52	Mr. Bayehe Ashenafi	EPHI	Participant
53	Mr.Worku Gemechu	EPHI	Participant
54	Mr. Abdulafiz	EPHI	Participant
55	Mr. Emana Alemu	EPHI	Participant
56	Mr.Adamu Tayachew	EPHI	Participant
57	Mr. Ashenafi Ayalew	EPHI	Participant
58	Mrs. Firmaye Bogale	EPHI	Participant
59	Dr. Maseresha Tesema	EPHI	Reviewer
60	Dr. Awoke Meseganew	EPHI	Reviewer
61	Dr. Kasu Ketema	WHO Ethiopia	Reviewer
62	Amare Mulugeta	EPHI	Participant
63	Hizbayush Desta	EPHI	Office Assistance

## To be a Centre of Excellencein Public Health

Protected and treated general community from public health risk and emergencies

synthesis

Communication and use

sustained and resilient laboratory system and services Availed scientific evidencebased information, evaluated technologies, and food and nutrition product packages Improved Health data repository system, governance, metrics, & analytics, and visualized health information

Output and Outcome

Enhanced public health governance system and create enabling environment for best public health interventions

23 Strategic Directions Results

174 Major Activities / Initiatives'

Output, Process ÆInput

Indicator **Impact** Input **Process** Output Outcome - Averted risks, early Decreased status of the population Early Warning, Outbreak detected outbreaks Morbidity and Improved the health recovered & rehabilitated Mortality disease control at POEs community LQMS & Accreditation, LIS, EQA, Enhanced LQMS, quality assured lab test - Availability of Physical Resource Domain of Indicators Human Resource scientific evidences, Research, Evidence Synthesis, health information - Availability of visualized Advanced information, shared data health policy modelling and visualization and improved Capable capacities and - Capacity building, Re- source enabled environments for health care Mobilization, Pro-gram Followservices & PH up & Partner-ship Systems Administrative Record, Integrated supportive **Evaluation and Population Survey** Data source supervision and assessment Data analysis and Data Quality Assessment (DQA), Triangulation of data from different sources and Comparison of

performance against benchmarks (targets, baselines, standards and national commitments)

Administrative reports, Regular Review Meetings, Forums, Scientific Congress, Dissemination Workshops, Midterm and Final Evaluations, and sharing information through different platforms